# Kristina Khokhiashvili Jusine Stepanyar Kristina Khokhiashvili Lusine Stepanyan

Anna Arakelyan



# **ENGLISH**



Երևան, 2024 «Հայաստանի մանուկներ» բարեգործական հիմնադրամ

# CONTENTS

	VOCABULARY	GRAMMAR	LISTENING	GRAMMAR
<b>Unit 1</b> Friendship	pp. 4-5 <b>Quiz:</b> What kind of a friend are you? <b>p. 33 Word List</b>	pp. 6-10 Past experiences, memorable moments with friends Present perfect and Past simple	pp. 11-12 Meeting an old friend	pp. 13-17 Revision: Zero and First conditionals Second conditional
<b>Unit 2</b> World Cuisine	pp. 34-36 Typical dishes from different countries <b>p. 63 Word List</b>	pp. 37-41 Future continuous <b>Reading:</b> A Delicious picnic	pp. 42-43 Traditional Armenian dishes	pp. 44-48 Future Simple vs Future Continuous
<b>Unit 3</b> Around the World	pp. 64-65 Types of Tourism and Travel <b>p. 94 Word List</b>	pp. 66-70 models of certainty and probability	pp. 71-72 Travel preferences Dream Vacations	pp. 73-76 Used to/Would for past experiences
Unit 4 Communication	pp. 95-96 Elements of effective communication <b>p. 123 Word List</b>	pp. 97-101 Verbal and non-verbal communication Past Perfect	pp. 102-103 The evolution of communication	pp. 104-107 Reported speech: statements Communication styles
<b>Unit 5</b> Media and News	pp. 124-126 Current events <b>p. 148 Word List</b>	pp. 127-130 Different means of media Streaming videos. Passive voice (present and past)	pp. 131-132 Cyber Safety: A Digital Adventure	pp. 133-135 The future of the media Passive voice (future)
<b>Unit 6</b> Human Rights	pp. 149-150 Different types of crimes <b>Word List</b>	pp. 151-153 People's regrets about committing crimes Third conditional	pp. 154-155 News about crime	pp. 156-158 Restorative Justice Reported questions

READING	ENGLISH IN USE	WRITING	SPEAKING	VALUES AND CULTURE UNIT REVIEW
pp. 18-21 How to be a good friend Friendship in the 21st century <b>Vocabulary:</b> verb noun collocations	pp. 22-23 Subordinating conjunctions introducing conditional and time clauses (if/when/as soon as/unless (=ifnot) before/after)	pp. 24-27 A short personal email, a letter to a friend addressing his/her concerns	pp. 28-30 Showing interest, expressing similarities/ differences with one's friends	pp. 31-32 The value of and attitude to true friends and real friendship
pp. 49-52 <b>Reading:</b> To eat is a necessity but to eat intelligently is an art Food groups	pp. 53-55 Linking words <b>Reading:</b> An article about the most famous chefs in the world based on the number of Google searches	pp. 56-58 How to write a recipe <b>Reading:</b> Chicken pot pie recipe	p. 59-60 Table Reservation at a Restaurant	pp. 61-62 The value of and attitude to symbolic bread, tradition in cooking, hospitality and communal dining p. 62 The History of Pizza: From Ancient Times to Your Plate
pp. 77-81 Travel planning tips and guides for tourists <b>Reading:</b> Discovering the USA	pp. 82-84 Travel destination Phrasal verbs	pp. 85-87 How to write An Opinion Essay (sequencing ideas, giving opinion, and expressing contrast, purpose and reason) Reading: Opinion essay on traditional and virtual traveling.	pp. 88-90 Benefits of domestic travel. <b>Blog:</b> Armenia: A Perfect Travel Destination Expressions to ask for, give, and accept advice	p. 91 The value of and attitude to rich history, warm hospitality, unique culture, delicious cuisine, and ancient sites p. 93 World Walker
pp. 108-111 Communication codes Body language	pp. 112-114 Interjections and emojis Tag questions	pp. 115-117 How to write a blog <b>Reading:</b> Blog post	pp. 118-119 Cultural awareness and sensitivity in communication <b>Reading:</b> The value of communication in Armenian culture	p. 120 The value of and attitude to listening carefully, understanding body language, respecting cultures, and curiosity pp. 121-122 Tips on how to communicate effectively
pp. 136-138 Media reliability Trustworthy sources	pp. 139-140 The role of media and news in our life Prepositional phrases	pp. 141-143 How to write a post <b>Reading:</b> Tips on how to create engaging and informative posts for an online platform	pp. 144-145 Online bullying	pp. 146-147 The value of and attitude to thinking before sharing news, being kind online, verifying sources, opposing online bullying, and respecting freedom of expression. pp. 144-145 Hate speech
pp. 159-164 Human rights Children's rights Rights of persons with disabilities Outstanding human rights defenders Suffixes, Negative prefixes	pp. 165-167 The US criminal court system Useful expresions for presenting a case and discussing verdict	pp. 168-169 An essay describing a community problem and suggesting a solution for it	pp. 170-171 John Locke's philosophy of human rights	pp. 172 The value of and attitude to speaking up against injustice and inequality; respecting human rights and learning from history pp. 172-173 The Mistery of the Missing Hairloom

#### UNIT 1

## **FRIENDSHIP**



# Vocabulary

I can identify and describe essential qualities of a good friend.




1 ?

#### **SPEAKING**

Discuss the questions in pairs/groups.

- 1. What do you value in your friends?
- 2. Do you agree with the saying "A friend is someone who understands your past, believes in your future, and accepts you just the way you are."

2 Read the quiz and choose the sentences that are most true for you.



#### **Answers**

#### Mostly

#### **Brilliant best friend**

You're kind, honest, and caring, and your friends know you're **sensible**. You're a nice person who enjoys being around lots of people.

#### Mostly

#### Cheerful close friend

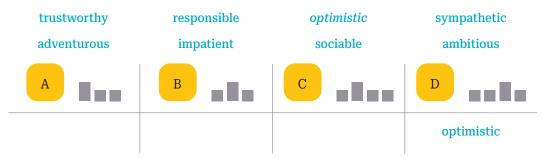
You have an easy-going personality. You enjoy having a good time and are never cruel to anyone or **jealous** of others. Because you are sociable, you're the life of parties.

#### Mostly

#### Perfect friend

You like having a few close friends. You are **trustworthy**, skilled and always stand by your friends. You love spending time with them but you also enjoy your own company.

# PRONUNCIATION Listen and put the adjectives into groups ABCD depending on the stress.



# $oldsymbol{4}$ Match the highlighted words in Activity 2 with their meanings.

1	<u>anxious</u> worried and nervous
2	behaving in a careful way that shows good judgment
3	making you feel angry
1	able to understand people's feelings and problems

- 4 \_\_\_able to understand people's feelings and problems
- 5 \_\_\_someone you can rely on and believe
- 6 \_\_\_angry or sad because somebody has something you don't have

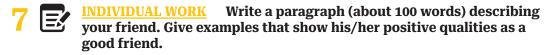
# Fill in the blanks with the correct words from Activity 4.

1	My best friend is always there for me, he is very <u>trustworthy.</u>
2	Emily felt when she saw her friends with the new gadgets.
3	I become before taking exams, but I try to stay calm and focused.
4	Ann's heart makes her a great listener and a source of comfort.
5	It's important to be when discussing sensitive topics with your friends.
6	Adam's behavior was hurtful to his classmates.



Interview a peer and choose 5 adjectives that best describe your friend. Use the questions below.

- 1. How would you describe yourself? What is your best personal quality?
- 2. How do these qualities make your friendships strong and healthy?



My friend Sarah is a really good friend. She's loyal and always stands by my side. She's very kind and caring. If anyone needs help, she's the first to offer a hand. I can trust her with anything. She never talks about my secrets to anyone else. Sarah is someone I can count on...

#### Unit 1.2

## Grammar

I can talk about past experiences with my friends using Present Perfect and Past Simple.





#### **SPEAKING**

#### Discuss the questions in pairs/groups.

- 1. What are some of the places you have visited outside Armenia?
- 2. Which one/ones did you like the best? Why?
- Listen to the conversation between two friends and choose the correct option.
- 1. The purpose of Aram's trip to the US was business/sightseeing.
- 2. This is/is not Aram's first trip to the US.
- 3. When Aram is in the US, he always goes shopping/visits his friend.



3 (4) 1.1

Listen to the conversation again and match Hike's questions (1-5) with Aram's answers (a-e).

1

е

**Hike:** Hello Aram, how're you doing?

a

**Aram:** Yes, I **was** on a business trip. I have some business interests in this country.

2

**Hike:** I'm good. Thanks. How was your trip to the US? I guess you were on a business trip.

b

**Aram:** Yes, I've been to the US a few times. Actually, this was my second trip this year.

3

**Hike:** I see. **Have** you **been** to the US before?

С

Aram: Yeah. I visited him. I always visit him when I am there. You know how much our friendship means to me.

**Aram:** Sure. I **met** quite a few

4

**Hike: Did** you **meet** any interesting people during your US trip?

α

interesting people during this trip. It **was** a great experience. **Aram:** Fine. I **have** *just* 

5

**Hike:** Your close friend lives in the US, right? **Did** you **visit** him?

е

returned from the US. How are you?

#### **Grammar Reference**

#### PRESENT PERFECT

I have just returned from the US. Have you been to the US before? I've been to the US a few times.

#### **PAST SIMPLE**

How was your trip to the US? I guess you were on a business trip.

Did you meet any interesting people during

your trip?

I met quite a few interesting people and

visited my close friend.

Visible results, unstated time in the past.

Stated time in the past. (WHEN exactly?)

**Present Perfect** is used to talk about past events that have *a link with the present* and **Past Simple** is used to talk about events that are *completed in the past*.

- (+) I have seen her.
- (?) Has she met him?
- (-) We have not (=haven't) practiced.
- (+) I worked/saw.
- (?) Did she work/see?
- (-) We did not (=didn't) work/see.

#### Time adverbs and expressions used with Present Perfect

just, ever, never, always, already, yet, for, since, so far, how long, lately, recently, today, this week/month/year, once, several times. etc.

#### Time adverbs and expressions used with Past Simple

yesterday, last week/month/year/Monday, etc., ago, how long ago, just now, then, when, in 2020, etc.

- \* If the verb ends in /t/ or /d/, the past simple ending is pronounced /id/ (wanted, ended).
- \* If the verb ends in a voiceless sound (/p/, /f/, /s/, /ʃ/, /tf/) or /k/) the past simple ending is pronounced /t/ (stop**ped** and wa**shed**).
- \* If the verb ends in another voiced sound (l, n, m, r, b, v, g, v, w, y, z), the past simple ending is pronounced /d/ (played, believed)

Retrieved from: https://www.english-efl.com/

# Use the Past Simple and Present Perfect of the verbs to complete the pairs of sentences.

1.	live	a) Ann <u>lived</u> in England when she was a child.			
		b) I am living in Yerevan now. I <u>have lived</u> in many countries.			
2.	cut	a) Ow! My friend his finger!			
		b) He his hair last week.			
3.	read	a) I three books last week.			
		b) Ben this article many times.			
4.	break	a) Bill his leg, so he can't go skiing.			
		b) The boys the window yesterday morning.			

# **SPEAKING** Work in pairs/groups.

Discuss with your partner some interesting experiences you have had with your friends and when exactly you had them.

Example: I want to share some fun times I've had with my friends this year. During the summer, we went camping in July. We've also taken a few road trips this year. Can't wait to hear what's been up with you too!





**INDIVIDUAL WORK** Write a paragraph (about 100 words) about your experiences and memories with a close friend using the present perfect and past simple tenses.



**SPEAKING** Discuss the questions in pairs/groups.

- 1. Have you and your friend already made plans for the weekend?
- 2. How long ago did you and your friend start this tradition of weekend plans?

#### **Grammar Reference**

**How long** is used to ask questions about **How long** have you known Sue? periods of time.

**Since** is used to express a starting point.

**For** is used to express a period of time.

**Already** is used in statements. (+)

**Yet** is used in questions and negations.(?-)

Just + Present Perfect

**Just now** + Past Simple

I've known Sue since 2019.

I've known Sue for three years.

I've *already* posted the letters.

Have you met the new teacher yet? I haven't met him **yet**.

I've **just** seen my friends.

He left for Washington just now.

8	Fill	in	<u>since</u>	or	for
	1 111	111	<u>since</u>	UI	U

1. <u>for</u> two mon	ths 3. <sub>-</sub>	ages	5.	four hours
2 lunch-tir	ne 4.	I was thre	ee 6.	yesterday

#### Complete the second sentence so that it has a similar meaning to the first one. Use for or since.

1.	Robert and I started a wonderful journey filled with memorable moments two months ago.
	We <u>have been</u> (be) friends <u>for</u> two months.

2.	Lisa had	breaktast	at 8 a.m.	She	(not eat)	anythir	ng 8 a.m.

- 3. Jack met his best friend five years ago. He \_\_\_\_ (know) him \_\_\_\_ five years.
- 4. Bella and Eric started their friendship in 2020. They \_\_\_\_ (be) friends \_\_\_\_ 2020.
- 5. Ella gave me this book two weeks ago. I \_\_\_\_ (have) it \_\_\_\_ two weeks.

# **1** Look at Helen's to-do list. Write sentences with <u>already</u> and <u>yet</u>.

Example: She has <u>already</u> made the beds.

#### **My To-Do List**

- **√** Make the bed
- **√** Clean the room
- Start a blog
- **√** Call a friend



## **11** Fill in the blanks with since, already, just, yet, ever, or never.

1.	Nelly has	just	vacuumed	the	floor.	Her	hands	are	still	dirty
----	-----------	------	----------	-----	--------	-----	-------	-----	-------	-------

- 2. I haven't seen Ben \_\_\_\_\_ last month.
- 3. My friends haven't booked the tickets for the theater \_\_\_\_\_.
- 4. My American friends have \_\_\_\_\_ visited Armenia.
- 5. Jacob is the most supportive person I have \_\_\_\_\_ met.
- 6. We've \_\_\_\_\_ been to that cafe. Can we go somewhere else?

#### **Grammar Reference**

#### have gone to / have been to / have been in

She's **gone to** Armenia. (*She hasn't come back yet. She is still in Armenia.*) He's **been to** the USA once. (*He's visited the USA. He's back now.*)

I've **been in** London for a month. (*I am in London*.)

Retrieved from: https://www.english-efl.com/

# Fill in the blanks with has/have gone to, has/have been to or has/have been in.

1.	My American friend	has been in	Yerevan for two months now.
----	--------------------	-------------	-----------------------------

- 2. Emma's parents \_\_\_\_\_ Italy twice.
- 3. Olivia isn't at home. She \_\_\_\_\_ the supermarket to buy some bread.
- 4. James and Henry \_\_\_\_\_ the stadium to play football. They'll be back by 3 o'clock.
- 5. Ann's sister hospital since Tuesday.
- 6. \_\_\_\_\_ you ever \_\_\_\_ the theater?

13 SPEAKING Discuss the questions in pairs/groups.

Work with your peers, discuss the prompts below and share interesting details of past events related to friendships using both present perfect and past simple tenses.

- 1. Have you ever supported a friend during a challenging time? Tell us about it.
- 2. Have you ever had a funny misunderstanding with a friend? Share the story.
- 3. Talk about a time when you've learned something valuable from a friend.



INDIVIDUAL WORK Write short descriptions of memorable moments with your best friend using present perfect and past simple tenses. Include details like where and when the event happened, what you did, and how you felt.

*Example:* Last weekend, my best friend Sarah and I had a fantastic movie marathon. We've known each other since elementary school, and our love for movies has always brought us closer. This time, we watched a series of classic comedies that we've always enjoyed. The laughter and joy we shared were priceless. It's amazing how our friendship has grown stronger over time.

#### **SELF-ASSESSMENT**

Which box accurately describes your skills?							
Competencies	I can do without mistakes and help my peers.	I make some mistakes but they are not serious.	I may need some help.	I cannot do it.			
Identify and describe the essential qualities of a good friend.							
Talk about past experiences with my friends using present perfect and past simple tenses.							

#### Unit 1.3

# Listening

I can identify key details in the conversation between two old friends and express my opinion on it.



1



**SPEAKING** 

#### Discuss the questions in pairs/groups.

You can make a new friend but you can't make an old one.

The best mirror you can have is an old friend.

One old friend is better than two new one.

- 1. Which sayings mentioned above do you like best? Why?
- 2. How would you complete the sentence: 'An old friend is someone who....'?

# 2 Look at the picture and try to guess who these people are and what they are telling each other.



# Choose the correct explanation for the highlighted words.

1. For a couple of years.

a. around ten b. around two

2. It didn't work out.

a. was successful b. was not successful

3. The dream job wasn't really a dream.

a. perfect b. boring

4. Time flies.

a. goes quickly b. goes slowly

5. You should **come round to** the house.

a. go outside b. visit

Adapted from: https://learnenglish.britishcouncil.org/skills/listening/b1-listening/meeting-old-friend

# 4) 1.2 Listen to the conversation and answer the questions.

- 1. Who was the conversation between?
- 2. How did they feel when they met?
- 3. What news did Robert share with Emma?

# 5 (a) 1.2 Listen to the conversation again. Correct the wrong sentences.

- Emma still lives in Yerevan.
   Wrong: Emma has been back now for almost seven months.
- 2. Emma liked her job in Yerevan very much as it was her dream job.
- 3. Emma is living alone.
- 4. Robert is sure Emma knows his wife.
- 5. Robert has only a daughter named Sophie.
- 6. Robert invites Emma to his house at once.

# Match the beginnings of the sentences (1-5) with their endings (a-e).

- 1. They have not seen each other for  $\underline{c}$
- 2. Emma was in Yerevan for
- 3. Emma has been back for
- 4. Robert has been married for
- 5. Robert's children are

- a) seven years.
- b) three and five years old.
- c) over fifteen years.
- d) a couple of years.
- e) almost seven months.

# 7 SPEAKING Discuss the questions in pairs/groups.

- 1. How do you keep in touch with some of your old friends? Explain.
- 2. How important are your friends to you? Explain.
- B INDIVIDUAL WORK Write a short paragraph about meeting an old friend. Describe what you talked about and how you felt.

Example: Meeting my old friend was amazing. We chatted about our favorite memories and shared with each other the latest news about our lives. It felt like no time had passed since we last saw each other.



#### Unit 1.4

## Grammar

I can use the Zero Conditional to communicate general truths about friendships, the First Conditional to express possible future outcomes within friendships, the Second Conditional to describe hypothetical scenarios and their potential impacts on friendships.



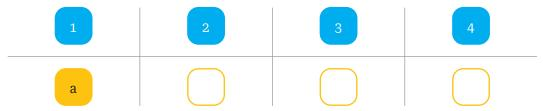


**SPEAKING** 

Complete the question and discuss it in pairs/groups.

What will you do tomorrow if ...?

- Look at the examples. Which tenses are used in each pair? Match each example with the rule a or b.
- 1. If friends share common interests, they enjoy spending time together.
- 2. If John needs help, I'll be there for him no matter what.
- 3. If friends support each other, they overcome challenges more easily.
- 4. If my friend studies hard, she will do well on the upcoming exam.



## **Grammar Reference**

#### CONDITIONALS

Conditionals describe the **result** of a certain condition. The **if-clause** tells you the **condition** (If you study hard) and the **main clause** tells you the **result** (you will pass your exams). The order of the clauses does not change the meaning.

a) We use the zero conditional to talk about things that are generally true, especially for laws and rules. We use: *if/when + present simple + present simple* 

b) We use the first conditional when we talk about future situations we believe are real or possible. We use: if /when + present simple + will + bare infinitive

We put a comma (,) after if-clause when it comes first.

Write the sentences of the conversat order.	ion between two friends in the correct			
Anahit: Hey Aram, what will you do this weekend if the weather is nice?				
Aram: Absolutely, Anahit! I have a few g	Aram: Absolutely, Anahit! I have a few great options you might enjoy.			
Anahit: Thanks! What time do you usua	Anahit: Thanks! What time do you usually start reading on weekends?			
Aram: Well, if the weather is nice, I'm pl	anning to go hiking in the mountains.			
Anahit: Ow! Snacking and reading go w	ell together. Have a great weekend!			
Aram: I usually start reading in the afte	rnoon, around 3 PM.			
Anahit: That sounds adventurous! And	what will you do if it rains?			
Anahit: Hey Aram, what will you do this  Aram: Absolutely, Anahit! I have a few g  Anahit: Thanks! What time do you usua  Aram: Well, if the weather is nice, I'm pl  Anahit: Ow! Snacking and reading go w  Aram: I usually start reading in the afte  Anahit: That sounds adventurous! And water than the sounds adventurous and water than the sounds adventure that the sounds adventure that the sounds adventurous and water the sounds adventure that the s	snack or order some takeout.			
Anahit: And, what will you do if you get	hungry while reading?			
Anahit: And, what will you do if you get  Aram: If it rains, I will stay in and read s	come books.			
Anahit: Reading sounds good! Could I b	orrow one of your books?			
4 Match the beginnings (1-6) with the	ends (a-f) of the sentences.			
<ol> <li>f If I go on vacation,</li> <li>If we listen to each other's stories,</li> <li>If you explain the problem to Ben,</li> <li>If friends smile at each other,</li> <li>We'll finish the project before the deadline</li> <li>If friends communicate honestly,</li> <li>I always ask my closest friend to water in plants.</li> </ol>				
Grammar Reference				
<pre>Unless= Ifnot You will be cold unless you wear a coat.= You will be cold if you do not wear a coat.</pre>				
5 Fill in the blanks with <u>unless</u> or <u>if</u> .				
<ol> <li>Unless you try, you will never win.</li> <li>I have enough time tomorrow, I will come and see you.</li> <li>I won't be able to paint like that I practice painting a lot.</li> <li>I will miss the school bus I don't leave right now.</li> <li>She will fail the exam she doesn't study.</li> <li>I meet him, I'll tell him the whole truth.</li> </ol>				

**SPEAKING** Work in pairs/groups.

Complete	the sentences	and	discuss	them.
----------	---------------	-----	---------	-------

- 1. I get very angry if \_\_\_\_\_.
- 2. If I go shopping \_\_\_\_\_.
- 4. If my best friend leaves the mobile phone at my home \_\_\_\_\_.
- 5. I'll tell you the truth if\_\_\_\_.
- 6. If my friend has enough time, \_\_\_\_.

# 7 E INDIVIDUAL WORK Complete the sentences to describe a typical day spent with a close friend.

If my friend and I meet up, we start the day with smiles and laughter. If we're both free, we \_\_\_\_\_. If it's a sunny day, we \_\_\_\_\_. If it's raining, we \_\_\_\_\_. If we're feeling adventurous, we \_\_\_\_\_. If one of us has a problem, the other \_\_\_\_\_. If it's late, \_\_\_\_\_. With a friend like this, every day is a new adventure.

#### **Grammar Reference**

#### SECOND CONDITIONAL

If I *had* only one friend left, *I'd want* it to be you.

# SPEAKING Discuss the questions in pairs/groups.

- If you could choose any place in the world to visit with your friend, where would it be and why?
- If you had to plan a surprise for your friend, what kind of surprise would it be?



# Match the words (1-5) with their descriptions (a-e).

- 1. <u>c</u> blessed
- 2. to see something through
- 3. to give a helping hand
- 4. to know inside out
- 5. to doubt

- a) not to be certain about something
- b) to know about someone nearly everything
- c) lucky in having a particular thing
- d) to give help to sb for a particular period of time
- e) to help someone

10 (1) 1.3

Listen to the song and say how it makes you feel.

#### **Grammar Reference**

If I **had** a day off tomorrow, I **would spend** this day with my best friend. (IMPROBABLE SITUATION)

If I were you, I would get a part-time job to help your parents. (GIVING ADVICE)

The Second Conditional is used

- to talk about imaginary situations that are contrary to facts in the present and unlikely to happen in the present or future;
- to give advice.

*If-clause*IF+ Past Simple

'd= would

If I/he/she/it were...

Main clause

WOULD/COULD/MIGHT + bare infinitive

Complete the statements with the correct Second Conditional form of the verbs in brackets.

- 1. Would you work in France if you <u>had</u> (have) the chance?
- 2. Robert (buy) a laptop if he had more money.
- 3. If Aram could play the guitar, he \_\_\_\_\_ (join) a band.
- 4. If Mary \_\_\_\_\_ (have) more time, she would read more.
- 5. I \_\_\_\_\_ (not go) to that party if I were you.
- 6. Sam and Ann would wake up early if they \_\_\_\_ (work).

# Rewrite these real situations as imaginary situations. Begin each sentence with <u>if</u>.

- 1. I don't have much money, so I don't buy a bigger house. If I had much money, I would buy a bigger house.
- 2. I don't buy a bigger house, so I don't invite my friends every week.
- 3. I don't invite my friends every week, so we don't chat a lot and feel relaxed.
- 4. We don't chat a lot and feel relaxed, so we don't spend a nice time together.
- 5. We don't spend a nice time at the weekend, so we don't go to work full of energ enthusiasm the next day.
- 6. We don't go to work full of energy and enthusiasm the next day, so our work is:

## **13** Fill in the correct tense of the verbs in brackets.

1.	If my friend <u>knew</u> (know) the answer, she <u>would tell</u> (tell) us.
2.	Unless friends (help) each other, they (struggle) with challenges.
3.	If you (invite) Robert, he ( attend) the party.
4.	If friends (support) one another, they(feel) closer.
5.	If Mary (join) the team, our chances of winning (improve).
6.	If I (be) braver, I (introduce) myself to new people and make more friends.



# Complete the sentences with the correct form of the verbs in brackets and your own ideas.

1	5 SPEAKING Work in pairs /groups.
6.	If I (need) to borrow some money, I
5.	If I $\_$ (decide) to change one thing about my life, I $\_$ .
4.	If I (want) advice on which computer to buy, I
3.	If my friend (not trust) me, I
2.	If I (not have) a phone, I
1.	If I <u>could</u> (can) go anywhere in the world with my friends, I <u>would go to New York</u> .

#### Use the prompts and give advice to your friend who wants to lose weight.

Example: I think you could... / I think it would be best if...

start swimming eat fruit and vegetables walk to school stop eating sweets go to the gym go jogging

16 individual work would do with them if you were friends.

*Example:* If I were friends with Cristiano Ronaldo, life would be a thrilling ride! We could challenge each other on the soccer field, pushing our limits and honing our skills.

#### SELF-ASSESSMENT

Which box accurately describes your skills?				
Competencies	I can do without mistakes and help my peers.	I make some mistakes but they are not serious.	I may need some help.	I cannot do it.
Identify key details in the conversation between two old friends and express my opinion on it.				
Use the Zero Conditional to communicate general truths about friendships.				
Use the First Conditional to express possible future outcomes within friendships.				
Use the Second Conditional to describe hypothetical scenarios and their potential impacts on friendships.				

#### Unit 1.5

# Reading

I can identify the main points in an article concerning friendship and express my opinion on it.





**SPEAKING** 

Work in pairs/groups.

Write three rules which help to be a good friend. Discuss them with your partner/s.

Example: Friends should motivate each other.

**2** Read the text. Compare your ideas with the information in the article.

# 9

# How to be a good friend

**1. Keep your promises.** If you say you'll **hang out** with a friend, don't change your mind. If you say you'll do a friend a favor, be sure to do it.

It's OK to **back out of things** every once in a while. But do not make it a regular thing. Your friend won't trust you anymore if it happens too often.

# K

#### **Being Honest and Loyal**

2. Say you're sorry if you do something wrong. Don't act as if you're perfect. If you've done something wrong, admit it. You should really mean it when you say sorry.

3. Talk about your feelings. If something is upsetting you, don't be afraid to talk about it. Tell your friend how you feel.

4. Don't gossip. If your friend tells you a secret, don't tell anyone else. Also, don't spread stories about your friend.

# E

#### **Helping Your Friends**

5. Be a good listener. Don't do all the talking. Listen carefully to what your friend has to say. Let your friend know you care what he or she thinks.

6. Be there when they need you. If your friend is in hospital, visit. If your friend's dog runs away, help find it. Let your friends see they can count on you. If they're true friends, you'll be able to count on them, too.

7. Give your friend some space. Your friend won't always want to be with you. You should accept that. Let you friend be alone sometimes.

Also, don't worry if your friend have lots of other friends. It doesn't mean they don't care about you.

**8. Learn to forgive.** You should be able to forgive your friends if they do something that hurts you. First, let them know how you feel. If your friends are sorry for what they did, you should forgive them. Everyone makes mistakes.

**9. Stay it touch.** If your friends move away, be sure to **stay in touch**. Write them or call them. They will be very happy to hear from you!

Adapted from: https://newsela.com/view/ck9nooia905fm0iqjpb8h85rp/?levelId=ck7ecwiec0swg14p7dhr2bcv5

# 3 Read the text again. Match the statements (1-9) with the rules (a-i).

- 1. <u>h</u> Let your friend be on his own sometimes.
- 2. Don't change your mind.
- 3. Let your friend see you care about his problems.
- 4. Admit your mistake.

to back out of things

- 5. Tell your friend what is upsetting you.
- 6. Don't forget your friends if they move.
- 7. Don't share your friend's secrets.
- 8. Let your friends know they can count on you.
- 9. You should stop being angry with your friends if they feel they have done a wrong thing.

- a) Be a good listener.
- b) Talk about your feelings.
- c) Don't gossip.
- d) Be there when they need you.
- e) Stay in touch.
- f) Keep your promises.
- g) Learn to forgive.

to stay in touch

- h) Give your friend some space.
- i) Say you're sorry if you do something wrong.

## 4 Match the highlighted words from the article with their definitions.

to spread

	1 1		
to	admit	to count on	to hang out
1.	to spread to pass from person	on to person	
2.	to continue to talk to or	write to someone	
3.	to spend a lot of time wit	th someone	
4.	to agree, often unwilling	ly, that something is	true
5.	to trust		
6.	to decide not to do some	thing that you have s	aid you will do
5	Complete the sentence	es with the highlig	hted words from the article.
J			
1.	I never <u>spread</u> personal info	ormation about my fri	ends.
	I never <u>spread</u> personal info My friends can always	-	
2.	<del></del>	me when they need	me.
2. 3.	My friends can always	me when they need nd, I always spend mu	me.
2. 3. 4.	My friends can always If I say I'll with a frien	me when they need nd, I always spend mud to do.	me. Ich time with him.
2. 3. 4. 5.	My friends can always  If I say I'll with a frien I never I have promise	me when they need and, I always spend mund to do with my friends o	me.  ch time with him.  even if they move away.

Which three rules from the article are the most important for you? Provide reasons and examples.

Work in pairs/groups.

# 7 ENDIVIDUAL WORK Choose the statement from the article which is typical of you and write a paragraph explaining why you think so.

Example: My friends know they can count on me because I always keep my promises and I'm always there to help. I believe in the value of keeping my word and being there when they need support. I care about them and want to make sure they're happy.



#### **SPEAKING**

#### Discuss the questions in pairs/groups.

- 1. Where did you meet most of your friends, online or offline? Why?
- 2. Are there any differences between your online friends and your real friends? Explain.



Read the article and check if any of your ideas were mentioned there.

## Friendship in the 21st Century

The concept of 'friend' has changed since the appearance of social media. And what about friendship? If we look back, we will notice that our parents developed most of their friendships at school, playing with others, or at work, people they worked and communicated with on a daily basis in real life. Now, things have changed, sometimes for the better or worse, since virtual relationships rule.

It is during adolescence that we understand the importance of being included in social circles, which is essential to build our identity and form our values and opinions about others and the world around us. Now more than ever, teens are using social platforms both to find those circles and as a way of feeling part of them.

Firstly, who do you call a friend? A person you have never met in real life but who is **linked** to your online social profile, or someone you have known since kindergarten or school and have never lost touch with? Probably both...am I right?

There is nothing wrong in experiencing different types of relationships. Interestingly, social networks introduced a new form of communication that gave young people several advantages:

- Distance is no longer a problem.
- · You can think before you say something, which doesn't happen in real-life conversations.
- Teens can overcome lack of confidence and self-esteem issues as they are 'protected' behind their computer screens.
- · Parents seem more relaxed with their children staying at

Unfortunately, while in real life we believe in the old saying "Books and friends should be few but good", what we see online is a different reality, where teens usually look for many friendships, where quality is less important than quantity.

We can't deny the influence of social networks in the shaping of new friendships. However, they should not replace reallife ones.



Adapted from: http://paneuyouth.eu/friendship-in-the-21st-century/

## 10 Read the text again and answer the questions.

- 1. How has friendship changed because of social media?
- 2. What are some benefits of using social platforms to find friends?
- 3. How might online conversations help with shyness?
- 4. Why do some online friendships focus more on quantity?
- 5. What does the author seem to think about online friendships?
- 6. What differences can you see between real-life and online friendships?

## 11 Match the highlighted words from the article with their meanings.

to deny linked essential self-esteem lack of adolescence 1. adolescence the period of time in a person's life when they are developing into an adult 2. \_\_\_ connected 3. \_\_\_ to say that something is not true 4. \_\_\_ the fact that there is not enough of 5. \_\_\_ necessary, needed 6. \_\_\_ a feeling of being happy with your own character and abilities Complete the sentences with words of Activity 11. 1. I can't <u>deny</u> that friendship brings happiness. 2. Food is for life. 3. \_\_\_\_ knowledge is darker than night. During \_\_\_\_\_teenagers' bodies are actively growing. 5. The two towns are \_\_\_\_\_ by a railway. Having friends who care about you is essential for building your \_\_\_\_\_ and feeling good about yourself. Discuss the questions in pairs/groups. **SPEAKING** 

#### Work with a partner or in groups to express PRO and CON opinions.

- 1. Do you think your online friendships are different to your real-world friendships?
- 2. What are the disadvantages of having online friends?
- 3. Do you think you will have the same online/real friends in five years' time? Why?

# 14 INDIVIDUAL WORK Interview your parents to find out their opinions on both real-life and online friendships.

- 1. Who was your best childhood friend? Why?
- 2. How would you describe him/her and your relationship with him/her?

#### **Unit 1.6**

# **English in Use**

I can make predictions about my friend's future actions, reactions, and decisions using conjunctions in the Present Simple with future reference.





**SPEAKING** 

Work in pairs/groups.

Look at the photo on the right. Discuss what you think they are speaking about. Use the ideas below.

going shopping party playing tennis after classes visiting a museum exams business meeting



**4**® 1.4

Listen to the conversation and check your ideas.

**◄**® **1.4** 

Listen to the conversation again and choose the correct option.

- 1. Alice will be very *upset/happy* **unless** Rick comes.
- 2. If Rick goes to Alice's party, he won't have enough energy/time to prepare.
- 3. As soon as Rick passes his exams, they'll go on a picnic/ meet at his place and have fun together.
- 4. He'll call Alice tonight/tomorrow when he has a minute.

### **Grammar Reference**

if

when

as soon as

unless (=if...not)

+ Present Tense

before after

The clause with the conjunction can come before or after the main clause. When it comes before, put a comma (,).

1.	<b>As soon</b> as my friend <u>arrives</u> , we'll start preparing for the surprise party.
2.	When you (see) Robert, give him a warm hug to show your appreciation.
3.	Unless you (have) other plans, let's meet up for lunch tomorrow.
4.	<b>Before</b> my friend and I (go) to the cinema, we (book) our seats.
5.	Jane and I (support) each other through this challenge <b>until</b> we (find) a solution
6.	After we (finish) our work, we (go) out and celebrate our achievements together.

5	Choose the most appropriate conjunction and write the correct tense form.
1.	As soon as / If we stay (stay) in touch, our friendship will remain (remain) strong.
2.	When/Until Ella (share) the news, we (plan) a celebration to congratulate her.
3.	We (discuss) the plans as soon as/unless Ben (give) the presentation.
4.	I (have) to finish the reports before/ as soon as my friends (come).
5.	My friend (buy) a new computer if/ before the prices (go) down.
6.	<i>After/Before</i> we(set) up the tents and gather some firewood, we (relax) by the campfire.
6	Complete the second sentence with the correct conjunction so that it has
U	the same meaning to the first.
1.	Have a lot of friends or you will be unhappy. You won't be happy $\underline{\textit{unless}}$ you have a lot of friends.
2.	First, I will finish my project. Then I will meet Dan. I will meet Dan I finish the project.
3.	Come to Yerevan. In Yerevan I will invite you to my new house. I will invite you to my new house you come to Yerevan.
4.	The moment I am admitted to the university, I will be the happiest person. I will be the happiest person I am admitted to the university.
5.	First, he wants to speak to Ted, then he plans to make a decision. He thinks he will speak to Ted he makes a decision.
7	SPEAKING Work in pairs /groups.

#### Interview your friend using the questions below. What will you do...

- 1. **as soon as** your friend and you find a lot of money?
- 2. **when** your friends want to organize a party but do not know how to make it more fun?
- 3. if you miss your friend who has moved to another city?
- 8 INDIVIDUAL WORK Write instructions on how to make fun with friends when you do not have a lot of money. Use conjunctions.

*Example:* Host a karaoke night at home when you're in the mood for singing. Plan a picnic in the park if the weather is nice.

#### **SELF-ASSESSMENT**

Which box accurately describes your skills?				
Competencies	I can do without mistakes and help my peers.	I make some mistakes but they are not serious.	I may need some help.	I cannot do it.
Identify the main points in an article concerning friendship and express my opinion on it.				
Make predictions about my friend's future actions, reactions, and decisions using conjunctions in the Present Simple with future reference.				

# Unit 1.7 **Writing**



# 1 🕰

#### **SPEAKING**

#### Discuss the questions in pairs /groups.

- 1. How often do you write email messages?
- 2. Do you think people will write less in the future? Why/Why not?
- 2 Write the phrases in the correct group.
- It was great to hear from you the other day.
   Say hello to your family and friends.
   Take care.
   Hope to hear from you soon.
   Sorry I haven't written sooner. I've been away on holiday.
   Thanks for your letter and telling me all your news.
   How's everything going?
- Read a part of an email that Steve has received from her friend Olivia.

To: Steve From: Olivia

Tell me about your favorite day of the week.
I'd like to hear all about it.

8. Please, write back soon.





#### Read Steve's reply. Does he answer Olivia's question?

Message

#### To: Olivia

Subject: C U soon!

Dear Olivia,

Thank you for your letter. It was nice to hear from you. You asked me to tell you about my favorite day of the week. Well, it's definitely Friday.

One reason I like Fridays is because I have my favorite subjects at school: PE and Chemistry. Chemistry's great because we do experiments in the science lab and our teacher, Mrs. Murphy, is so nice and intelligent. In PE we usually play volleyball, which is my favorite sport. I'm good at it because I'm quite quick. Our team usually wins.

We also have German on Fridays which is actually my least favorite subject because it's difficult for me. After German, we have ICT which is much more interesting. At the moment I'm creating a webpage for our volleyball team. After school, I usually hang out with my friends, and then in the evening I play football at the sports center. On Friday nights my friends and I love going to the cinema. We can relax a bit on Friday evenings because there's no school on Saturday. What do you enjoy doing at weekends?

I can't wait to see you next month! I'm sure we'll have fun together. OK, time to finish. Write soon:)

Bye 4 now,

Steve

## Put the sentences summarizing the email in the correct order (1-5).

- a) say you are looking forward to seeing her
- b) greeting and information why you are writing
- c) finish with a friendly good-bye
- d) additional information about what you usually do on the preferred day
- e) say which day of the week you prefer and why

## Writing Strategy

Informal letters are sent to people you know well (e.g. friends, relatives).

Informal emails/letters give personal news, ask for information or give advice. Start the letter/email with a friendly greeting. (Dear Ben. Hi Jack)

Don't use full forms. Use contractions. (vou're, I'm)

Use emoticons:) or abbreviations (C U soon)

Ask a lot of questions. They show interest and familiarity. (What do you enjoy doing on weekends?)

Finish the letter with a friendly goodbye. (All the best.)

# Correct the punctuation mistakes and rewrite the sentences. Remember to use capital letters, apostrophes, full stops, and question marks.

- 1. you asked about my favorite day of the week. well, its definitely thursday
- 2. on thursday we study french, english and chemistry
- 3. after school we often go to davids house
- 4. at the weekend i visit my grandparents house
- 5. whats your favorite day of the week
- 6. hope to hear from you soon

# 7 🖹

**INDIVIDUAL WORK** Read the letter from your English-speaking friend and answer her email.

From: Annie Subject: Hello!

It's great to hear that you are coming to stay with me and my family for your summer holidays.

Please tell me about yourself.

What subjects do you like at school? What do you do in your free time? What hobbies do you have?

I'd like to plan some cool activities for us :) Let me know if you have any questions for me. See you soon,

Annie





#### **SPEAKING**

#### Discuss the questions in pairs/groups.

- 1. Do you think it is important to show empathy to our friends during difficult periods? Why?
- 2. How can showing support to a friend make a difference? Explain.
- 3. Why might writing a letter be more impactful than a quick message or conversation?

## **Letter Structure**

**Heading:** Your address and the date. **Salutation:** A warm greeting (Dear..., )

**Introduction:** Express how much you value the friendship and briefly mention a positive

memory.

Main Body: Share your concern and offer your support. Use empathetic language.

Closing: Wrap up the letter with a caring closing ("Thinking of you" or "Take care.")

**Signature:** Sign your name.

# 9 Write a letter to your friend addressing his/her worries. Follow the prompts.

**Start with a Friendly Greeting** "Hi" or use his/her name.

and a Happy Memory: Share a memory you both enjoyed, like a fun day

together.

**Show You Care:** "I've noticed you've seemed a little down lately..."

Let him/her know you're paying attention to how he/ she

feels.

**Offer Support:** "I want you to know I'm here for you."

Assure him/ her you're ready to help and listen.

Encourage Sharing: "If you're comfortable, you can talk to me."

Let him/ her know it's okay to share his/ her feelings.

**Be Always Available:** "Anytime you want to talk, I'm just a message away."

Remind him/ her that you're always available to chat or

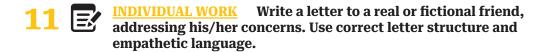
provide assistance.

Finish with a Warm Closing: "Take care and know you have a friend here."

Finish the letter with a kind and caring note.

**SPEAKING** Exchange letters with a partner. Provide feedback by answering the questions.

- 1. Did the letter show understanding towards your worries? How?
- 2. Was the tone of the letter comforting, supportive, and caring? Why/Why not?
- 3. Was the message clear and easy to understand? Why/Why not?



#### Unit 1.8

# **Speaking**

I can express interest in a conversation and engage in discussions about similarities or differences with my friends.





Me too.

**SPEAKING** 

Discuss the questions in pairs/groups.

Use the activities below and answer the questions.

traveling shopping watching films being online listening to music eating

- 1. How much of your free time do you spend on each activity?
- 2. What other things do you do in your free time?
- 3. How similar or different are you to your friends?
- 2 (a) 1.5 Listen to the two conversations and answer the question.
- 1. What do Emma and Nelly have in common?
- Listen to the conversation and fill in the blanks with the responses (a-f).

Wow, that's interesting.

Do you? That's interesting Really? That's cool! Is she? 1) Nelly: I love traveling and meeting new 4) **Nelly:** I prefer classical music. I play the people. piano. Emily: Me too. Emily: 2) Emily: I've got loads of friends and they are 5) **Emily:** Do you have any brothers or sisters? excited to meet you. I've just got one sister. She's a student. 6) Nelly: Oh. I've got a sister too - she's a 3) Emily: I don't really like rock or heavy metal. psychologist. Nelly: **Emily:** 

## **Useful Expressions**

<b>A:</b> I've got loads of fri	iends and the	v want to meet v	ou.
---------------------------------	---------------	------------------	-----

A: I've just got one sister. She's a student.

A: She's a psychologist.

**A:** I love traveling and meeting new people.

A: I don't really like rock or heavy metal.

A: I'm not very keen on coffee.

A: I play the piano.

#### **Showing interest**

Me neither.

B: Really? That's cool!

B: Is she?

**B:** Wow, that's interesting.

Saying you are similar

B: Me too.

**B:** Me neither.

#### Saying you are different

B: Aren't vou? Oh. I am.

B: Do you? Right

# 4 Cross out the response which is NOT possible in each situation.

- 1. A: There are thirty-six students in my class.
  - **B:** Really? <del>Is it?</del> Are there?
- 2. A: My friend can play the violin.
  - B: Is he? Cool! Can he?
- 3. A: I enjoy reading books and spending time with my friends.
  - **B:** Do you? Are you? Really?
- 4. A: My parents have been to Italy twice.
  - **B:** Have they? Wow, that's interesting. Did they?
- 5. **A:** She has got hundreds of followers on Instagram.
  - **B:** Is she? Cool! Has she?
- 6. A: She is a designer.
  - B: Does she? Wow, that's interesting. That's cool!

# **5** Complete the table.

Statement	Say you are similar	Say you are different
I love listening to music	Me too.	Do you? <u>I don't.</u>
I don't love listening to music.	1	Don't you? I do.
I have got lots of friends.	2	3I haven't.
I haven't got many friends.	4	5. Haven't you?
I am interested in traveling.	6	7. Are you?

#### Similar

**A:** I am really into playing computer games.

**B:** Me too. I play for hours.

**A:** I am not very keen on reading poetry.

**B:** Me neither. I love reading science fiction.

#### Different

**A:** I am really into playing computer games.

**B:** I am not. I think it's a waste of time.

**A:** I am not very keen on reading poetry.

**B:** Aren't you? I love reading poetry.





**SPEAKING** 

Work in pairs/ groups.

Complete the sentences to make them true for you and compare them with your peers. Make a conversation.

#### Example:

**Student A:** "I really like spending time with my friends and having conversations." **Student B:** "That's great! I also enjoy meaningful conversations with my friends."

- 1. I really like ...
- 3. I'm really into ...
- 5. I'm not very keen on ...

- 2. I am excited about...
- 4. I have got ...
- 6. I haven't been to ...

# 7 ENDIVIDUAL WORK Write any similarities or differences you noticed between your experiences or feelings and those of your classmates.

*Example:* I noticed both similarities and differences in our experiences and feelings. Some of us shared similar interests or preferences, such as liking certain hobbies or activities. However, there were also differences, for example, some classmates had different ideas or experiences that I didn't know about. Talking with everyone helped me think about things in new ways.

#### **VALUES AND CULTURE**

Read the statements below and explain why you agree or disagree with them. GIve specific examples of how and why these statements may be true or false.

- Friends are as important as family.
- Real friendship is formed during school years.
- You should help your friend even if he/ she is wrong.
- Friendship means always being available.
- A good friend never disagrees.
- Friendships are the same everywhere.

#### SELF-ASSESSMENT

Which box accurately describes your skills?				
Competencies	I can do without mistakes and help my peers.	I make some mistakes but they are not serious.	I may need some help.	I cannot do it.
Write a short personal email effectively.				
Write a letter to a friend, addressing his/her concerns.				
Express interest in a conversation and engage in discussions about similarities or differences with my friends.				

#### **Unit Review**

#### **SPEAKING**

# Choose the answer A, B, or C that is closest in meaning to the underlined words.

- 1. They <u>stay in touch</u> through social media and text messaging.
  - A. stay at home
  - B. travel to other countries
  - C. continue to talk to or write to someone
- 2. If you say you'll **hang out** with a friend, don't change your mind.
  - A. spend a lot of time
  - B. do homework
  - C. visit someone
- If Alex is a true friend you should always be able to count on him.
  - A. believe
  - B. trust
  - C. remember

- A good friend mustn't back out of things, especially in difficult situations.
  - A. decide not to do what he has said he will do
  - B. go home
  - C. stay silent.
- 5. I'll **admit**, without my friends, life would be less colorful and enjoyable.
  - A. agree
  - B. say
  - C. disagree
- In adolescence, I felt alone and misunderstood.
  - A. school years
  - B. childhood
  - C. the period of time in a person's life when they are developing into an adult

#### **GRAMMAR**

## 2 Choose past simple or present perfect to complete the sentences below.

- 1. This is the most delicious dish I have ever eaten/ever ate.
- 2. Did you have/ Have you had a holiday recently?
- 3. We arrived/have arrived last week. We were/have been here for 5 days.
- 4. 'Have you finished/Did you finish painting the living-room yet?' 'No, I'll finish it tomorrow.'
- 5. My mother grew up/has grown up in Armenia.
- 6. He loves gardening. He has been/was a gardener all his life.

## Match the two halves of the conditional clauses.

- 1. e If I had enough money,
- 2. Ann always screams
- 3. They would be happier
- 4. If I am in the USA,
- 5. If I had her number,
- 6. If you tell him a joke,

- a) John usually laughs for a long time.
- b) if she sees a spider.
- d) I would call her immediately.
- c) if they moved to a bigger flat.
- d) I will go to Hollywood.
- e) I would buy that car.

#### READING



# Read the text and choose the correct option to continue the statements.

Friendship Day takes place on the first Sunday of August every year. It is one day of the year we can say thank you to our friends. The tradition began in the USA in 1935 and has slowly spread around the world. The U.S. Congress declared Friendship Day as a national celebration. It still has a way to go before it is as popular as Mother's Day and Father's Day. On Friendship Day people spend time with their friends and exchange presents. Some people send cards, write special songs or bake friendship cakes. One great way to celebrate is to make a poster or create an album about your friend or friends. Perhaps include Winnie the Pooh on it because the United Nations made Pooh the world's Ambassador of Friendship in 1997.

Friends are extremely important to us. They are often like members of our own family. In fact, many people spend more time with their friends than with their relatives. People also tell their friends more secrets. We start friendships almost from the time we can walk. Everyone has special childhood friends, and some of them become lifelong friends. We usually meet our best friends early on in our life. Best friends usually stay best friends forever. Nowadays the Internet has changed the way we make friends. Many people **strike up** friendships online. The Web is also useful to find long-lost friends. There are many sites to find old friends.

Adapted from: https://eslholidaylessons.com/08/friendship\_day.html

- 1. Friendship day takes place
  - a) every Sunday.
  - b) every August.
  - c) once a year.
- 2. Friendship day is
  - a) as popular as Mother's Day
  - b) less popular than Mother's and Father's Day.
  - c) more popular than Father's Day.
- 3. On Friendship Day people
  - a) give their friends presents and receive presents from them.
  - b) exchange money.
  - c) spend the weekend with their friends.

- 4. People who have been your friends since childhood
  - a) will never become your lifelong friends.
  - b) will not communicate with you when you are an adult.
  - c) can also become lifelong friends.
- 5. **Strike up** in the second paragraph means
  - a) begin
  - b) continue
  - c) finish
- 6. We can find our long-lost friends with the help of
  - a) the telephone.
  - b) the Web.
  - c) friends.

#### **SPEAKING**

# Ask your partner the following questions and compare the answers with your own.

- 1. Which three adjectives best describe you?
- 2. Are you usually optimistic or pessimistic? Give an example.
- 3. Do you think it's ok to be self-confident? Why/why not?
- 4. Are you often forgetful? Give an example.
- 5. What would you do, if your friend told you a lie?

### WORD LIST

#### VOCABULARY

achieve /əˈtʃiːv/ aggressive /əˈgresɪv/ ambitious /æm'bıʃəs/ annoyed /əˈnɔɪd/ arrogant /ˈærəqənt/ biology /baɪˈalədʒi/ caring /'kerin/ cheerful /'t[ir.fəl/ concept /'ka:n.sept/ cruel /'kruəl/ determined /di'ta:mind/ dissatisfied /dis'sætəs,faid/ generous /ˈdʒɛnərəs/ illegal /ɪˈliql/ impatient /im'pei(nt/ insecure /ˌɪn.səˈkjʊr/ irresponsible /ˌɪrɪˈspansəbl/ intolerant /in'talərənt/ jealous /'dʒeləs/ legal /'ligl/ loyal /'ligl/ mean /mi:n/ modest /'ma:dist/ patient /'peisnt/ quality /'kwaləti/ quiet /'kwarət/ relaxed /ri'lækst/ reliable /rɪˈlaɪəbl/ serious /'sıriəs/ stressed /strest/ supportive /sə'pɔrtɪv/ self-confident / .self'ka:nfədənt/ talented /'tæləntəd/ tolerant /ˈtɑlərənt/

#### **GRAMMAR**

actually /'æktʃəli/, /'ækʃəli/ admire /əd'maıər/ business /'biznəs/ completely /kəm'plitli/ guess /ges/ jogging /'dʒɑgɪŋ/ rubbish /'rʌbɪʃ/ Russia /ˈrʌʃə/ sightseeing /ˈsaɪtˌsiɪŋ/ stadium /ˈsteɪdiəm/ vacation /veɪˈkeɪʃn/

#### LISTENING

adventurous /əd'vɛntʃərəs/
amazed /ə'meɪzd/
anniversary /ˌænə'vərsəri/
celebrate /'sɛləˌbreɪt/
conversation /ˌkɑnvər'seɪʃn/
exchange /ɪks'tʃeɪndʒ/
human /'hjuːmən/
optimistic /ˌɑptə'mɪstɪk/
perfect /'pərfikt/
predictable /prɪ'dɪktəbl/

#### READING

accept /ək'sept/ admit /əd'mıt/ adolescence / ædə lesəns/ advantage /əd'vænţıdʒ/ century /'sent[əri/ constantly /'ka:nstəntli/ correct /kə'rekt/ count on /kaunt on/ define /dr'farn/ develop /dr'veləp/ empower /im'pauər/ essential /1'senfl/ establish /r'stæblr[/ forgive /fə'qıv/ gossip /'gasəp/ however /ˌhaʊˈevə-/ hurt /hs~t/ identity /aɪˈdɛntəti/ include /m'klud/ issue /'ɪʃu/ kindergarten / 'kındə ga:rtən/ profile /'proufail/ reality /ri'æləti/ regular /'regjələ/ secret /'sikrət/ self- esteem / selfi'sti:m/

spread /spred/
technology /tɛkˈnɑlədʒi/
typical /ˈtɪpɪkl/
value /ˈvæljuː/
virtual /ˈvɜːtʃuəl/
worry /ˈwəri/
youth /juːθ/

#### **GRAMMAR**

accident /ˈæksədənt/
alarm /əˈlɑ:rm/
chance /tʃæns/
especially /ɪˈspɛʃəli/
fail the exam /feɪl ði ɪgˈzæm /
gym /dʒɪm/
law /lɑ:/
lottery /ˈlɑṭəri/
particular /pæˈtɪkjələ/
productive /prəˈdʌk.tɪv/

#### **ENGLISH IN USE**

energy /'en&dʒi/ government project /'gʌvənmənt/ presentation /ˌprezən'teɪʃən/

#### WRITING

abbreviation /əˌbriːviˈeɪʃən/
Chemistry /ˈkeməstri/
emoticon /ɪˈmoʊt̞ə.kɑːn/
empathy /ˈempəθi/
experiment /ɪkˈsperəmənt/
familiarity /fəˌmɪliˈerət̞i/
German /ˈdʒɜ·ːmən/
ICT /ˌaɪ.siːˈtiː/
intelligent /ɪnˈtelədʒənt/
subject /ˈsʌbdzekt/

#### **SPEAKING**

psychologist /saiˈkɑːlədʒist/

#### **UNIT REVIEW**

immediately /ɪˈmidiətli/ pessimistic /ˌpɛsəˈmɪstɪk/

https://www.oxfordlearnersdictionaries.com/definition/american\_english



#### **UNIT 2**

# **WORLD CUISINE**

Unit 2.1

# Vocabulary

I can identify and describe a typical dish from different countries and describe my favorite dish.



**SPEAKING** 

Discuss the questions in pairs/groups.

- 1. What is your favorite type of food and/or dish? Why?
- 2. How does the food you eat affect your health? Explain.
- 2 Look at the photo. Which of the following can you see in the picture below?



raspberry tomato nuts strawberry cucumber noodles cod peach pepper parsley pork pear beans cheese beef

grapes broccoli ketchup lentil

garlic carrot olive oil

 $\mathbf{R}$  Read the descriptions and match the dishes (1-5) with the pictures (a-e).



I'm from the US. A typical dish from my country is the "hot dog". It is a common food item found in backyard barbecues all over America. They are a cheap and easy way to feed many people, but they can also taste incredible. A hot dog is made in many ways, they are pork or beef sausage cooked and placed between a long bread **bun**.

Mark

2

I'm from France. A typical food from my country is the "croissant". We usually eat this delicious pastry with raspberry, strawberry or peach jam, and the ideal and common time to eat it is in the morning for breakfast.

Sophie

3

I'm from Spain. A typical dish from my country is 'gazpacho'. 'Gazpacho' is a cold soup. It's made by blending **raw** tomatoes, peppers, cucumbers, and garlic with bread, olive oil, and **vinegar**. It's very refreshing in the summer.

Pedro

4

I'm from the UK. A typical dish from my country is fish and chips. Fish and chips is often a **takeaway** dish. You buy it in fish and chip shops. The fish is usually cod. The fish is fried in **batter** and you put vinegar on the chips.

Karen

5

I'm from North India. A typical dish from my region of India is 'parathas'. These can be described as a type of pancake. 'Parathas' are made from wheat and filled with **mashed** vegetables. You usually eat 'parathas' with lentils and beans. Amba





b







a

# Match the highlighted words in Activity 3 with their meanings.

- d batter
- a) pressed very hard so that its shape is destroyed
- 2. mashed
- b) a sharp-tasting liquid, made especially from sour wine
- 3. takeaway
- c) a small, round piece of bread
- 4. raw
- d) a mixture of flour, eggs, and milk, used to cover food before frying it
- 5. vinegar
- e) (of food) not cooked
- 6. bun
- f) a meal cooked and bought at a shop or restaurant but taken somewhere else

## 5 Complete the sentences.

- 1. When the batter is smooth, <u>it's time to cook</u>.
- 2. We use vinegar ...
- 3. Mashed potatoes are ...

- 4. Takeaway food is ...
- 5. Raw vegetables are ...
- 6. For breakfast buns ...



#### **SPEAKING** Discuss the questions in pairs/groups.

- 1. What popular or traditional dish from Armenia do you enjoy eating? Why?
- 2. What other dishes would you like to have on your birthday table? Why?



**INDIVIDUAL WORK** Write a paragraph (80-100 words) describing a traditional Armenian dish. Include the ingredients and preparation.

*Example:* Armenian Lavash is a thin and soft flatbread. It's made from simple ingredients like flour, water, and salt. The dough is rolled out into large, thin sheets and then baked until it becomes soft. Lavash can be used for wrapping kebabs or rolling up your favorite sandwich fillings in it. It's a delicious and essential part of Armenian meals, often served warm and fresh from the oven.

#### Unit 2.2

### Grammar

I can discuss my future foodrelated plans using Future Continuous.







**SPEAKING** 

Discuss the question in pairs/groups.

lemon juice honey dark chocolate raw mushrooms crunchy biscuits fresh fruit and vegetables

Which of the food items mentioned above would you recommend to someone who wants to lose weight? Add your own ideas to the ones given below and compare your ideas with a partner.

### 2



Listen to the conversation between two friends and answer the questions.

- 1. Why did Jane decide to sit for a while in the café?
- 2. What does Margaret think Mariam will probably be doing next week?
- 3. What advice does Jane give to Margaret about losing weight?

### 3



Listen to the conversation between Margaret and Jane again. Answer the questions below.

- 1. What time did Jane arrive at the café?
  - a) 10 o'clock
  - b) 11 o'clock
  - c) 12 o'clock
- 2. What topic did Jane think about while sitting there?
  - a) "What did Mariam have for breakfast?"
  - b) "What is Mariam doing right now?"
  - c) "What will Mariam be doing next week?"
- 3. According to Margaret, what does she plan to do in the near future?
  - a) Follow a diet
  - b) Start a new job
  - c) Learn a foreign language
- 4. Why does Margaret want to change her eating habits?
  - a) She wants to follow her doctor's advice and improve her health.
  - b) She's tired of unhealthy food.
  - c) She's planning to become a chef.
- 5. What does Jane say will happen if Margaret doesn't follow her advice?
  - a) Margaret won't lose weight.
  - b) Margaret will lose weight quickly.
  - c) Margaret will start eating more sweets.

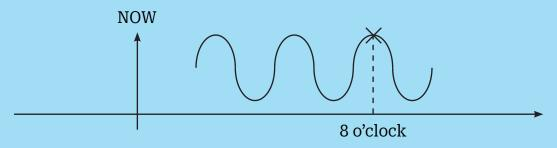
#### **Grammar Reference**

#### **FUTURE CONTINUOUS TENSE**

- What will Mariam be doing this time next week?
- She'*ll probably be having* a meal in some foreign restaurant. She'*ll be writing* a long email to one of her friends in Armenia describing all her adventures.
- I'm not so sure what I'll be doing this time next week. Perhaps, I'll be following a diet. I will be eating only healthy food.

Future Continuous is used for an action that **will be in progress at a specific time in the future**.

### I'*ll be having* dinner at 8 o'clock



#### will + be + present participle

type	subject	will be	present participle
(+)	I/you/he/she/it/we/they	will ('ll) be	doing/writing/drawing/eating.
(?) Will	I/you/he/she/it/we/they	be	doing/writing/drawing/eating?
(-)	I/you/he/she/it/we/they	will not (won't) be	doing/writing/drawing/eating.

### Fill in the blanks with the correct form of the verb in the future continuous tense.

1.	While you're at work, I (cook) will be cooking dinner for us.
2.	Tomorrow, all afternoon the chef (prepare) a special dish from Italy for the food festival.
3.	This time next week, I (eat) a traditional Indian meal at my favorite restaurant.
4.	Next month, our local bakery (bake) fresh bread and pastries.
5.	While we're on vacation, we (enjoy) the local food.
6	At the party, the host (serve) international dishes from different countries

### Look at people in the photos below and write what they will be doing in ten minutes.

Example: A bartender will be mixing a cocktail in ten minutes.



Bartender mix a cocktail



Mother set a table



Chef Ben chop vegetables



Ann decorate a cake



Emily bake cookies



Robert taste wine





Work in pairs/groups.

Discuss with your partner/s what you will be eating at a specific time in the near future.

Example: Tomorrow, I will be having a picnic with my friends, and we will be eating sandwiches and fruit.





INDIVIDUAL WORK Write a paragraph (about 100 words) titled "Future Food Plans" using the future continuous tense to describe a future food-related event/activity you'll be participating in next week (having a picnic with friends, trying a new recipe, or enjoying a family dinner). Mention the time of day, the food you will be enjoying, and any other details you find interesting.

Example: Next week, I will be having a picnic with my family in the park. We will be sitting on a blanket and eating sandwiches. It will be a sunny day, and we will be enjoying the fresh air. My favorite part will be the chocolate cake that we'll be sharing for dessert. It's going to be a fun and tasty time together! Then, we'll be playing a game of soccer and enjoying the beautiful day.





#### SPEAKING

#### Discuss in pairs/groups.

Think about a future food event or get-together you have planned, like a picnic with family or friends. Choose one of the suggested places for your picnic: a city park, beach, forest, botanical garden, or local lake. Describe what you'll be doing during the picnic, including any activities, preparations, or special details you have in mind for the event.

- <u>e</u> delightful
- 2. treat
- 3. crunchy
- 4. frisbee
- 5. s'mores
- 6. breeze

- a) hard and makes a sharp sound when you bite it
- b) a flying disc

Match the words (1-6) with their definitions (a-f).

- c) a light wind
- d) something very special to enjoy eating
- e) very pleasant
- f) a cooked marshmallow eaten with chocolate between two crackers, traditionally cooked over a fire when camping

### **10**

### Read the invitation "A Delicious Picnic" and underline the sentences with the future continuous tense.

Are you looking forward to a **delightful** picnic this weekend? Get ready for a day of tasty treats and outdoor fun!

This Saturday, we'll be going to Greenfield Park for our picnic adventure. Starting at noon, we'll be surrounded by the wonderful smells of fresh sandwiches, **crunchy** chips, and juicy fruit.

During the day, there will be games like **frisbee** and soccer. We'll be laughing, playing, and enjoying the beautiful sunny weather. As the afternoon goes on, we'll be relaxing on our blankets, enjoying the gentle **breeze**, and drinking cold lemonade.



By the time the sun sets, we'll be lighting up a campfire to make **s'mores**. We can't wait to taste those soft and sticky, chocolatey marshmallow **treats**!

So, pack your picnic baskets and join us for a day of delicious food and wonderful company this Saturday at Greenfield Park.

# You are planning to enjoy the picnic described above. Complete the sentences using the verbs in the box in the future continuous tense form. You can also use negative forms.

en	ijoy sing	laugh	chat	prepare	dance
1.	By mid-morning, we will be	preparing sand	lwiches.		
2.	During the picnic, we	heartily at funn	y stories and jokes	S.	
3.	While enjoying the picnic, w	ve about o	ur upcoming sum	mer plans.	
4.	As the music plays, we	_ to our favorite	tunes under the o	pen sky.	
5.	In the late afternoon, we	campfire son	gs as we gather are	ound the fire.	
6.	As the day goes on, we	_juicy fruit and	wonderful compa	iny.	

### 12 SPEAKING Work in pairs/groups.

Discuss with your partner/s your future picnic plans. Say where/when/with whom... you will be having your picnic.

Example: Tomorrow, I will be having a picnic with my friends, and we will be eating sandwiches and fruit.

13 INDIVIDUAL WORK Imagine you are organizing a charity picnic for refugee children. Write what you will be doing.

*Example:* Next month, I will be organizing a charity picnic for refugee children. This means I will be planning the event, inviting people to eat, and they will be giving money to help the kids. I will make sure there is good food and fun things. All the money we will be getting will go to buying things for the refugee children. It will be a picnic to help those in need.

#### **SELF-ASSESSMENT**

Which box accurately describes your skills?					
Competencies	I can do without mistakes and help my peers.	I make some mistakes but they are not serious.	I may need some help.	I cannot do it.	
Describe a typical dish of people from different countries/ my country.					
Use the future continuous while discussing my future picnic plans and activities.					

### Listening

I can distinguish and describe traditional Armenian cuisine.





#### **SPEAKING**

#### Discuss the questions in pairs/groups.

- 1. What is the most popular national dish in Armenia? Why?
- 2. How popular is it in other countries? Explain.

### 2 Match the words (1-6) with the definitions (a-f).

- 1. <u>e</u> flavorful
- 2. protein
- 3. recipe
- 4. bean
- 5. grain
- 6. carbohydrate (informal carb)

- a) the small hard seeds of food plants such as wheat, rice, etc.
- b) a set of instructions that tells you how to cook something and the ingredients you need for it
- c) a substance in food such as sugar, potatoes, etc. that gives your body energy
- d) a seed of a climbing plant, eaten as a vegetable
- e) having a strong pleasant taste
- f) one of the substances found in foods such as meat, cheese, fish, or eggs, that is necessary for the body to grow and be strong





### Listen to the recording and write the names of the dishes of Armenian cuisine.











4

**◄**® 2.2

Listen to the recording again. Read the given descriptions numbered from 1 to 10. Categorize each description by matching it with one of the dishes (Dolma, Khash, Ghapama, Harissa, and Gata).

- (1) the tradition of eating this dish comes from old times, but the cooking methods haven't changed till now
- (2) it was served during weddings in order to make the bride's and groom's life sweet and colorful
- (3) it is the symbol of the strength of the family

- (4) it was made while giving presents to gods
- (5) the name of the dish has an Urartian origin
- (6) according to many legends only the poor used to eat this dish
- (7) to have a peaceful year they cooked it in a different way in New Year
- (8) its ingredients symbolize the world, its population and the people of different races and nations
- (9) one of its varieties is made from beans and grains
- (10) in order to protect their families from an evil eye people made even crosses on it

Dolma	Khash	Ghapama	Harissa	Gata
	1			



**SPEAKING** 

Discuss the questions in pairs/groups.

Some people say that cuisine is not just food, it is a part of culture and a national mentality that can help you recognize a country and its people. Do you agree? Why/Why not?



**INDIVIDUAL WORK** Make a presentation describing what traditional food is prepared and served on special holidays in your country.

- Start by naming the holiday.
- Discuss the importance of the day.
- Give examples of any traditional foods that people enjoy.

#### Unit 2.4

#### Grammar

I can talk about my future decisions and plans by using the Future Simple and Future Continuous tense forms.



1 2

**SPEAKING** 

Discuss the question in pairs/groups.

What are the people in the pictures below speaking about? Share your ideas with your partner.





**2 ◄ 3 2.3** 

Listen to the conversations. What is their common topic of conversation?

3 (1) 2.3

Choose the correct future form. Listen to the conversations again and check your answers.

#### **Conversation 1**

Waiter: Are you ready to order?

**Diner:** Yes! To start, I'll have/I'll be having the soup, please. For main, I'll have/I'll be having fish with vegetables. And for dessert, I'll have/I'll be having the chocolate cake, please.

Waiter: Of course. Anything to drink? Diner: To drink, I think I'll have/I'll be having water, please.

#### **Conversation 2**

**Ani:** What **will** you **do/be doing** tomorrow evening?

**Gayane:** Hmmm... I **will cook**/I'll **be cooking** my favorite meal.

Ani: I know what that is...

**Gayane:** It's curry! I've got all the ingredients already.

Ani: Will you eat/be eating alone?

**Gayane:** No, I'll eat/I'll be eating with a couple of friends. I hope you will join/be joining us, too.

Ani: With pleasure!

#### **Grammar Reference**

#### **FUTURE SIMPLE VS FUTURE CONTINUOUS**

To start, I'll have the soup, please.

And for dessert, I'll have the chocolate cake.

- What will you be doing tomorrow evening?

- I'll be eating with a couple of friends.

#### Future Simple is used to talk about

decisions taken at the moment of speaking.

(e.g. For main, I'll have the fish with vegetables.)

future predictions based on what we think/imagine will happen.

(e.g. To drink, I **think** I'll have water.)

hopes, fears, offers, promises, etc. especially with: expect, hope, believe, I'm sure, I'm afraid, probably, perhaps, etc.

(e.g. I hope you will join us too.)

#### Future Continuous is used to talk about

actions in progress at a stated future time. (e.g. I'll be cooking my favorite meal

tomorrow evening.)

when you ask politely about someone's plans to see if they can do something for you.

(e.g. Will you be eating alone?)

#### Will + verb

(+) I/you/he/she/it/we/they will have. (?) Will I/you/he/she/it/we/they have?

(-) I/you/he/she/it/we/they will not (won't) have.

#### Will + be + verb + ing

(+) I/you/he/she/it/we/they will be cooking. (?) Will I/you/he/she/it/we/they be cooking?

(-) I/you/he/she/it/we/they will not (won't) be cooking.

**Shall** is used with **I/we** in questions that express suggestions, offers or when we ask for advice. (E.g. Shall we go to the cinema? What shall I do?)

Source: https://www.expresspublishing.co.uk/en/grammarway

### 4

### Read the conversation and match the sentences (1-6) with the corresponding rules (a-f).

Anita: Where is Bill going to meet you?

Tom: He will be waiting for us when our train arrives. I am sure he will be standing on the platform when we get to the station.

**Anita:** And then what? **Will** we **be passing** by Sophie's office at around one o'clock on your way into town?

Tom: Sure.

Anita: Shall we pick Sophie up at work and go out to dinner together?

Tom: Great idea! I know a good restaurant not far from her office. They have a varied menu. We'll go there.

**Anita:** I think Sophie **will be** glad to see you. **Tom:** I hope we'll like the food and the place.

- 1. *d* He will be waiting for us when our train arrives.
- 2. Will we be passing by Sophie's office on our way to the town?
- 3. Shall we pick Sophie up at work and go out to dinner together?
- 4. We'll go there.
- 5. I think Sophie will be glad to see us.
- 6. I hope you will like the food and the place.

- a) asking politely about someone's plans to see if they can do something for you
- b) future predictions based on what we think/imagine will happen
- c) hopes, fears, offers, promises, etc.
- d) actions in progress at a stated future time
- e) decisions taken at the moment of speaking
- f) questions, suggestions, offers

#### Complete the conversations using the future simple or future continuous form of the verbs in parentheses.

Rose: If you need to contact me next week, I (1) (stay) will be staying at the Holiday Inn. **Tigran:** I (2) (call) you if there are any problems. Rose: This is the first time I have ever been away from the kids. Tigran: Don't worry, they (3) (be)\_\_\_\_\_ fine. Tina: When we get to the party, Aram (4) (watch) \_\_\_\_\_ TV, Tom (5) (make)\_\_\_\_ drinks, and my brother (6) (complain) \_\_\_\_\_ about his day at work. Brian: Maybe this time they won't be doing the same old things.



**SPEAKING** Work in pairs/ groups.

Think of a family gathering and tell your partner what Armenian dish you decide to prepare for the occasion using the future simple and the future continuous tense. Discuss your plans with your partner.

Example: I'll be making Armenian dolma. I'll start by preparing the filling in the morning and then rolling the dolma in the afternoon. When my family arrives, the dolma will be ready to serve, and we will enjoy it together.



**INDIVIDUAL WORK** Imagine you are opening a restaurant with a robot chef. Give specific instructions what he will do/will be doing at different times throughout the day (Morning (7:00 AM - 9:00 AM); Lunchtime (11:00 AM - 2:00 PM); Afternoon (2:00 PM - 4:00 PM); Dinnertime (4:00 PM - 9:00 PM); Closing (9:00 PM - 10:00 PM)).

#### Example:

- The robot chef will clean all surfaces at 7:00 AM.
- It will be preparing ingredients, chopping vegetables, and marinating meat from 8:00 to 8:30 AM.

### SPEAKING Discuss the question in pairs/groups.

- 1. Have you ever written a plan of action (to-do list)? Why/Why not?
- 2. Do you think it is useful? Why/Why not?

### Tom is preparing for his mother's birthday. Choose the actions that you think Tom will do/be doing for his mother.

- 1. I will be cleaning the house in the morning.
- 2. I will do my lessons early.
- 3. I will be helping my mother in the kitchen during lunchtime.
- 4. I will buy flowers for my mother.
- 5. I will watch my favorite cooking blog.
- 6. We will have fun with my friends.
- 7. I will be chatting with my friends from 1 to 2 p.m.

### 11 Fill in blanks with shall or will.

1.	Mum, what <u>shall</u> I prepare for our family gathering?
2.	you kindly pass me the pepper for the soup? It needs a little extra spice.
3.	I think I try my hand at making homemade pasta for dinner tonight. It be an interesting experiment.
4.	we order some appetizers to share before our main courses arrive?
5.	This time tomorrow, I be sipping a glass of fine wine and enjoying a delicious meal at our favorite restaurant.
6.	A: we organize a barbecue this weekend?  B: Sorry, but I be hosting a wine and cheese-tasting party for my friends.
	Use the verbs in parentheses in the future simple or future continuous tense forms.  This time next year, I (attend) will be attending a culinary school to learn more about
1.	cooking techniques.
2.	I believe I (enjoy) trying new recipes from different cuisines in the future.
3.	Shall we (taste) the dishes before serving them at the party?
4.	Next week, I (experiment) with a new smoothie recipe to include more fruit and vegetables into my diet.
5.	Tomorrow before dinner you (prepare) the main course, and I (make) a special dessert for everyone.
6.	A: What (you/do) for dinner tonight?  B: L(cook) a healthy stir-fry with lots of yeggies

### 12 SPEAKING Work in pairs/groups.

Use the prompts and discuss with your partner what you will be doing next weekend.

what/to do how/to get there who/to go with how long/to stay

#### Model:

- **A:** What **will** you **be doing** next weekend?
- **B:** I will be attending a barbecue party in my colleague's backyard.
- A: Great. Who will you go with?
- **B:** He's inviting some close friends from our work.
- A: How will you get there and how long will you stay?
- **B:** The party **will start** in the early afternoon, and we'll **keep** it going until the evening. We'll **be grilling** burgers, hot dogs, and vegetables. There **will be** outdoor games, music, and lots of delicious food!

# 13 E INDIVIDUAL WORK Write a paragraph describing what you will be doing next weekend. Use a to-do list as a prompt.

*Example:* Next weekend I'll be cleaning the house and doing my lessons in the morning. During lunch, I'll be helping my mom in the kitchen, and I will probably buy her favorite flowers for her. In the afternoon, I'll be enjoying watching my favorite cooking blog. It's going to be a nice weekend with a mix of chores and relaxation.

#### SELF-ASSESSMENT

Which box accurately describes your skills?					
Competencies	I can do without mistakes and help my peers.	I make some mistakes but they are not serious.	I may need some help.	I cannot do it.	
Distinguish and describe traditional Armenian cuisine.					
Talk about my future decisions and plans by using the Future Simple and Future Continuous tense forms.					

#### Unit 2.5

### Reading

I can describe and categorize key nutrients in food, recognize, and define food groups.







**SPEAKING** 

Discuss the questions in pairs /groups.

- 1. What is a "healthy" diet in your opinion? Explain.
- 2. Do you eat enough fruit, vegetables, dairy, grains, and protein? Explain.













**Minerals** 

Carbohydrates

**Proteins** 

Fats

**Vitamins** 













- are like little helpers that keep your body working well. They are in fruit, vegetables, and other foods.
- b) \_\_\_\_ provide energy and are in foods like bread, rice, and potatoes.
- c) help your body do important things like keeping your bones strong (calcium) and helping your blood carry oxygen (iron).
- d) \_ help your body grow and repair itself. You get them from foods like meat, beans, and eggs.
- e) Some \_\_\_\_ are good for your body, like the ones in nuts and olive oil. Others, like trans \_\_\_\_, are not so good and you should avoid them.





Discuss the question in pairs/groups.

Look at the title of the article in activity 4. What do you think the text is going to be about? Share your thoughts with a partner.





Read the article and check your ideas.

#### To eat is a necessity but to eat intelligently is an art

Food provides the fuel for you to function, to move, to think, to grow and repair our body, and if we don't eat we die.

But to eat intelligently is an art, getting the right balance between quantity, quality and the combination of protein, carbohydrates, fats, minerals and vitamins, good carbs, bad carbs, good fats and bad fats. It's not only an art, it is a science.

Many people are on low carbohydrate diets, but your brain and your body need the right amount and type of carbohydrates to function properly.

There are some foods that seem to be particularly good for our brains. Eat them as part of a balanced diet, with regular meals. Always eat breakfast, as this will help your concentration and mental performance during the day.

### Food and drinks that are good for the brain include:

- Oily fish, such as salmon, herring and mackerel. These are an excellent source of omega-3, which your brain needs to stay healthy.
- Olive oil, which is a healthy source of fat in the diet.
- Berries and other deep colored fruit and vegetables, such as strawberries, blueberries, blackberries, spinach, beetroot and beans.
- Foods containing 'good fats', like nuts, seeds and avocados.
- Dark chocolate in small amounts!
- · Green tea.

### Food and drinks that are bad for the brain include:

- Salty food like crisps, canned soups and ready meals.
- Sugary food and drinks like sweets and cola. These may give us temporary energy but too many sugary foods and drinks in a diet can also make us overweight, which increases the risk of health problems.
- Trans fats, which are often present in ready-made food. Trans fats are particularly bad for us.

 $Adapted\ from: https://medium.com/@steveagyeibeyondlifestyle/to-eat-is-a-necessity-but-to-eat-intelligently-is-an-art$ 

### Read the statements and choose the right option.

1.	Food is NOT necessary for us _	·	
a)	to argue	b) to dance	c) to grow
2.	To eat intelligently means		
a)	to eat what you like	b) to drink a lot of water	c) to have a balanced diet
3.	To stay healthy, our brain need	ls	
a)	omega 3	b) only olive oil	c) ready-made meals
4.	Sweets and cola		
a)	give us energy for the whole day	b) help us be in good shape	<ul><li>c) give us energy for a short period</li></ul>
5.	Using too much food rich in ca	rbohydrates makes us	
a)	overweight	b) sad	c) healthy.
6	are especially bad for us.		
a)	Chips	b) Trans fats	c) Coca cola

### **SPEAKING** Discuss the questions in pairs/groups.

- 1. Have you ever thought about your eating habits? Why/Why not?
- 2. Choose the things you regularly do. Add your own examples.
- a Include fruit and vegetables, whole grains, lean proteins, fish, nuts and water in your diet.
- b Avoid processed, refined and fast food.
- C Limit caffeine intake.
- d Stay away from anything that says "sugar-free" since it contains the ingredient aspartame.
- e Read food labels carefully and watch for "trans" and "saturated" fat.
- f Reduce your salt intake by eating more fresh produce and less freezer foods.

# 7 EINDIVIDUAL WORK Ask different age groups in your community about their eating habits and present to the class what preferred food categories different age groups have.

*Example:* Babies usually eat dairy products. But their parents also give them fruit and vegetables for vitamins.

- · Teenagers ...
- Adults ...

• Older people ...

8

**SPEAKING** 

Work in pairs/ groups.

Work with a partner and discuss what a healthy diet should consist of.

- Match the name of the food groups (1-6) with the corresponding picture (a-f).
- 1) Fats, oils and sweets
- 2) Meat and beans
- 3) Fruit

d 4) Grains

- 5) Vegetables
- 6) Dairy products

a



b



С



<del>d</del>



е



f





#### Read the descriptions and write the names of the food groups (1-6).

- 1) Fats, oils, and sweets In this group, you'll find foods like butter, oils, and nuts. They provide healthy fats that our bodies need, but it's important not to eat too much of them. These foods are high in calories due to the amount of fat or sugar they contain. They do not give you many vitamins or minerals. You should eat very little of the foods in this group.
- 2) This food group includes foods like bread, rice, and pasta. They are great sources of energy and provide carbohydrates for our bodies.
- 3) In this food group, you'll find items like chicken, fish, and beans. They are excellent sources of protein, which helps us grow and stay strong.
- These foods are colorful and delicious! They include things like apples, carrots, and broccoli. They are packed with vitamins and minerals and help keep us healthy.
- This food group is all about products like milk, cheese, and yogurt. They are rich in calcium, which is good for our bones and teeth.
- 6) Treats like candies, cookies, and sugary drinks belong to this group. While they can be tasty, it's essential to enjoy them in small amounts because they are high in sugar.

**SPEAKING** Work in pairs/groups.

#### Read the statements again and say why you agree or disagree with them. Add your own ideas.

- 1. Energy Foods, like bread, rice, and pasta mainly provide carbohydrates for our bodies and are good sources of energy.
- 2. Foods like apples, carrots, and broccoli are colorful and are an important part of a balanced
- 3. Foods such as chicken, fish, and beans are rich in calcium, which benefits our bones and teeth.
- 4. Dairy products, such as milk, cheese, and yogurt are generally excellent sources of protein, which is important for our bodies.
- 5. Treats like candies, cookies, and sugary drinks can be enjoyed in large quantities as they are not high in sugar and aren't harmful to our health.
- 6. Fats and Oils, like butter, oils, and nuts provide fats that our bodies need, but it's essential not to consume them too much.



12 INDIVIDUAL WORK Surf the internet and find eating recommendations for teenagers. Then, create a list of practical tips to share with your peers to help them make better food choices and develop healthy eating habits.

#### Example:

- Eat more fruit and veggies for good health.
- Don't eat too many sweets; they're okay once in a while.
- Listen to your body; eat when you're hungry.

#### Unit 2.6

### **English in Use**

I can use linking words to connect ideas when discussing topics related to food and famous chefs.





**SPEAKING** 

Work in pairs /groups.

Choose any five qualities from the box which in your opinion describe a good chef. Explain why.

Willingness to Learn Ability to Skilfully Multitask Genuine Passion Creativity
Organisation Time Management Teamwork Leadership Skills

### 2 Match the words (1-6) with their definitions (a-f).

- 1. <u>f</u> charisma
- 2. fiery tempered
- 3. restaurateur
- 4. to be appointed
- 5. to be featured
- 6. throughout

- a) a person who owns and manages a restaurant
- b) to be chosen for a particular job
- c) easily made angry
- d) to be shown, for example in a newspaper article or on TV
- e) during the whole period of time of something
- f) a natural ability to attract and interest other people and make them admire you



Read the information about the most famous chefs in the world based on the number of Google searches. Point out one similarity and one difference between these people.



Gordon Ramsay is the most ultra-famous chef and TV personality. He is probably the most well-known celebrity chef ever **because** his career includes a total of 16 Michelin stars\*, numerous other awards, **and** a long list of popular TV shows, including *Hell's Kitchen, MasterChef US*, and *Kitchen Nightmares*.

Ramsay is well-known for his cooking talent, his on-screen charisma, and his fiery temper. He was appointed Officer of the Order of the British Empire in 2006 by Queen Elizabeth II, he has a black belt in karate, and he loves cycling and fitness. **Moreover**, he's even competed in several Ironman events.



Guy Fieri, an Emmy-award-winning American restaurateur, is one of the most beloved TV personalities. He's appeared in various cooking programs on the Food Network, such as *Guy's Big Bite*, *Diners*, *Drive-Ins and Dives*, and *Minute to Win It*. **Besides** his television work, Fieri has written several cookbooks. He has made quite a name for himself. **On the one hand**, he owns more than 70 restaurants and 14 brands. **On the other hand**, a new three-year, \$80 million contract with the Food Network signed in 2021 makes him the highest-paid chef on cable television.

<sup>\*</sup>Michelin Star is the highest honor within the international culinary industry; the so-called "Oscar of the culinary world".



Italian-American chef Giada De Laurentiis is the most popular female chef in the world. Born in Rome, Italy, De Laurentiis grew up in Los Angeles and got her start in the cooking industry by studying at Le Cordon Bleu in Paris. Throughout her career, De Laurentiis has been featured on various Food Network shows, **such as** Chefography, Behind the Bash, and Giada's Weekend Getaways.

**Consequently**, her outstanding TV work earned her three Daytime Emmy awards. She is **also** the author of several cookbooks, **including** *Everyday Italian Recipes*. **Therefore**, Giada De Laurentiis has had a highly successful career in both television and cooking.

Adapted from: https://www.chefspencil.com/most

4	Read the inforn space. Who	nation again and v	write the name of the o	hef in the blank
1.	is the highest-paid	d chef on cable televi	sion?	
2.	has been awarded	Michelin stars?		
3.	was born in one co	ountry, grew up in an	other and got a start in the	e cooking industry in a
4.	has achievements	in spheres other than	n culinary?	
5	has written severa	al cookbooks but doe	esn't own any restaurants o	or brands?
6.	has skills and inte	rests beyond just coo	oking?	
5	Read the inform word	nation in Activity	3 again and decide wh	ich highlighted
ado	ds information <u>and</u> ,		gives a result	
giv	es a reason		contrasts ideas	_
Lin The	ey can be used to giv ernatives ( <b>but, howe</b>	e more information (	o between sentences or par and, also, as well as, too d, on the other hand, etc.) consequently), etc.	, moreover, etc.), give
6	Fill in and, becamoreover.	use, so, therefore	e, on the one hand, on t	the other hand,
1.	Fruit and vegetables	are rich in fiber, <u>mc</u>	<u>reover</u> , they are very tasty	7.
2.	Chefs are the happie	est people the	ey prepare and eat the tast	iest food in the world.
3.	Helen wants to be fi	t,she must ke	eep a diet.	
4.	Eat a variety of food	l your diet wi	ll be balanced.	
5.	Takeaway food, cake be eaten from time t		drinks are unhealthy food	they should only
6	cho wante to	he in good shape	she eats food and drinl	ze rich in carbe avary day

### 7 SPEAKING Discuss the questions in pairs/groups.

- 1. Do you watch any food, cooking, or restaurant television shows on TV? Why/Why not?
- 2. What do you think about a Chef's job? Explain.
- 3. What dish made by your favorite chef or by your mom would you recommend a foreigner to try?

8 📝

INDIVIDUAL WORK Find out and present some interesting facts about famous Armenian chefs. Use linking words to speak in connected and structured paragraphs.

#### SELF-ASSESSMENT

Which box accurately describes your skills?					
Competencies	I can do without mistakes and help my peers.	I make some mistakes but they are not serious.	I may need some help.	I cannot do it.	
Describe and categorize key nutrients in food, recognize, and define food groups.					
Use linking words to connect ideas.					
Discuss topics related to food and famous chefs.					

### Unit 2.7

### Writing

I can write a recipe for a traditional dish in my country.



SPEAKING	Discuss the question	ons in pairs /groups	<b>5.</b>
<ol> <li>Have you ever cooked a di</li> <li>Do you have a family recip</li> </ol>		•	?
2 Which of the following	ng are components o	f a recipe? Choose a	all that apply.
a List of Ingredients	d	Amount of the Ingre	edients
b Recipe Name	е	Preparation Instruc	tions
c Personal information	f	Cooking temperatur	re
an extrac	the prompts on how ct, write the order of t ents of the recipe it do	the component (1-5	
Title	Ingredients	Introduction	on 🔘
Getting ready	Instructions	$\bar{\Box}$	
used by t	the prompts again and the speaker when discents may be repeated.	cussing a recipe. So	
<ol> <li>show your personal relations.</li> <li>use specific cooking/baking.</li> <li>tell about the importance.</li> <li>use abbreviations.</li> <li>write the exact measurement.</li> <li>think of something fun an exact measurement.</li> </ol>	ng times and temperatur of the dish and the occas ents of the ingredients _	es ion it can be cooked/b	aked on
5 Read the following re	ecipes and add the m	issing ingredients.	
	Summer salad Ingredients: tomato,, oil	, greens,, spices	, oil.



#### Fried eggs

#### **Ingredients:**

eggs, \_\_\_\_, salt.



#### Pizza

#### **Ingredients:**

dough, tomato sauce, \_\_\_\_, olives, \_\_\_\_

- 6 Add more ingredients according to your taste in Activity 5.
- 7 E INDIVIDUAL WORK Write a list of ingredients of a traditional dish from a different culture.
- SPEAKING Discuss the questions in pairs /groups.
- 1. What are the most common ingredients in Armenian cuisine? Why?
- 2. What are your favorite ingredients? Why?
- Match the words (1-6) with their definitions (a-f).
- 1. *c* stock
- 2. mustard
- 3. thyme
- 4. puff pastry
- 5. celery
- 6. to season

- a) to improve the flavor of food by adding salt, herbs, or spices
- b) pastry with a lot of thin layers that becomes larger when baked
- c) water with added flavor of meat, fish, etc.
- d) a thick yellow sauce that tastes spicy and is usually eaten with meat
- e) a herb used in cooking
- f) a vegetable with long, green stems that can be eaten raw or cooked

## Read the recipe for Chicken Pot Pie and write the names of its components.

#### **Chicken Pot Pie**



Enjoy this chicken pot pie for an easy dinner. A family favorite, it can be made ahead of time and even frozen for another day to make mealtimes easy. 2 tbsp vegetable oil 8-10 skinless, boneless chicken thighs (about 1kg) 2 onions, finely chopped

2 celery sticks, finely chopped

2 carrots, finely chopped 50g butter

50g plain flour 500ml milk

1 chicken stock cube

1 tbsp mustard

small bunch of thyme, or use

1 tsp dried thyme

1 egg, beaten

375g sheet ready-rolled puff pastry

- Heat 1 tablespoon of vegetable oil in a frying pan over high heat. Brown the chicken pieces on both sides, season, and set aside.
- Reduce the heat to medium. Fry onions, celery, and carrots for 8-10 minutes, then transfer to the chicken's bowl.
- Melt butter in the pan and mix in flour to create a golden paste. Add a little milk and stir until the sause becomes smooth.
- Break a stock cube into the sauce, add 250ml of water, and bring to a gentle simmer. Return the chicken and vegetables to the pan, add mustard and thyme, season, and simmer with a lid for 15-20 minutes.
- Preheat the oven to 200°C if baking immediately. Tear the chicken into bite-sized pieces using two forks.
- Transfer the filling to a pie dish, cover with pastry, and bake for 35-40 minutes until golden brown and bubbling.

## **11** Complete the recipe Meatball with Spaghetti with the words given: cook, add, *heat*, cook, pour, boil, and serve.

the meatballs until they're brown and cooked through on all sides, which takes about 10-12 minutes. Take them out of the pan.

In the same pan, 3.\_\_\_\_\_ chopped onion and garlic. 4.\_\_\_\_ for a few minutes until they become soft and smell good.

5.\_\_\_\_\_ in the crushed tomatoes and add dried basil, dried oregano, salt, and pepper. Let the sauce simmer for about 15-20 minutes.

While the sauce simmers, 6.\_\_\_\_\_ the spaghetti in a big pot of salted, boiling water following the package instructions.

When the sauce is ready, put the cooked meatballs in it and let them simmer together for a few minutes.

1. Heat vegetable oil in a large frying pan over medium heat. 2.

7.\_\_\_\_\_the meatballs and sauce over the cooked spaghetti. Top with fresh basil leaves and grated Parmesan cheese for extra flavor. Enjoy!



12



**SPEAKING** 

Work in pairs/groups.

Work with a partner to draft a recipe of one of your favorite dishes and present it to the class.

**13** 



INDIVIDUAL WORK Use Activity 11 as a model and write a detailed recipe for your favorite dish from Armenian or international cuisine. Be sure to make the recipe clear and easy to follow for someone who wants to recreate the dish.

### **Speaking**





#### SPEAKING

#### Discuss the questions in pairs/groups.

- When was the last time you or your family member reserved a table in a restaurant? Give details.
- 2. On what occasions do we have to reserve a table? Explain.
- 2 (4)) 2.5

Listen to the conversation between a customer and a café manager. Decide what the problem is and how it is resolved.

- Match the As with the Bs and read the conversation.
- 1. A: This is Sherep Restaurant. e
- 2. A: Can you tell me what night you will be coming?
- 3. A: Let me check. What time will you be dining with us?
- 4. A: How many guests will be at your party?
- 5. **A:** Please just give me your name, and we will have a table for you at 7:00 on Wednesday!
- 6. **A:** Thank you, Mr. Petrosyan, see you this Tuesday at 7:00.

- a) **B:** Our first choice would be 7:00, or perhaps 7:30.
- b) **B:** Great! My last name is Petrosyan.
- c) B: Four of us will be coming.
- d) **B:** I look forward to having dinner at your restaurant. Thank you for your help.
- e) B: Hello, I need to make a dinner reservation.
- f) B: We will be coming to your restaurant on Wednesday night. Do you have any tables available on that day?

#### **Table Reservation at a Restaurant**

#### **Reservation Request:**

"I'd like to book a table for 7 pm tonight under the name (name)."

#### **Cancellation Request:**

"I want to cancel my reservation for tonight under the name (name)."

#### **Number of Guests:**

"I'd like to book for 23 people. My name is (name)."

#### Menu Inquiry:

"Can I have the menu, please?"

#### Non-Smoking Preference:

"I prefer a non-smoking table, please."

#### **Seating Preference:**

"We'd like a window table if available."

#### **Availability Check:**

"Do you have tables this afternoon? What about tomorrow for 50 people?"



- a) Follow the instructions below to make a table reservation at a restaurant. Use the expressions for reserving a table and Activity 3 as a model.
- b) Work with a partner and act it out.

#### Example:

**Student A:** You are planning to reserve a table for 5 people today at 7 p.m. at your favorite restaurant. First, check availability. Also, further specify where you would like to sit: inside or outside, in a smoking or non-smoking area, especially if you would like a particular table.

**Student B:** You are answering confidently and politely the customer's questions, checking availability. If the answer is no, tell the customer your earliest availability.



INDIVIDUAL WORK In pairs, prepare a conversation where you have to make a reservation for a special occasion. Ask if you could reserve their biggest hall and if you have to make extra payment. Mention the number of guests you plan to accommodate and the preferred reservation time.

#### SELF-ASSESSMENT

Which	Which box accurately describes your skills?					
Competencies	I can do without mistakes and help my peers.	I make some mistakes but they are not serious.	I may need some help.	I cannot do it.		
Write a list of ingredients of a traditional dish from a different culture.						
Write a recipe for a traditional dish in my country.						
Make reservations at a restaurant for different occasions.						

#### **VALUES AND CULTURE**

Read the statements below and explain why you agree or disagree with them. Give specific examples of how and why these statements may be true or false.

- Bread holds symbolic importance in Armenian culture and cuisine.
- Special occasions are marked with unique Armenian dishes.
- Learning to cook Armenian dishes is a tradition passed from elders to younger generations.
- Communal dining and hospitality are central to Armenian culture.
- Armenians love eating and sharing food.
- Armenian cuisine values fresh, seasonal ingredients.
- Preservation techniques are a part of Armenian cuisine.

#### **Unit Review**

#### **VOCABULARY**

Complete the words in the sentences. The first letter of each word is given
---

<ul> <li>4. Lisa always prefers t food when she has no time to cook.</li> <li>5. Mix all the i s and cook for 20 minutes.</li> <li>6. Add red wine v to the salad and season to taste.</li> </ul>	
Complete the conversation using the expressions in the box.  main course  Just the bill  Can I help y	ou?
have my glasses I'd like a glass of Coke some lunch	
Waiter: Hello, <u>Can I help you?</u> Customer: Yes, I'd like to have  Waiter: Would you like a starter? Customer: Yes, I'd like a bowl of chicken soup, please. Waiter: And what would you like for a  Waiter: And what would you like for a  Customer: I'd like a grilled cheese sandwich. Waiter: Would you like anything to drink?  Customer: Yes,, please.  Waiter: Can I bring you anything else?  Customer: No thank you  Waiter: Certainly.  Customer: I don't How much is the lunch?  Waiter: That's \$6.75.  Customer: Here you are. Thank you very much is the lunch?  Waiter: That's \$6.75.  Customer: Here you are. Thank you very much is the lunch?  Waiter: That's \$6.75.  Customer: Have a good day.  Customer: Thank you, the same to you.	<b>.•</b>

#### **GRAMMAR**

# Complete the sentences using the verbs in the parentheses in the future simple or future continuous tense forms.

1.	Tomorrow evening, I (to cook) <u>will be cooking</u> a delicious Italian pasta dish.
2.	For the main course, I (to enjoy) sushi .
3.	I am sure she (to bake) a cake for the party next Saturday.
4.	At 7 pm tonight, I (to have) dinner at my favorite restaurant.
5.	At this time tomorrow, I (to write) a food blog post.
6.	Saturday evening my mother (to prepare) a special seafood dinner.

#### READING



### Read the text and choose the correct option to continue the statements.

There are not many nations that can say their national dish has become an international phenomenon. Italy has two such dishes, pasta and, of course, pizza. Both are famous all over the world, and both are part of the history of Italian food.

In America pizza usually falls into two categories: thick and cheesy Chicago style or thin and more traditional New York pizza. In Italy pizza also falls into two distinct categories: Italian pizza and pizza like in the rest of the world. It might seem silly considering the basic ingredients, but one taste of a true Italian pizza and that's it. You will never feel the same about this simple and delicious food again.

Pizza in its most basic form is a seasoned flatbread that has a long history in the Mediterranean. Several cultures including the Greeks and Phoenicians ate flatbread made from flour and water. The **dough** would be cooked by placing it on a hot stone and then seasoning with herbs. The Greeks called this early pizza plankuntos and it was basically used as an edible plate when eating stews or thick broth. It was not yet what we would call pizza today but it was very much like modern focaccia. These early pizzas were eaten from Rome to Egypt.

The introduction of tomatoes to Italian cuisine in the 18th and early 19th centuries finally gave us the true modern Italian pizza. Even though tomatoes reached Italy by the 1530's, it was widely thought that they were poisonous and were grown only for decoration. However, the innovative (and probably starving) peasants of Naples started using the "deadly" fruit in many of their foods, including their early pizzas.

Adapted from: https://eslholidaylessons.com/08/friendship\_day.html

- 1. Which national Italian dish is NOT famous all over the world.
  - a) Pasta.
  - b) Pizza.
  - c) Risotto.
- 2. In America pizza is usually
  - a) American or Italian.
  - b) thick or thin.
  - c) New York or Chicago style
- 3. In Italy pizza is usually
  - a) Italian and American.
  - b) Italian and the others'.
  - c) cheesy and traditional.

- 4. The word **dough** in the 3rd paragraph may best be replaced by
  - a) mashed vegetables
  - b) a mixture of flour and liquid
  - c) meat or chicken
- 5. The early pizza could be used as
  - a) a plate which could be eaten.
  - b) a plate for salads.
  - c) a plate for herbs.
- 6. In the sixteenth century Italians thought
  - a) tomatoes were expensive.
  - b) tomatoes were tasty in pizza.
  - c) tomatoes couldn't be eaten.

#### **SPEAKING**





**SPEAKING** 

Work in pairs/groups.

Tell your partner about your favorite restaurant, and explain why you like it and when you usually go there.

#### WORD LIST

#### VOCABULARY

achieve /əˈtʃiːv/ aggressive /əˈgresɪv/ ambitious /æm'bıʃəs/ annoyed /ə'nɔɪd/ arrogant / 'ærəgənt/ biology /bar'alədzi/ caring /'kerin/ cheerful /'tʃɪr.fəl/ concept /'ka:n.sept/ cruel /ˈkruəl/ determined /di'ta:mind/ dissatisfied /dis'sætəs,faid/ generous /ˈdʒɛnərəs/ illegal /r'ligl/ impatient /im'pei[nt/ insecure /ˌɪn.səˈkjʊr/ irresponsible /ˌɪrɪˈspansəbl/ intolerant /in'talərənt/ jealous /'dzeləs/ legal /'ligl/ loyal /'ligl/ mean /mi:n/ modest /'ma:dist/ patient /'per[nt/ quality /'kwaləti/ quiet /'kwarət/ relaxed /rɪˈlækst/ reliable /rɪˈlaɪəbl/ serious /ˈsɪriəs/ stressed /'strest/ supportive /sə'pɔrtiv/ self-confident / self ka:nfədənt/ talented /'tæləntəd/

#### **GRAMMAR**

tolerant /'talərənt/

actually /ˈæktʃəli/, /ˈækʃəli/ admire /ədˈmaɪər/ business /ˈbɪznəs/ completely /kəmˈplitli/ guess /ges/ jogging /ˈdʒagɪŋ/ rubbish /ˈrʌbɪʃ/ Russia /ˈrʌʃə/ sightseeing /ˈsaɪtˌsiɪŋ/ stadium /ˈsteɪdiəm/ vacation /veɪˈkeɪʃn/

#### LISTENING

adventurous /əd'vɛntʃərəs/ amazed /ə'meɪzd/ anniversary /ˌænə'vərsəri/ celebrate /ˈsɛləˌbreɪt/ conversation /ˌkanvərˈseɪʃn/ exchange /ɪks'tʃeɪndʒ/ human /ˈhjuːmən/ optimistic /ˌaptəˈmɪstɪk/ perfect /ˈpərfikt/ predictable /prɪˈdɪktəbl/ swap /swap/

#### READING

accept /ək'sept/ admit /əd'mıt/ adolescence /ˌædəˈlesəns/ advantage /əd'væntid3/ century /'sent[əri/ constantly /'ka:nstəntli/ correct /kəˈrekt/ count on /kaunt on/ define /dɪˈfaɪn/ develop /di'veləp/ empower /im'pauər/ essential /1'senfl/ establish /ɪˈstæblɪʃ/ forgive /fə'gɪv/ gossip /ˈgɑsəp/ however / hau'eva/ hurt /h3:t/ identity /ar'dentəti/ include /in'klud/ issue /'ıʃu/ kindergarten /ˈkɪndəˌgɑːrtən/ profile /'proufail/ quantity /'kwantəti/ reality /riˈæləti/ regular /ˈregjələ// secret /'sikrət/ self- esteem / selfr'sti:m/ spread /spred/ technology /tɛkˈnɑlədʒi/ typical /'tɪpɪkl/ value /'vælju:/ virtual /'v3:t[uəl/ worry /'wəri/ youth /ju:θ/

#### **GRAMMAR**

accident /'æksədənt/
alarm /ə'lɑ:rm/
chance /tʃæns/
especially /ɪ'spɛʃəli/
fail the exam /feɪl ði ɪg'zæm /
gym /dʒɪm/
law /lɑ:/
lottery /'lɑṭəri/
particular /pə'tɪkjələ/
productive /prə'dʌk.tɪv/

#### **ENGLISH IN USE**

energy /'enadʒi/ government project /'gʌvənmənt/ presentation /ˌprezən'teɪʃən/

#### WRITING

abbreviation /əˌbriːvi'eɪʃən/
Chemistry /ˈkeməstri/
emoticon /ɪˈmouţə.kɑːn/
empathy /ˈempəθi/
experiment /ɪkˈsperəmənt/
familiarity /fəˌmɪli'erəţi/
German /ˈdʒɜːmən/
ICT /ˌaɪ.siːˈtiː/
intelligent /ɪnˈtelədʒənt/
subject /ˈsʌbdʒekt/

#### **SPEAKING**

psychologist /sai'ka:lədʒist/

#### **UNIT REVIEW**

dough /dou/ edible /'ɛdəbl/ flour /'flauər/ focaccia /fou'kɑtʃə innovative /'ɪnəˌveɪt̞ɪv/ Mediterranean / ˌmɛdətə'reɪniən/

https://www.oxfordlearnersdictionaries.com/definition/american english

#### **UNIT 3**

### AROUND THE WORLD

Unit 3.1

### **Vocabulary**

I can identify the types of travel and tourism and state the reasons for traveling.

1 SPEAKING

Discuss the questions in pairs/groups.

- 1. What types of travel do you know? Explain.
- 2. Have you ever gone on a long journey by car/bus/train, or other mode of transportation? Explain.
- 2 Complete the questions with the words given in the box and then ask your partner these questions.

de	stinations	package	homesick	transportat	ion accommodati	on <i>overseas</i>
1.	If you haven't	t been <u>overse</u>	as, which cou	antry would yo	ou most like to visit?	
2.	What are the	most popular	for pe	eople from you	ır country?	
3.	What is the lo	ongest time yo	ou have been	away from hon	ne? Did you feel	_?
4.	What forms o	of do y	ou prefer to u	se when you t	ravel?	
5.	What kind of	do yo	u choose to st	ay in when yo	u go somewhere?	
6.	Do you like _	holiday	s when every	thing is arrang	ged for you? Why/Why	not?
3	<b>◄ 3.1</b>	Listen an	d mark the	stressed syl	lable in each word	•
Ех	ample: des-ti-	<b>NA</b> -tion /ˌdes	tı'neɪʃn/			
pa	ckage	homesick	transp	ortation	accommodation	overseas
4	Label the	definitions	<b>5.</b>			
		ravel				
	is the m relatively dist				planes, boats, trains, e	tc.) between
2.	is travel	ling for recrea	ational, leisure	e or business p	urposes	
	B 1.1 '		-1	· · · · · · · · · · · · · · · · · · ·		1 01-4-

## Read the information about the different types of tourism and travel. Complete the table with the correct type of tourism and travel for each person.

#### **Types of Tourism**

**Domestic Tourism** - Taking Holidays and trips in your own country. An example of domestic tourism for Armenia residents would be, a family from Yerevan taking a short break to the mountain resort of Tsakhkadzor.

**Inbound Tourism** - Visitors from overseas coming into the country. Generally, this refers to the people from different countries travelling to your country, for instance, a tourist coming from the USA to Armenia.

Outbound Tourism - Traveling to a different country for a visit or a holiday. Generally, this refers to traveling out of the country. For example, you are an outbound tourist from Armenia if you go to Georgia on holiday.

### **Types of Travel**

**Leisure Travel** - includes travel for holidays, cultural events, recreation sports.

Business Travel - includes travel for business reasons such as meetings, conferences and exhibitions; usually business travelers' expenses pay their company.

Visiting Friends and Relatives (VFR) - includes travel for the purpose of meeting friends and relatives, either within your own country or abroad.

Adapted from https://www.henleycol.ac.uk/media/2960/travel-and-tourism.pdf

	Type of Tourism	Type of Travel
Aram is going on Holiday to Sevan. He lives in Vanadzor.	Domestic tourism	Leisure travel
Anahit and Armen are going to Tbilisi for a weekend break. They live in Yerevan.		
Mary is a sales director for an Armenian company. She is going to a sales conference in Russia.		
The Ayvazyan family are going on holiday to Disneyland, Paris.		
Tigran lives in Gyumri. He is going to visit his father in Ashtarak every Christmas.		
Mary is visiting Armenia from Russia to take a language course.		
Marianne is taking a holiday in Armenia. She lives in Italy.		





**SPEAKING** 

Work in pairs/groups.

Choose a type of tourism (Domestic/Inbound/Outbound) and a type of travel (Leisure/ Business/Visiting friends or relatives) that you would like to plan in the near future. Tell vourpartner about it.

Example: I would like to go on a tour around Europe next summer and see its famous sights. I want to visit Germany to see Berlin's Brandenburg Gate, Italy to see the Colosseum, France to see the Eiffel Tower, and the United Kingdom to see Stonehenge. Also, I will be happy to visit my friends who live in Italy. I haven't seen them for two years, and I think it will be fun to see them again. What about you?





**INDIVIDUAL WORK** Imagine you are going anywhere in the world and you can do anything you want. Write a paragraph describing this imaginary trip. Remember to include information such as:

- where you go
- how you get there
- who you are with

- what fun things you do on your imaginary trip
- how it makes you feel

### Grammar

I can use modals of certainty and probability when speaking about my travel plans.



1 %

#### **SPEAKING**

#### Discuss the questions in pairs/groups.

- 1. What differences and/or similarities can you find in the pictures below? Explain.
- 2. Which places in these photos would you be interested in traveling to? Why?







2

**◄**® 3.2

Listen to the conversation between two friends and decide what they plan to do on the weekend.

## DEFINITELY AND PROBABLY COME **AFTER** WILL

I **will definitely** borrow a large tent. We **will probably** leave on Friday.

## DEFINITELY AND PROBABLY COME **BEFORE** WON'T

I **definitely won't** buy a new sleeping bag. We **probably won't** go far from the campsite.

#### 3.2 Listen t

#### Listen to the conversation again and decide:

- where they usually go,
- what they decide to try this time,
- where they are going to get a tent,
- whether they have sleeping bags,
- what they are planning to bring with them,
- who they are going to invite.

### Match the sentences with the degrees of certainty they express.

1. <u>b</u> very sure

a) I think I will probably leave on Friday, after work.
 We probably won't want to go far from the campsite.

2. almost sure

b) I will definitely be able to borrow a large tent from my friend. I know he has. I definitely won't buy a new sleeping bag; I will borrow one.

3. not sure

We may try something different this time.
 We might be able to invite all of our friends.
 All of them may/might not be able to make it.

### Write may, might, or the correct form of will+definitely/probably.

1.	She <u>probably wort go</u> to vehice next month. (not, probably)
2.	They stay at home. (definitely)
3.	Alex have a meeting tomorrow. (probably)
4.	My friend and I go to the park. We don't like many people. (not, probably)
5.	Nick's family travel abroad for the summer vacation. (not, definitely)
6.	On Sunday it be sunny and we can spend a nice time in the mountains. (definitely)
6	Paraphrase the following sentences using the corresponding modal verb or adverb to express different degrees of certainty.
1.	I am very sure that <i>I will</i> book a direct flight for our journey.
	I <u>will definitely</u> book a direct flight for our journey.
2.	I <u>will definitely</u> book a direct flight for our journey.  I am almost sure that I won't forget to pack a first aid kit.  I forget to pack a first aid kit.
	I am almost sure that I won't forget to pack a first aid kit.
3. 4.	I am almost sure that I won't forget to pack a first aid kit.  I forget to pack a first aid kit.  I am not sure if I will book our accommodations well in advance.





I \_\_\_\_\_ explore the historical sites in the city.

I explore local markets during our trip.

6. I am almost sure that I will explore local markets during our trip.

**SPEAKING** Work in pairs/groups.

Talk to your partner. Think of 5 possible changes in the way people will travel in the future. Ask your partner about those changes. Use modal verbs (might and may) and adverbs (probably and definitely) in your answers.

#### Example:

S1: Do you think we'll have self-driving cars for our road trips in the next decade? S2: Yes, definitely. / Yes, probably. /Maybe. /No, probably not. /No, definitely not.



**INDIVIDUAL WORK** Imagine your future travel adventures using a special map. Write a short paragraph about the places (jungles, Mars, underwater cities, etc.) you will probably/will definitely/ might/ may visit.

Example: One day, I will definitely go to a green jungle. It might have big trees, colorful birds and funny monkeys running around. After that, I may visit Mars, the red planet. It will probably be very different, with rocky ground and maybe aliens! Then I may explore an underwater city. Imagine colorful fish swimming around tall buildings under the sea. These adventures will definitely be amazing.

### 9 SPEAKING

#### Discuss the questions in pairs/groups.

- 1. Do you like to plan everything in advance before you travel? Why/Why not?
- 2. Do you know anyone who prefers to go on trips without planning ahead? Why do you think they prefer this?

### 

Listen to the conversation and choose the correct option in the statements below.

- 1. Eric is sure/is not sure/feels it is not true that the person knocking at the door is Mike.
- 2. Jane is sure/is not sure/feels it is not true that it is Mike because Eric called him five minutes ago.
- 3. Then Eric says that he is sure/thinks it is possible/feels it is not true that it is Jane's sister.
- 4. Jane is *sure/is not sure/feels it is not true* that it is her sister as she is out of town.
- 5. Eric finally suggests opening the door because he is *sure/is not sure/feels it is not true* that it is important for their travel arrangements.

### 1 1 Match the two halves of the rule.

- 1. We use **must**
- 2. We use **can't**
- 3. We use **may**, **might**, and **could**
- a) when we are **not sure** about something, but we think it **is possible**.
- b) when we feel **sure** about something because there is some kind of **evidence**.
- c) when we feel sure something is not true.

#### **Grammar Reference**

We use modal verbs of certainty and probability to show how sure we are about the present and future possibility.

We use *must* when we feel sure that something is true or it's the only realistic possibility.

(E.g. You have been working all day. You **must** be very tired.)

We use *can't* when we feel sure that something is not possible.

(E.g. You have been sleeping all day. You **can't** be tired.)

We use *could*, *may* or *might* to say that we think something is possible but we're not sure.

(E.g. They *may/might/could* win the match. They are quite good but so is the other team.)



MUST COULD MAY MIGHT





Adapted from: https://medium.com/@gmbley/modal-verbs-levels-of-certainty-ba14047dd134

### Fill in the blanks with the correct modal verbs of certainty (must/can't).

- 1. If he drives a fancy sports car, he <u>must</u> be quite rich. 2. What an amazing trip! You have some incredible photos. 3. She \_\_\_\_\_ be our tour guide! She looks about twelve! 4. He\_\_\_\_\_ live near here because he always walks to work. 5. It \_\_\_\_\_ be far now. We've been driving for hours. 6. She's not here yet. She \_\_\_\_\_ be stuck in traffic- she's never late!
- Look at the photos below. Describe them using the following modal verbs: could be/ might be/ can't be/must be.

Example: The people in picture 1 must be tourists because they are holding a city map in their hands.











SPEAKING

Work in pairs/groups.

Talk about a specific time in history or the future, for example ancient times, the Middle Ages, or a century from now, Explain how people lived or will live and how they traveled or will travel during that time. Ask your peers to guess which period of time you talk about.

Example:

Student A: High-speed trains and tube systems connect cities at incredible speeds.

Student B: I think it could become possible in the 22nd century.

Student A: That's true. Thank you.

15 INDIVIDUAL WORK You are planning a three-day trip to one of the regions in Armonia (Lori China) of the regions in Armenia (Lori, Shirak, Syunik, etc.) with your parents. Say what you may, might, could, must, can't do there.

Example: We must visit a famous historical site in the chosen region on the first day. We may visit a museum to learn more about the region's history and culture. I might bring my camera to take photos of great moments. We might explore local markets for unique souvenirs. We can't go swimming though because it's very cold up in the mountains.

#### **SELF-ASSESSMENT**

Which box accurately describes your skills?					
Competencies	I can do without mistakes and help my peers.	I make some mistakes but they are not serious.	I may need some help.	I cannot do it.	
Identify the types of travel and tourism and state the reasons for traveling.					
Use modals of certainty and probability when speaking about my travel plans.					

#### Unit 3.3

### Listening

I can identify key information when listening to people talk about dream vacations and discuss my travel preferences.







#### **SPEAKING**

#### Discuss the questions in pairs/groups.

- 1. What kind of travel activities did you do in the past? Explain.
- 2. What kind of travel activities would you like to do in the future (e.g. swimming in the sea, skiing, visiting museums, etc.)? Explain.

### 2 Choose the option that best substitutes the word in bold.

- I have always wanted to rent a boat and sail in a place where there is nothing around.
  - a) buy a vehicle
  - b) choose a vehicle
  - c) pay to use a vehicle for a short period of time
- 2. It's important to escape from the **hustle** and bustle of the city.
  - a) noise and pollution
  - b) noise and activity
  - c) peace and quiet
- I'd also love to go on an around-theworld cruise.
  - a) a journey on a tiny boat, during which you explore several places
  - b) a journey on a large ship for pleasure, during which you visit several places
  - c) a journey on a large ship for business purposes, during which you visit a lot of places

- I always prefer an all-inclusive package where everything is taken care of for you.
  - a) including only breakfast
  - b) including everything
  - c) including three meals a day
- 5. I have so many places on my **bucket list**.
  - a) a list of things that a person would like to do in his/her life
  - b) a list of things that a person would not like to do in his/her life
  - c) a list of things that a person cannot do in his/her life
- 6. I like to travel to places away from the tourist **hotspots** and experience the real culture of the place.
  - a) an interesting and unknown place
  - b) a popular and exciting place
  - c) a mysterious and dangerous place

### 3 (4) 3.4

### Listen to Armen, Nairi, and Gayane, and choose the statement that summarizes their talk best.

- a) They talk about their wish list for the coming holiday.
- b) They talk about their dream vacations.
- c) They talk about their future summer vacations.

4 3.4

# Listen to Armen, Nairi, and Gayane again, and decide who would like to...

- 1. rent a boat and sail in a place where there is nothing around
- 2. enjoy visiting destinations that are not crowded with tourists
- 3. go on a round the world cruise
- 4. experience the real culture of the place
- 5. have an all-inclusive package
- 6. go to a place far from the busy and noisy city life
- <u>5</u>



Discuss the question in pairs/groups.

#### Which of the vacations listed below would you like to take? Explain your choice.

- A tour of historic sites in Europe
- A relaxing stay at a beach resort in Southeast Asia
- Going on a safari in Africa
- Mountain hiking in Armenia



INDIVIDUAL WORK Imagine you are planning your dream vacation. In a short paragraph (about 100 words), describe the destination, activities, and experiences you would like to have.

*Example:* My dream vacation is in a magical forest. I want to go to a place where the trees are so tall that they touch the sky. I could walk on paths covered with soft leaves and find hidden waterfalls. I'll probably find secret places and be able to understand the animals living there. I would love to make friends with them and talk to them in their language. At night, I'll look at the stars. I might find interesting shapes and imagine stories about them. It will be like stepping into a fairytale, full of adventures and surprises.

#### Unit 3.4

## Grammar

I can talk about my past travel experiences using used to and would.





### SPEAKING

Discuss the questions in pairs /groups.

- 1. Do you think people traveled more or less in the past? Explain.
- 2. What did people travel for in the past? Explain.
- 2 (4) 3.5 Listen to a conversation between two friends and answer the questions.
- 1. Where did Mr. Lewis usually travel?
- 2. How did Alex feel about travel before, and how does he feel about it now?
- 3. What does Mr. Lewis tell Alex about exploring far-off lands?

### **Grammar Reference**

#### USE/USED TO ...

- I used to take boat trips on the Amazon River very often.
- **Did** you **use to** travel much in the last two years?
- I **didn't use to watch** programs on travel experiences when I was 10 but now that sometimes I travel with my family, I find them quite interesting.

We use **used to + base form of the verb** to talk about past habits or actions that happened regularly in the past but do not happen any longer.

(e.g. He **used to go** on safaris but he doesn't go now.)

#### Used to + Verb

- (+) She used to watch TV programs about traveling.
- (?) Did he use to visit many countries?
- (-) They didn't use to go to school by bus.

Adapted from: https://dictionary.cambridge.org/grammar/british-grammar/used-to

to + the base form of the verb from the box.						
dream	go	read	take	not watch	have	
Well, let me sha	re a bit of m		ve traveled to ma	sted in stories about ex my fascinating places.		
Alex: Wow! Mr.	Lewis, (1) <u>d</u>	<u>lid</u> you <u>use to go</u>	on exciting expe	editions like Marco Pol	o?	
<b>Mr. Lewis:</b> No, I What about you		nat. But I (2) you		the Amazon River quitentures?	e often.	

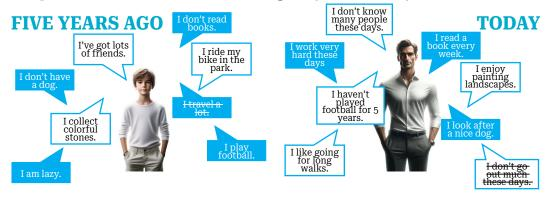
(a) 3.5 Listen to the conversation again and fill in the blanks with used

Alex: No, I didn't. I (4) \_\_\_\_\_ even \_\_\_\_\_TV programs about traveling but now they are my favorite programs. Also, I (5) \_\_\_\_\_ books about famous adventurers, and I (6) \_\_\_\_\_ about exploring far-off lands. I hope one day my dream will come true.

**Mr.Lewis:** Well, Alex, keep dreaming and learning from various explorers. You never know where your curiosity might take you. Who knows, maybe you'll have your own exciting stories to share one day!

- 4 3.5 Listen to the conversation again and check.
- Look at Ted's present and past experiences and write sentences about what Ted said five years ago compared to what he says today. Use *used to/didn't use to* in the first part of your sentence.

Example: He **used to** travel a lot, but he doesn't go away much these days.





# Work with a partner and tell him/her about your past experiences using Activity 5 as an example.

*Example:* I used to read adventure stories more but now I read more scientific articles for my lessons.

I did not use to think about traveling because I did not know much about the world.



INDIVIDUAL WORK Interview your parents, friends, or neighbors to explore their past travel destinations/ preferences. Ask about the activities they used to/didn't use to do while traveling. Record the details.

*Example*: My grandparents used to visit interesting places and try local food when they traveled.

They didn't use to book guided tours or stay in luxurious hotels during their travels.

# SPEAKING Discuss the questions in pairs/groups.

- 1. Do you think everybody could afford to travel to other countries in the past? Explain.
- 2. How did people save their memories about their travels?

Listen to the article about travel in the past, choose the correct option. Then listen to the article again and check your answers.

- 1. Travel in the past <u>used</u>/ didn't use to be mostly for rich people.
- 2. Explorers would/wouldn't travel looking for treasure.
- 3. Adventurers would/wouldn't collect objects from around the world for selling them.
- 4. Everyone would/wouldn't choose to be an adventurer.
- 5. Riding horses, camels and elephants used/didn't use to be tiring and dangerous.
- 6. Floating on rafts and riverboats used/didn't use to be a fun and pleasant experience.

# 10 Read the grammar rules below and answer the questions.

Which sentences in Activity 9 describe past actions?	
Which sentences in Activity 9 describe past states?	

### **Grammar Reference**

Explorers **would travel** looking for treasure rather than discovering new lands.

Travel in the past **used to be** mostly for rich people.

We can use **used to + verb** or **would + verb** to talk about regular **past actions** that don't happen any more.

e.g. Explorers used to/would travel looking for treasure rather than discovering new lands.

We can use **used to + base form of the verb** (NOT <del>would+ verb</del>) to talk about *past states* that are no longer true. (Usually with stative verbs like *be*, *have*, *love*, etc.)

e.g. Travel in the past **used to be** mostly for rich people.

#### Would + Verb

- (+) Travelers would ride horses, camels, elephants and other animals.
- (?) Would they float on rafts and riverboats?
- (-) They wouldn't sail ships and yachts.

Adapted from: https://dictionary.cambridge.org/grammar/british-grammar/used-to

# Complete the statements with *used to* or *would*. Sometimes both can be correct.

1	In the 19th century, wealthy individuals $\underline{used\ to}/\underline{would}$ go on the Grand Tour to make their cultural knowledge richer.
2.	Explorers like Marco Polo meet people from different cultures and bring back tales of their journeys.
3.	Sailing across oceans be a risky journey for early sailors.
4.	Tourists in the 1920s travel by trains and steamships for their international journeys.
5.	In the early stages of aviation, passengers have long and adventurous flights.

12 SPEAKING Work in pairs/groups.

Work with a partner and write at least three sentences about the activities you think people would or used to do while traveling.

*Example:* Hey Tigran! When I was ten, we used to take road trips every summer. We used to visit different cities, explore nature parks, and spend cozy evenings playing board games in our little cottage. What kind of family trips did you use to have, and what fun things did you all use to do?"

**13** 

INDIVIDUAL WORK Ask your parents or grandparents what people would or used to do while traveling in the past and share your findings.

who	used to/ would	did not use to / would not

### SELF-ASSESSMENT

Which box accurately describes your skills?				
Competencies	I can do without mistakes and help my peers.	I make some mistakes but they are not serious.	I may need some help.	I cannot do it.
Identify key information when listening to people talk about their dream vacations and discuss my travel preferences.				
Talk about my past travel experiences using used to and would.				

### **Unit 3.5**

# Reading

I can identify travel planning tips and guides for tourists and describe my favorite travel destination.







### **SPEAKING**

### Discuss the questions in pairs/groups.

- 1. How do you choose where to go? Explain.
- 2. Do you think planning in advance is a good idea? Why/Why not?

# Match the words (1-6) with their definitions (a-f).

- 1. e restriction
- 2. exchange rate
- 3. ATM
- 4. to guarantee
- 5. to reduce
- 6. effort

- a) to promise that something will happen or exist
- b) physical or mental activity attempting to achieve something
- c) what the value of one currency is equal to in another
- d) to become smaller in size, amount, degree, etc.
- e) an official limit on something
- f) a money machine where you use a special card to get cash

Adapted from: https://www.oxfordlearnersdictionaries.com/definition

# 3

# Read the travel planning tips and match the headings (1-7) with the paragraphs (A-G).

- 1) Learn the language
- 2) Plan in advance
- 3) Get off the beaten path

- 4) Pack light
- 5) It's often cheaper to use an ATM than a currency exchange office
- 6) Travel off-season
- 7) Book in advance to save money

#### A) Plan in advance

It is very important. In fact, if it's just a weekend getaway, you probably need to do it even more carefully! You also need to check the deadlines for visa **restrictions**, depending on where you're from. Don't leave it to the last minute!



After you've planned your trip, you should think about it! You can save money on accommodation, transport and attractions if you do it in advance. Leaving it to the last minute can double the cost of your trip!

C)

Another money saving tip for traveling is doing it during low season which is good not only for your wallet but also for touristy areas to avoid over-crowding. Everything is a little less busy and a little more relaxed, giving you the chance to explore more. Sure, you might not be able to **guarantee** the weather, but you often get lucky with these things.

D)

Doing it is a good way to **reduce** your travel costs. A small suitcase, or even better a backpack, is much easier to get around with! Don't worry about packing too little; by nature, we overpack anyway, and most hostels and Airbnbs offer washing facilities!

E)

Try to learn the following phrases in the local language:

Hello/goodbye

Good morning/afternoon/evening/night

Please/thank you

Do you speak English?

Can I have...? water/tea/coffee etc. (whatever you usually order!)

Where is the ...? toilet/bathroom

No one is expecting you to be fluent, but a few phrases will really help you if you find yourself in a situation where the locals cannot speak English. Also, most people really appreciate your **effort** trying to speak their local language!

F)

Make sure to check the **exchange rates** at the currency exchange office and compare them to what your bank will charge at a foreign ATM. Often, it's cheaper to get money at your destination!

G)

Once you've explored the main areas of a city, explore the surrounding areas. Unusual backstreets full of local eateries, bars and stores are home to wonderful adventures!

Adapted from: https://weareglobaltravellers.com/2020/04/tips-travelling-europe/

# 4. Match the activities (a-g) with the corresponding tip (1-7).

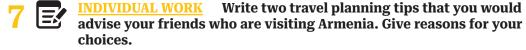
- a) checking the deadlines for visa restrictions
- b) getting to know some everyday language
- c) thinking about accommodation, transport and attractions beforehand
- d) planning a trip at the time when there are more opportunities to explore
- e) avoiding taking more things than needed
- f) traveling to less-visited places
- g) checking and comparing host and your country exchange rates

- 1) <u>b</u> Learn the language
- 2) Plan in advance
- 3) Get off the beaten path
- 4) Pack light
- 5) Book in advance to save money
- 6) Travel off-season
- It's often cheaper to use an ATM than a currency exchange office

Put the travel tips suggested in Activity 3 in order of importance, with 1 being the most important and 7 being the least important. Discuss your choices with your partner.



- 1. What other travel planning tips can you think of? Describe them.
- 2. What challenges can people face when planning a trip?



SPEAKING Work in pairs/groups.

Look at the photos. Choose the destination you would like to visit and explain your reasons.







**New York** 



Chicago

## Match the words (1-6) with their definitions (a-f).

- 1. *f* roller coaster
- 2. to survive
- 3. lighthouse
- 4. fascinating

- 5. accurate
- 6. ferry

- a) extremely interesting
- b) correct, exact, and without any mistakes

Read the guide for tourists visiting California and write the

- c) to continue to live or exist
- d) a boat/ship for taking passengers or vehicles across water
- e) a tall building near the coast or shore with a flashing light at the top to warn ships of rocks and other dangers
- f) a type of ride at an amusement park, like a fast train on tracks that curve, and go from a very high position to very low

destination where you can
• see people working to improve their body muscles
eat at cool places, shop for stylish things, and watch street shows
discover film production
ride on the Giant Dipper roller coaster
listen to yourself sing and learn to dance
take the ferry and visit dark cell blocks
<ul> <li>enjoy one of the most attractive and pleasant places in the world</li> </ul>
<ul><li>experience a breathtaking view while crossing the bridge</li></ul>

### **Discovering the USA**



#### 1. San Francisco

Fisherman's Wharf is a historic marketplace on the seafront in the middle of the city with modern restaurants, shops, and street performers. Visit Ghirardelli Ice Cream

and Chocolate Shop, and Pier 39, a lively marketplace with shops, restaurants and music. From here you can take a cruise around the Bay.



#### 2. Golden Gate Bridge

Connecting San
Francisco and Marin
County, this is the
largest suspension
bridge in the world and
one of the most famous
California landmarks.

As you cross the 4200-ft bridge below the famous orange towers, you will enjoy awesome views of the whole Bay Area.



#### 3. Alcatraz Island

Once a high-security prison, Alcatraz Island is one of the Bay Area's most interesting tourist attractions. Take the ferry from Pier 41 and visit the dark cell blocks

that were once home to America's most wanted criminals.



#### 4. Santa Cruz

Go to the Santa Cruz surfing museum, which is in a lighthouse, and see classic surfboards including one eaten by a shark-the surfer survived! Next stop, the

Santa Cruz Beach Boardwalk for a ride on the Giant Dipper roller coaster.



#### 5. Venice Beach

This is where skateboarding started, so you must visit the famous skate park right on the beach. Also watch the bodybuilders at Muscle Beach Gym,

which is where Arnold Schwarzenegger, an actor and later politician, started his career.



#### 6. Los Angeles

Have you ever wanted to record yourself? Now you can at the fascinating Grammy Museum. You can also learn how to dance like Michael Jackson, and

find out the connections between blues and rap.



#### 7. Hollywood

You can stand in the footprints of Johnny Depp at Grauman's Chinese Theater and then meet his strangely accurate wax model, along with Hugh Jackman and others, all

at Madame Tussauds Hollywood. Discover how films are made at the working movie studio at Universal Studios Hollywood, where there are also exciting park rides and shows.



### 8. Disneyland

One of the most magical places in the world, Disneyland Park has hundreds of rides such as Space Mountain, Indiana Jones Adventure, Matterhorn and Pirates of

the Caribbean. A day in Disneyland is a day you will never forget!

Adapted from: https://learnenglishteens.britishcouncil.org/skills/reading/b1-reading/travel-guide

### Read the guide again and match the person (1-7) with the place they would enjoy most. Write a recommendation for them.

a. Grammy Museum

b. Fisherman's Wharf

c. Santa Cruz

d. Golden Gate Bridge h. Disneyland Park

e. Grauman's Chinese Theater

f. Venice Beach

g. Alcatraz Island

Recommended place to visit

1. "Trying all the exciting rides would be a really special day."

h. Disneyland Park

- 2. "I'd love to go to the place where skateboarding began, especially the famous skate park on the beach."
- 3. "I really like busy places with lots of shops and places to eat."
- 4. "Going to a museum about surfing in a lighthouse sounds fantastic."
- 5. "I want to see the biggest suspension bridge in the world."
- 6. "I find it interesting when places that used to be jails become cool spots for tourists."
- 7. "Learning about how blues and rap are connected sounds fun."
- 8. "It is very interesting to stand where famous people left their footprints."



Discuss in pairs/groups.

You have three days to visit the sights mentioned in Activity 10. In your groups, choose three of them and give at least two reasons why these places may be interesting for teenagers to visit.

Example: We would like to visit Hollywood because it's known for the movie industry, and we might enjoy seeing famous landmarks and the Hollywood Walk of Fame. Also, Disneyland would be a great choice as it offers thrilling rides and a magical atmosphere that most teenagers enjoy. Finally, we would visit Alcatraz Island because it has so much history in it.



13 individual work Surf the internet and prepare a presentation on a favorite tourist destination in the USA.

#### Unit 3.6

# **English in Use**

I can speak more about travel experiences using topic-related phrasal verbs.





### **SPEAKING**

### Discuss the questions in pairs/groups.

- 1. How do you decide on a travel destination? Explain.
- 2. What is the first thing you do when you arrive in a new city? Why?

## 2 Read the text and decide how they feel at the end of the trip. Explain.

Jack and Julia love going somewhere warm every year (they spend most of the year **looking forward to** it). This year, their choice fell on the Greek Island of Kos. They **set out** early in the morning. Julia's brother drove them to the airport. After saying goodbye to him, they boarded the plane and **took off**. As soon as the couple arrived at the hotel, they **checked into** the room, had a short rest after their long flight, and went out to explore the town.

Kos had a lot of sights to visit, and they did not realize how fast the time flew by before it was already time to return home. The hotel organized a shuttle for them, and they had to **check out** early in the morning to catch their flight back home, where Julia's brother was waiting to **pick** them **up** from the airport.

Adapted from: https://www.ecenglish.com/learnenglish/lessons/travel-phrasal-verbs

## Read the text again and match the words (1-6) with their definitions (a-f).

- 1.  $\underline{c}$  look forward to
- 2. check into
- 3. check out
- 4. pick up
- 5. set out
- 6. take off

- a) to leave and pay for your stay at a hotel
- b) to start a journey
- c) to expect something with pleasure
- d) to leave the ground and begin to fly (of a plane)
- e) to register at a hotel
- f) to go and fetch someone from a place and take them somewhere

### **Phrasal Verbs**

Jack and Julia checked into the room.

Julia's brother **picked** them **up** from the airport.

Phrasal verbs are made up of a **verb** and **a particle** or, sometimes, **two particles**. The particle often *changes the meaning* of the verb.

There are two main types of phrasal verbs: separable and non-separable.

#### **Separable**

Julia's brother **picked** them **up** from the airport. If the object is a **noun** it can come *before or after* the particle.

**picked** Julia and Jack **up** *or* **picked up** Julia and Jack

#### Non-separable

Jack and Julia **checked into** the room. If the object is a **pronoun** it can ONLY come *before* the particle.

picked them up NOT picked up them

Adapted from: https://myenglishgrammar.com/lessons/separable-and-non-separable-phrasal-verbs/

### Complete the passage with the correct phrasal verb from the box making the necessary changes.

check into take off check out look forward to pick up set out Last summer, I was given a unique opportunity to travel to the United States of America for a two-week exchange program, and I was 1) looking forward to my new experiences in the country. After getting on the plane, I made myself comfortable and sent a few goodbye text messages to my friends and family members. After a short while, the pilot announced that all electronics should be switched off as the plane was ready to 2) When our plane landed at JFK International Airport in New York, a program representative was already waiting to 3) \_\_\_\_\_ me \_\_\_\_. He drove me to the Holiday Inn where I was going to meet with other exchange program participants. After I 4) \_\_\_\_\_ the hotel, I joined the group to explore New York for the rest of the day. During my two weeks' stay in the USA, I gained a lot of knowledge, valuable experiences, and wonderful friends from all over the world. On the last day, I had to 5) \_\_\_\_\_ of the hotel. The entire journey, from the moment I 6) \_\_\_\_\_ to explore the USA up to saying goodbye to my new friends was filled with unforgettable memories. I will always remember my travels to the USA. Adapted from: https://www.ecenglish.com/learnenglish/lessons/phrasal-verbs-travel

### Replace the bolded phrases in questions with the phrasal verbs from Activity 3.

- 1. Do you usually **expect** your holidays **with pleasure**? Do you usually <u>look forward</u> to your holidays?
- 2. Have you ever explored a city to the fullest, and then it was time to leave and pay for your stay at the hotel?
- 3. Have you ever experienced the moment when a plane is leaving the ground and beginning to fly? Describe your feelings.
- 4. What do you find important when registering at a hotel during your travels?
- 5. How do you typically organize and plan your travel when starting a journey to an unfamiliar place?
- 6. How do you feel when someone is driving you from the airport or another location after your journey?



**SPEAKING** 

Work in pairs/groups.

Answer the questions in Activity 5. Switch roles.





Think about a travel experience you had either INDIVIDUAL WORK with your school or family. Write an 80-word paragraph where you describe the trip in detail using Activity 4 as a model.

### **SELF-ASSESSMENT**

Which box accurately describes your skills?				
Competencies	I can do without mistakes and help my peers.	I make some mistakes but they are not serious.	I may need some help.	I cannot do it.
Identify travel planning tips and guides for tourists and describe my favorite travel destination.				
Speak more about travel experiences using topic related phrasal verbs.				

#### Unit 3.7

# Writing

I can write an opinion essay on traditional and virtual traveling.







**SPEAKING** 

Discuss the questions in pairs /groups.

- 1. Is traveling a waste of time and money? Why/Why not?
- 2. What do you know about virtual traveling? Explain.

# 2

# Read the essay and explain how the author compares virtual trips to traditional trips.

Have you ever thought about traveling the world? Many people find this idea attractive, but it is more than just visiting interesting places. It requires a lot of planning and effort, and in my opinion, it can be a waste of money and time.

Firstly, traveling is not cheap. Nowadays, an average person can afford to travel the world because it is not as expensive as it used to be, but from the moment you set out on a journey until you get back home, you are spending money. You have to pay for transportation, accommodation, food, tourist attractions, and other unexpected expenses. In return for all your hard work, you reach your destination and visit a place that you could also visit virtually by watching a good documentary on TV. Moreover, places and things that you watch on TV are often free of charge, whereas visiting them in person costs money and time.

Secondly, traveling takes a lot of time. Instead of doing things at home, you spend long hours sitting in your car, on the bus, on the plane, or waiting at airports, train or bus stations, or just trying to figure out where you are. Every traditional trip takes time. On the other hand, any virtual trip saves you a lot of time. Without leaving your home, you can find yourself on the other side of the world, visiting a rainforest or a desert within a few minutes. What is more, you can also see the places that may not be available for tourists at all.

In conclusion, I believe that traveling is often considered more enjoyable than it really is and might not be worth trying. There are many cheaper ways to visit and learn about the places that interest you without spending as much. Instead of wasting your time on planes and buses, you can attend a slide show, visit a travel blog, or watch a documentary. You can travel virtually and still enjoy it.

## Read the essay and answer the questions.

- 1. How many paragraphs are there in the essay? What does each of them do?
- 2. Match the paragraphs with the corresponding parts of the essay (Introduction, Body paragraphs, and Conclusion). Write the name of the part of the essay next to the paragraph, one of them may be used twice.
- 3. What is the purpose of this essay?

Paragraph 1	Paragraph 3
Paragraph 2	Paragraph 4

- a) To give information to the reader about traveling in general.
- b) To convince the reader of the author's point of view on the discussed topic.
- c) To ask the reader's opinion about the topic.
- 4. In which part of the essay do you

	a) state your opinion?
	b) give reasons and support your view?
	c) summarize your arguments and repeat your opinion using different words?
.1	1,15,000,14,000,17,0000,17,000,17,000,17,000,17,000,17,000,17,000,17,000,17,000,17,0000,17,000,17,000,17,000,17,000,17,000,17,000,17,000,17,000,17,0000,17,000,17,000,17,000,17,000,17,000,17,000,17,000,17,000,17,0000,17,000,17,000,17,000,17,000,17,000,17,000,17,000,17,000,17,00000,17,0000,17,0000,17,0000,17,0000,17,0000,17,0000,17,0000,17,00000,17,0000,17,0000,17,0000,17,0000,17,0000,17,0000,17,0000,17,0000,17,0000,17,0000,17,0000,17,00000,17,00000,17,00000,17,00000,17,000000,17,00000000

Adapted from: https://winton.at/wp-content/uploads/2018/08/essay-on-travelling.pdf https://test-english.com/explanation/b1-writing-explanations/writing-an-opinion-essay/

Identify the number of paragraphs in the essay and briefly summarize the main idea of each paragraph.

5 SPEAKING Discuss in pairs/ groups.

Work in pairs and decide if the author of the essay agrees or disagrees with the statement "Traveling is a waste of time and money." Find evidence in the essay to support your answer.

**6 ■** 

**INDIVIDUAL WORK** Write two reasons why you believe "Traveling is/ is not a waste of time and money." Provide examples for each reason.

*Example:* Traveling is not a waste of time and money because traveling is like a big adventure where you have a lot of fun. Last summer, my family went to a theme park, and I rode thrilling roller coasters and tried new exciting rides. I am sure, you can't have that kind of excitement by staying at home or watching videos.



SPEAKING

Discuss the questions in pairs /groups.

- 1. Have you ever had a really cool trip or explored a fascinating place online? What was it?
- 2. Which one of these experiences did you like most? Why?
- Read the instructions on how to write an opinion essay and answer the questions.

Which words in the essay

• connect your ideas? • say what you think? • express contrast, purpose and reason?

### **How to write An Opinion Essay**

#### An opinion essay has three parts:

- Introduction
- Body paragraphs (usually two to three)
- Conclusion

#### Introduction

Introduce the topic and say whether you agree or disagree with the statement or question. It can be a good idea to use a question to grab the reader's attention.

#### Paragraph 1

Have you ever thought about traveling the world? Many people find this idea attractive, **but** it is more than just visiting interesting places. It requires a lot of planning and effort, and **in my opinion**, it is a waste of money and time.

#### **Body Paragraph 1**

Give the first argument to support your opinion. Include at least two facts or examples to show that your reason makes sense.

#### **Body Paragraph 2**

Give more reasons and again provide examples, facts or supporting ideas.

#### Conclusion

Summarize your ideas and repeat your opinion.

### **Sequencing your text**

Firstly/First of all, ...
Secondly, ...
Thirdly, ...
In addition, ...
Moreover, ...
In conclusion

#### Paragraph 2

**Firstly**, traveling is not cheap. Nowadays, an average person can afford to travel the world **because** it is not as expensive as it used to be, but from the moment you set out on a journey until you get back home, you are spending money. You have to pay for transportation, accommodation, food, tourist attractions and other unexpected expenses. In return for all your hard work, you reach your destination and visit a place that you could also visit virtually watching a good documentary on TV. **Moreover**, places and things that you watch on TV are often free of charge, **whereas** visiting them in person costs money and time.

#### Paragraph 3

Secondly, traveling takes a lot of time. Instead of doing things at home, you spend long hours sitting in your car, on the bus, on the plane, or waiting at airports, train or bus stations, or just trying to figure out where you are. Every traditional trip takes time. On the other hand, any virtual trip saves you a lot of time. Without leaving your home, you can find yourself on the other side of the world, visiting a rainforest or a desert within a few minutes. What is more, you can also see the places which may not be available to tourists at all.

#### Paragraph 4

In conclusion, I believe that traveling is often considered more enjoyable than it really is and might not be worth trying. There are many cheaper ways to visit and learn about the places that interest you without spending as much. Instead of wasting your time on planes and buses, you can attend a slide show, visit a travel blog, or watch a documentary. You can travel virtually and still enjoy it.

#### **Giving your opinion**

In my opinion, ...
In my view, ...
I think/feel that ...
I (truly) believe that ...
I am convinced that ...
I agree that ...
I disagree with/about ...

# Expressing contrast, purpose and reason

Contrast: although, however, despite, etc. Purpose: to, in order to, so that, etc. Reason: because (of), since, due to, etc.



**WRITING** 

Work in pairs/groups.

Draft an opinion essay on "Which is more important: traditional traveling or virtual traveling?" based on two reasons supporting your opinion as well as facts and /or examples. Present your essay to the class.





INDIVIDUAL WORK Use Activity 6 as a model and write an opinion essay on "Which is more important: traditional traveling or virtual traveling?"

# **Speaking**

I can identify and talk about the benefits of domestic travel.




1 %

**SPEAKING** 

Discuss the questions in pairs /groups.

- 1. What makes domestic travel enjoyable or different from traveling abroad? Explain.
- 2. Have you ever traveled within your own country? If yes, where did you go, and what was the experience like?
- You are a travel adviser for a group of teenagers visiting Armenia. Please review the photos, provide recommendations and explain the reasons for your suggestions.



3 (♠)3.7

Listen to Ben asking Helen for advice on which places to visit in Armenia. Which places and events do they mention?

## 4 (4) 3.7 Listen again and choose the expressions mentioned.

Asking for advice	Giving advice	Accepting advice
Can you do me a favor? Can you give me b some advice? What do you think I c should? Do you think I d need?	The first thing you should do is  If I were you, I b would/wouldn't  I think/don't think c you should  You need/ don't need to  The best thing would be to  It's a good idea to f Why don't you.?	Good idea!  Good thinking!  That's really helpful!  Oh, I didn't think of that!

## 5 Complete the advice with one or two words from Activity 4.

1.	The <u>first thing</u> you should do is check the travel destinations.
2.	If, I would start with a few days in Yerevan.
3.	It's to spend a day on sparkling Lake Sevan, Armenia's jewel.
4.	The to visit Haghpat and Sanahin monasteries that are on the UNESCO heritage list.
5.	You to see Khor Virap, Noravank, Geghard, and Tatev monastery.
6.	Why visit the Wine Festival in Areni, usually held in October?

Adapted from: https://wander-lush.org/visit-armenia-travel-guide/



### SPEAKING

### Work in pairs/groups.

# Follow the instructions below to prepare a conversation "Planning a Day Trip to Garni and Geghard". Then act it out in class.

- Find a partner in the class one of you will be the well-traveled friend (Student A), and the other will be the curious friend (Student B) looking for advice.
- Get with your partner and imagine you're planning a day trip to Garni and Geghard in Armenia.
- If you're Student A (well-traveled friend), share advice and tips about the trip using the key phrases you learned in Activity 4.
- If you're Student B (curious friend), actively ask your partner for advice using the given key phrases.

#### Example:

- **B:** Can you give me some advice on planning a day trip to Garni and Geghard? What do you think I should do for a memorable experience?
- A: The first thing you should do is start early to avoid the crowds.
- **B:** Good idea! Anything else?
- A: If I were you, I would explore Garni first and then travel to Geghard in the afternoon.
- **B:** That's really helpful! Thanks. Any recommendations for local snacks?



# 7 INDIVIDUAL WORK Imagine you are a travel expert sharing your wonderful journey in Armenia. Create a blog post with the title "Armenia: A Perfect Travel Destination."

- In your blog, share the exciting places you visited in Armenia, describe the delicious local foods you tried, describe any unexpected surprises or hidden jewels you discovered.
- Include moments where you asked for advice or gave advice during your journey. This could be suggestions for fellow travelers, tips for exploring specific areas, or recommendations for unique experiences.
- Feel free to add visuals like photos or drawings to make your blog post visually attractive.

**NEW POST** 

# **Armenia:** A Perfect Travel Destination.





Hi friends! 👣 I had a super cool trip to Armenia, and I want to share it with you! Here is a glimpse at my awesome journey.

#### **EXCITING PLACES**

I visited Yerevan and it was cool! Lots of markets and old stuff. Then, Garni, and Geghard were like going back in time!

#### **DELICIOUS FOOD**

Armenian food is tasty! I ate dolma, fresh lavash, and khorovats. It was so tasty!

#### SECRET SPOTS


Guess what? I found a cozy teahouse in Dilijan. It was like a hidden treasure! People there are really nice.

#### ADVICE MOMENTS

I asked for help finding hiking trails. Locals were like friendly guides! I also shared tips-best spots for sunsets!

#### **COOL PICS**

Look at my pics-old temples, delicious food and smiling faces! Can't wait to tell you more about Armenia!



READ MORE

#ARMENIAFUNTIMES #TRAVELBUDDIES

#### SELF-ASSESSMENT

Which box accurately describes your skills?				
Competencies	I can do without mistakes and help my peers.	I make some mistakes but they are not serious.	I may need some help.	I cannot do it.
Write an opinion essay on traditional and virtual traveling.				
Identify and talk about the benefits of domestic travel.				

### **VALUES AND CULTURE**

Read the statements below and explain why you agree or disagree with them. Give specific examples of how and why these statements may be true or false.

- Armenia is a country rich in historic sites, traditions and cultural heritage.
- People in Armenia are very friendly and hospitable, which makes anyone feel at home.
- Armenia's uniqueness is truly special and worth experiencing.
- Armenian national cuisine is a big part of the adventure.
- Exploring ancient sites is a fantastic way to discover Armenia's rich culture.
- Sometimes, it can be a little hard to travel in Armenia because of problems with some roads and buildings.

#### Unit Review

#### VOCABULARY

## 1 Complete the passage using the words and word collocations from the box.

таке-оп	passport	спеск-іп	iuggage	departure lounge	boarding pass
When you a	go to the airp	ort, first you g	go to the (1) _	<i>check-in</i> desk where	they weigh your
(2)	Usually you a	re permitted 2	20 kilos, but i	f your bags weigh moi	e, you may have
to pay extr	a. The airline	representative	e checks you	r ticket and gives you	a (3) for
the plane v	vith your seat	t number on it	t. Then you g	go through passport co	ontrol, where an
official che	cks your (4) _	, and in	to the (5)	Here, you can al	so buy things at
the duty-fr	ee shops, e.g.	perfume, alco	hol, cigarette	es. About half an hour	to forty minutes
before (6)_	you are	told to go to a	gate numbe	r, where you wait befo	re you get on the
plane. Whe	n you board t	he plane, you	take your sea	t.	

#### **GRAMMAR**

# Complete the second sentence so that it has the same meaning as the first, using the word given.

- 1. I am sure our guests will arrive at our place in time. (definitely) Our guests will definitely arrive at our place in time.
- 2. I am almost sure more people will travel into space in the near future. (probably)
- 3. It's possible that in the future millions of people will travel more to other countries. (may)
- 4. It's possible that Sue will be hiking with Joe this weekend. (might)
- 5. Eleanor is certain that Jack will pick her up from the airport. (definitely)
- 6. Bill is almost sure that he will not go camping next week because of bad weather. (probably)

## **?** Write sentences with used to.

- My parents / travel / a lot when they were younger.
   My parents <u>used to travel</u> a lot when they were younger.
- 2. We / not / stay in Paris for such a long time.
- 3. you / explore remote places?
- 4. Jane/ go overseas when she was a child?
- 5. My friends / take a lot of photos when they were abroad.
- 6. We / not / worry while we were traveling.

#### READING



### Read the text "World Walker" and choose the correct option.

Right now, somewhere in the world, Tom Turcich is walking. He started his hike in April 2015 and is still going. His intention is to walk across every continent in the world. Tom made the decision to travel the world after one of his close friends died at the age of 17. The tragedy encouraged Tom to make the most of his own life. He spent the next few years completing college and working to save money, and in 2015, he finally quit his job, packed a few belongings and set out on foot from his home in New Jersey, USA.

He took a route south through the USA and Central America and down the west coast of South America. After that, he traveled to Antarctica and Europe aboard a ship, and he is currently walking across North Africa. From there, he'll hike east through Asia and Australia.

Tom isn't walking alone. He picked up a dog called Savannah from an animal shelter in Texas. At first, he thought it would be useful to have a dog protecting him. Soon the two became perfect travel companions. He thought he would have trouble crossing borders with the dog, but he got a certificate proving it was free of disease and since then the process has been surprisingly simple.

Turcich usually walks about 38 kilometers a day, burning 5000 calories daily. He carries just a tent, a sleeping bag and a few basic supplies, all of which he pushes in a baby stroller, as he found that it requires less effort than carrying a backpack.

When he first started out, his legs ached at the end of the day. But he is now used to the exercise, although he makes sure to spend time at the end of the day stretching his legs. Each pair of hiking boots lasts about 800 kilometers. Tom has an arrangement with a friend in the States who mails him new pairs of boots whenever he needs them.

Tom keeps a blog where he documents his travels and posts wonderful photographs that he has taken along the way. He hopes that he will be able to work as a travel writer or photographer.

- 1. Tom set off on his journey ...
  - a) right after his friend died.
  - b) after completing college and working to save money.
  - c) at the age of 17.
- 2. Tom has already walked across South America, Europe and ...
  - a) Antarctica.
  - b) Australia.
  - c) Asia.
- 3. He has a dog with him...
  - a) that he'd had for years.
  - b) that he picked up on his way.
  - c) that he picked up from a place where homeless animals are kept.

Adapted from: https://test-english.com/reading/

- 4. He thinks a baby stroller ...
  - a) is not as convenient as a backpack.
  - b) is more convenient than a backpack.
  - c) is less convenient than a backpack.
- 5. He used to have to stretch every day, but he no longer needs to.
  - a) true
  - b) false
  - c) not mentioned.
- 6. ... whenever he wears out a pair.
  - a) He buys new shoes or boots locally
  - b) Tom's friend sends him new pairs of boots
  - c) Tom buys new pairs of boots via mail.

5



### **SPEAKING**

### Discuss the questions in pairs/groups.

- 1. Do you prefer traveling alone or in groups? Why?
- 2. What are the advantages and disadvantages of traveling alone?
- 3. Things can go wrong when you travel. Have you had any bad travel experiences?

### WORD LIST

#### **VOCABULARY**

abroad /ə'brɔːd/ accommodation / ə,ka:mə'deıſn/ conference /ˈkaːnfərəns/ destination/destr'ner[n/ either/'iːðər/, /'aɪðər/ exhibition / eksi'bi[n/ expense /ik'spens/ exploration / eksplə reisn/ facility /fə'sıləti/ geographical / dʒiːəˈgræfɪkl/ homesick/'haumsik/ inbound /'inbaund/ leisure/'liʒər/,/'lɛʒər/ location /ləʊˈkeɪʃn/ outbound / autbaund/ overseas / əuvər'si:z/ package /'pækid3/ recreational / rekri'eifənl/ refer /ri'f3:r/ relative /'relətiv/ resident / rezident/ resort /rɪˈzɔːrt/ transportation / trænspər'tei[n/

#### **GRAMMAR**

advance /əd'væns/ ahead /ə'hed/ aliens /'eɪliən/ barbecue /'ba:rbikju:/ campsite /'kæmpsaɪt/ decade /'dekeid/, /di'keid/ definitely /'definatli/ explore /ık'splɔːr/ guide /qaid/ incredible /in'kredəbl/ journey /ˈdʒɜːrni/ knock /na:k/ region /'ri:dʒən/ restriction /rɪˈstrɪkʃn/ souvenir / suːvəˈnɪr/, / 'su:vənir/ suggest /sə'dzest/ tube /tu:b/

vacation /vei'kei[n/, /və'kei[n/

#### LISTENING

adventure /əd'vent[ər/ all-inclusive /ˌɔːl ɪnˈkluːsɪv/ attraction /əˈtrækʃn/ bucket /'bʌkɪt/ bustle/'basl/ cruise /kru:z/ during /'durin/ escape / i'skeip/ experience /ik'spiriəns/ hustle /'hʌsl/ interviewer /'ıntərvju:ər/ interviewee / intərvju: 'i:/ mysterious /mɪˈstɪriəs/ path /pæθ/ pollution /pəˈluːʃn/ relax /rɪˈlæks/ safari /səˈfɑːri/ teenager /ˈtiːneɪdʒər/ tiny /'taıni/ vehicle /'vi:əkl/, /'vi:hıkl/

#### **GRAMMAR**

adventurer /əd'vent[ərər/ aristocrat /əˈrɪstəkræt/ aviation / eivi'ei[n/ conquer /'kaːŋkər/ curiosity / kjuri'a:səti/ dangerous /'deindzərəs/ enthusiast /ın'θu:ziæst/ expedition / ekspə'dı[n/ fascinating /ˈfæsɪneɪtɪŋ/ float /fləut/ individual / indi'vidzuəl/ private /'praivət/ raft /ræft/ rainforest /'reinfo:rist/ steamship /'sti:m[ip/ treasure /'treʒər/ various /'veriəs/, /'væriəs/ wealthy /'welθi/

#### READING

accurate /ˈækjərət/ appreciate /ə'pri:[ieɪt/ https://www.oxfordlearnersdictionaries.com/definition/american\_english awesome /'ɔːsəm/ breathtaking /'breθteikin/ cell /sel/ currency /'k3:rənsi/ double /'dnbl/ effort /'efərt/ exchange /iks'tseind3/ fluent /'flu:ənt/ guarantee /ˌqærənˈtiː/ lighthouse /'larthaus/ muscle /'mʌsl/

ATM / er ti: 'em/

reduce /rɪ'duːs/ roller-coaster /ˈrəʊlər kəʊstər/ survive /sər'vaıv/ suspension /sə'spen[n/ thrilling /ˈθrɪlɪŋ/ value /'vælju:/ visa /'viːzə/ wax /wæks/

#### **ENGLISH IN USE**

entire /in'taiər/ register /'red3istər/

#### WRITING

documentary / daːkjuˈmentri/ due /dju:/ virtually /'v3:rtsuəli/

#### **SPEAKING**

heritage /'heritid3/ jewel /'dzuəl/ monastery / ma:nəsteri/ sparkling /'spa:rklin/

#### **UNIT REVIEW**

arrangement /əˈreɪndʒmənt/ disease /dr'ziz/ lounge /laund3/ route /rut/ stroller /'strouler/ supply /sə'plaɪ/

unique /ju'ni:k/



#### **UNIT 4**

## COMMUNICATION

Unit 4.1

# **Vocabulary**

I can identify elements of effective communication.



### **SPEAKING**

### Discuss the questions in pairs/groups.

- 1. Which is more important in communication: listening or speaking? Explain.
- 2. What makes a person a good communicator? Explain.

# 2 Match the two halves of the expressions.

- 1. <u>b</u> prevent
- a) ideas

2. share

b) miscommunication

3. respond

c) feedback

4. receive

d) to others

# Label the definitions using the expressions in Activity 2.

- 1. To "share ideas" means to exchange thoughts, opinions, and suggestions with others.
- 2. To "\_\_\_\_\_" means to avoid misunderstandings or confusion.
- 3. To "\_\_\_\_\_" means to accept opinions or comments from others.
- 4. To "\_\_\_\_\_" means to reply or react when someone talks to you.

## Read the article and fill in the blanks with the expressions from the Activity 2.

# **5**

# Read the article again and explain what makes communication effective.

People learn and share information through communication. All forms of communication have one thing in common: the sending and receiving of a message. Effective communication is when we receive and understand the message with clarity and purpose, and as a result both the sender and receiver feel satisfied.

Effective communication is key to any relationship, both personal and professional. When we (1) <u>share ideas</u> with others, it's important to (2) \_\_\_\_\_ to make sure they understand our message. We also need to understand the meaning of the feedback that we receive in order to (3)



and misunderstandings. So, we need to listen actively and (4) \_\_\_\_\_ thoughtfully. Communication is not only a human activity. Animals communicate through sounds, scents, and actions. Computers communicate with other computers through electronic networks.

Adapted from https://kids.britannica.com/kids/article/communication/399411

receive feedback



share ideas

# Complete the sentences with the words given in the box. Listen and check your answers.

prevent miscommunication

respond to others

1. We can  $\underline{\textit{prevent miscommunication}}$  when we improve communication skills and build stronger relationships.

- 2. It's important to \_\_\_\_\_ in a way that is clear and simple so that people can understand what you mean.
- 3. When we \_\_\_\_\_, we learn from others, find ways to improve, and change our approach or behavior.
- 4. If we \_\_\_\_\_ and brainstorm together, it helps to come up with a creative solution to any problem.

# 7



#### SPEAKING

#### Discuss the questions in pairs/groups.

- 1. "We have two ears and one mouth so that we can listen twice as much as we speak." Explain.
- 2. What characteristics should a person have to be a better communicator?

# 8 🗐

# **INDIVIDUAL WORK** Describe at least three skills you need to be a good communicator. Provide supporting statements.

*Example:* To be a good communicator, you need to listen carefully, speak clearly, and know people's true feelings. When you listen carefully, you really understand what others say. It also shows you care about them. Speaking clearly helps others understand your ideas without getting confused. Moreover, knowing people's true feelings helps you connect with them and makes your conversation better.

#### Unit 4.2

## Grammar

I can describe verbal and non-verbal communication using Past Perfect.

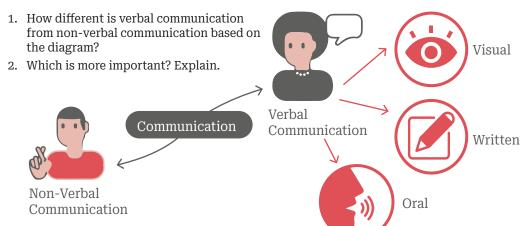






### **SPEAKING**

### Discuss in pairs/groups.



## 2 Label the two types of communication: verbal and non-verbal.

\_\_\_\_\_ communication is when we use words, spoken or written, to express a message. We use conversations, speeches, emails, or text messages.

\_\_\_\_\_ communication is when we use our body language, facial expressions, and other signs to express a message. We communicate using gestures, posture, eye contact, and tone of voice. We also express our emotions or attitudes that we cannot express through words only.

# 3 (4)) 4.2

# Listen to the conversation between two friends and decide what problem they had.

# 4 4) 4.2 Listen to the conversation again and choose the correct option.

- 1. What was Emma's reaction when Ben pointed out the importance of using a variety of communication tools?
  - a) She disagreed with him.
  - b) She thought he was right.
  - c) She felt offended.
- 2. What did Ben offer to do for Emma next time?
  - a) Work together on her presentation.
  - c) Laugh at her mistakes.
  - d) Pay no attention to her presentation.

- 3. How did Emma feel about Ben's offer to help her?
  - a) She felt indifferent.
  - b) She felt grateful.
  - c) She felt annoyed.
- 4. What communication tool did Ben mention using in his presentation?
  - a) Slides with pictures and graphs.
  - b) Only verbal communication.
  - c) Written essays.

### **Grammar Reference**

#### PAST PERFECT

By the time I finished my presentation, the audience **had** already **lost** interest.

I **had prepared** a few slides with pictures and graphs to help explain my ideas better before the presentation.

Past Perfect is used

- for actions/states which happened before a stated past time/another action in the past.
- to show the order of two past events. The past perfect shows the earlier action (1) and the past simple shows the later action (2).

had + past participle

(+) I/you/he/she/it/we/they had (='d) lost.

(?)Had I/you/he/she/it/we/they lost?

(-) I/you/he/she/it/we/they had not (=hadn't) lost.



Note: By the time + past simple, past perfect

Source: https://learnenglish.britishcouncil.org/grammar/b1-b2-grammar/past-perfect

5	of past perfect.
	Even though the people had already left, I had a good time in the end.
Ō	By the time I arrived at the party, the new people I wanted to meet had already left.
1	My friends had invited me to a party and I was very excited to meet new people.
Ŏ	So, I had to walk to the gas station.
Ŏ	It took me a long time to get ready and I left the house a little bit late.
Ŏ	When I started my car engine, I realized that my car had run out of gas because my brother had borrowed it and had not filled it up.
6	Fill in the blanks using the correct form of the verbs in parentheses.
1.	Before the meeting, the team <u>had already discussed</u> the main points. (already/discuss)
2.	you the email before I reminded you? (send)
3.	By the time Alex arrived, we the conversation. (already/start)
4. '	The message before the event, causing confusion. (not/arrive)
5.	the students about the news before the announcement? (hear)
6.	My classmates the instructions until the teacher explained them again, (not/understand)

# **SPEAKING** Work in pairs/groups.

Talk to your partner and tell him/her what you had done by a certain age. Use past perfect and the verb phrases in the box and your own ideas. Also, use both verbal and non-verbal communication (gestures, facial expressions, and intonation) to express your thoughts clearly.

learn how to read/swim/ski

buy/have my first phone/laptop/bike

go to a another city/the capital/a foreign country

Student 1: By the age of six I had learned how to swim.

Student 2: By the age of ten I had had my first phone.

S1: By the age of...

**INDIVIDUAL WORK** Provide a list of activities you had done by a certain age. Give a short description of those activities.

learn to ride a bike

have a pet

play a musical instrument attend a live concert

visit a zoo try a new food

Example: By the age of eight, I had learned to ride a bike. It was a thrilling experience that opened up new adventures for me.



**SPEAKING** 

Discuss the questions in pairs/groups.

Can you recall a time when you and a friend had to work together on a school project? What preparations had you made before the official work began?

## Look at the picture and ask and answer questions as in the example.



Yesterday, Ben and Emily had a meeting about a special project. What had they done and what hadn't they done before the meeting officially began?

- 1. Ben and Emily / share / their thoughts about important things. Had Ben and Emily shared their thoughts about important things? Yes, they had shared their thoughts.
- 2. Emily/check/her iPhone?
- 3. Ben and Emily/finish/some tasks on the iPad?
- 4. Emily/drink/her coffee/vet?
- 5. Ben/read/important documents on his iPad?
- 6. They/order/dinner?

# 11 Choose the correct tense form to complete the sentences.

- 1. The company *struggled/<u>had struggled</u>* with miscommunication until they <u>spoke/had spoken</u> about the importance of active listening and providing constructive feedback.
- 2. By the time I *finished/had finished* my presentation, the audience *already asked/had already asked* several questions.
- 3. We communicated/had communicated through email before we finally met/had met in person.
- 4. They already discussed/had already discussed the matter before I arrived/had arrived at the meeting.
- 5. He called/had called his friend, but there was no answer, so he left/had left a message.
- 6. Everyone already exchanged/had already exchanged nonverbal greetings by the time I arrived/had arrived at the party.

## **12** Complete the sentences using the past perfect.

- 1. Before my friend called, I...
- 2. When I received the message, I...
- 3. When we met online, I...

- 4. By the time I opened the letter, my pen pal...
- 5. When I checked my voicemail, I...
- 6. By the time I joined the conversation, they...

# 13 SPEAKING Work in pairs/groups.

# Interpret Anna's schedule asking and answering the questions based on the information provided.

Example:

**S1:** What had Anna done last Tuesday before she went shopping?

S2: Last Tuesday before Anna went shopping, she had made a shopping list.

	Monday	Tuesday	Wednesday	Thursday	Friday	Saturday	Sunday
07.00- 09.00	get up, breakfast	get up, breakfast	get up, breakfast	get up, breakfast	get up, breakfast	sleep	sleep
09.00- 11.00	English lesson	make shopping list		French lesson	History lesson	get up, breakfast	sleep
11.00- 13.00	French literature	shopping	English literature	meet teacher		tennis practice	get up, breakfast
13.00- 15.00	lunch, meeting with friends		lunch, reading in library		lunch, shopping		5-mile run, lunch
15.00- 17.00	tennis practice	Music		tennis practice	Art	tea with friends	
17.00- 19.00	homework	read in library	read in library		homework	homework	
19.00- 21.00		supper, homework	supper, go to cinema	supper, evening walk	party	supper, read	
	sports club meeting	early night	cinema	write letters	chat with friends	party	restaurant with family



**INDIVIDUAL WORK** Create your own schedule and write what you had done before a certain event in the past week.

Example: Last Monday before I chatted with my friends, I had already done my homework.

## **SELF-ASSESSMENT**

Which box accurately describes your skills?					
Competencies	I can do without mistakes and help my peers.	I make some mistakes but they are not serious.	I may need some help.	I cannot do it.	
Identify elements of effective communication					
Describe verbal and non- verbal communication using past perfect.					

### Unit 4.3

# Listening

I can identify and discuss key details about how communication has changed, and predict future changes in technology.



# 1 %

1. <u>b</u> instantly

### **SPEAKING**

### Discuss the questions in pairs/groups.

a) a group of people, often a family, who live together

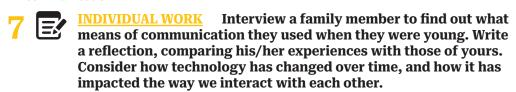
- 1. What is your favorite means of communication? Why?
- 2. Which one do you find more effective now? Explain.
- 2 Match the words (1-5) with their definitions (a-e).

<ul><li>2. era</li><li>3. revolutionary</li><li>4. household</li><li>5. to evolve</li></ul>		<ul><li>b) immediately</li><li>c) a period of time known for particular events or developments</li><li>d) to develop gradually</li><li>e) completely new and having a great effect</li></ul>				
3	<b>◄</b> ∜ <b>4.3</b>	Listen to the article about the evolution of communication and identify which means of communication your parents and grandparents relied on the most in the past.				
4	<b>◄</b> ® 4.3	Listen to the article again and rearrange the sentences in chronological order.				
3	Other mean	s of communication were messenger pigeons. They were first used in 776 BC.				
Ō		phones, we've got it all in our pockets. Video calls, texting, and social media nected wherever we go.				
0	In the early 1900s, radios became a must-have in households, bringing news, music, and entertainment right into people's homes. Then came television, which changed how we received visual information.					
7		ocial media like Facebook, Twitter, and Instagram began. They allow us to nation instantly and to make friends from all corners of the world.				
$\bigcirc$		ans of early communication was during the era of camel messengers. People their message to a person who delivered it while riding a camel.				
	During the Stone Age, early humans started to communicate and express their thoughts and feelings with signs or gestures. They were able to send signals across distances with the help of fire and smoke, drums, or whistles.					
0		h century marked the birth of the internet, and that changed everything. It beople worldwide like never before, and email made sending messages faster				
	tion to new	Graham Bell's invention of the telephone in 1876 took distance communica- heights. The ability to speak directly to someone far away was revolutionary. evolved over time.				

5 🕠 4.3 Listen to the article again and check.



- 1. How have the internet and social media influenced communication in the modern era?
- 2. What new technologies or innovations do you think will shape the future of communication?













#### Unit 4.4

## Grammar

I can report back to what I have learned or found out using reported speech.





### **SPEAKING**

### Discuss the questions in pairs /groups.

- 1. Are there any challenges in communication between people of different ages? Explain.
- 2. What challenges in communication do you think you have as a teenager? Explain.
- 2 **4) 4.4** Listen to the article about communication across generations and decide if your ideas align with the article.
- Listen to the article again and match the people from the text with direct speech (1-6).

an	older participant a younger participant a middle age group participant all participants
1.	"Communication across generations can be challenging," said
2.	"I have to adapt my communication style depending on who I am talking to," said
3.	"Messaging apps are more convenient and efficient for communication," said
4.	"I prefer face-to-face conversations as I find it easier to read body language and facial expressions," said
5.	"It is difficult to communicate with older people, as they use more formal language and are not as familiar with the latest technology," said
6.	"I use more formal language and tone when communicating with older people" said

### **Grammar Reference**

#### REPORTED SPEECH: STATEMENTS

**Direct Speech:** One of the older participants **said**: "*I prefer* face-to-face conversations." **Reported Speech:** One of the older participants **said** (that) **s/he preferred** face-to-face conversations.

**Direct Speech:** A younger participant **said to us:** "Messaging apps *are* more convenient and efficient for communication."

**Reported Speech:** A younger participant **told us** (that) messaging apps *were* more convenient and efficient for communication.

Direct speech is the **exact words** someone said. We *use* quotation marks in direct speech. Reported speech is the **exact meanin**g of what someone said but not the exact words. We do *not use* quotation marks in Reported speech.

In reported statements, verb forms change if the reporting verb is in the past.

Direct Speech **Reported Speech** Note: Present Simple → Past Simple To report statements, we use reporting Present Continuous ➤ Past Continuous verbs say/tell/explain/add/mention, etc. + Present Perfect Past Perfect that clause. In spoken English that can be Past Simple Past Perfect omitted tell sb sth - She told me (that) ..... can/can't → could/couldn't say sth - She said (that) ..... will/won't would/wouldn't (**NOT** She said me that ......) am/is/are going to → was/were going to

### **REMEMBER**

```
In reported statements there may be other changes depending on the context. For example:

time: yesterday —> the day before
last night / week / month / year —> the night / week / month / year before
tonight, today, this week / month / etc. —> that night, that day, that week / month
now —> then, at that time
tomorrow —> the day after / the following day
next week / month / etc. —> the next / following week / month
two days / months / years, etc., ago —> two days / months / years, etc., before

place: here —> there
pronouns: I/me —> he or she/him or her, you/you (pl) —> s/he / they
possessive adjectives: my —> his or her, your —> their
```

# Choose the correct words in italics to complete the rules.

In Reported speech we...

- 1. usually *keep/change* the verb tense.
- 2. generally move the verb one tense *back into the past/forward into the future*.
- 3. sometimes need to change the pronouns/adjectives.
- 4. never/always use quotation marks.

## Choose the correct option.

- 1. Jane said/told her boss that she was sorry but she couldn't come to the meeting.
- 2. Sally *said/told* she was really enjoying the conversation with her new friend.
- 3. Susan said/told her colleagues that she couldn't attend the conference in May.

- 4. Robert said /told his assistant had sent him an email with the details.
- 5. The team leader *said/told* they needed to improve their communication skills.
- 6. The professor said/told the student that he was really impressed with her presentation.



**SPEAKING** 

Work in pairs/groups.

Tell your partner about your favorite film/ TV program/ app, etc. Listen and make notes while your partner speaks. Report what s/he said to the class.





**INDIVIDUAL WORK** Interview your family/neighbors to find out interesting facts about them. Record your findings using reported speech.

Example: My father said that he had traveled to over 20 countries.

8 9



SPEAKING

Discuss the questions in pairs/groups.

- 1. How do you think communication styles have changed over the years?
- 2. Do you think this affects communication between generations? Explain.

# 9 🗐

### Read the passage and report what Areg says.



I see my grandparents and my parents communicate differently. My grandparents prefer talking face-to-face or on the phone. My parents use their phones a lot for texting and social media. But I like using video calls and messaging apps. It's fun to see how communication has changed for each generation.

## 1 Complete the reported speech with the missing verbs.

- 1. "I always text my friends after school." He said he always <u>texted</u> his friends after school.
- 2. "We're chatting with our classmates on a group video call." → He said they \_\_\_\_ with their classmates on a group video call.
- 3. "I've shared my project ideas with the teacher." → He said he \_\_\_\_ his project ideas with the teacher.
- 4. "I called my cousin to wish her a happy birthday." → He said he \_\_\_\_ his cousin to wish her a happy birthday.
- 5. "I will email my teacher to ask about the upcoming test." → He said he \_\_\_\_ his teacher to ask about the upcoming test.
- 6. "I can explain the math problem to you."  $\longrightarrow$  He said he  $\_$  the math problem to me.

# 11 Rewrite the sentences as reported speech making the necessary changes.

- 1. "I will meet you at the station at 7 pm," said Tom.

  Tom said that he would meet me at the station at 7 pm.
- 2. "I have never been to Paris before," said John.
- 3. "I am reading a book about space exploration," said Lisa.
- 4. Robert said to me: "Ben needs some help with this project."
- 5. "Active listening is crucial in effective communication," said the teacher.
- 6. "I am late for the meeting because I was stuck in traffic," said Tom.

**12** 



**SPEAKING** 

Work in pairs /groups.

Create statements about what Areg's grandparents might say about communication. Student 1 gives a direct statement and Student 2 must report it to Student 3. Switch roles.

#### Example:

S1: "Areg's grandmother has always enjoyed face-to-face communication."

**S2** (to S3): He said that Areg's grandmother had always enjoyed face-to-face communication.

**13** 🖹

**INDIVIDUAL WORK** Make a list of questions and ask your parents about their challenges in communication. Write down their answers and report them.

#### Example:

Question: "How will communication develop and change in the future?"

**Answer:** "I think communication will become more instant and interconnected."

Report: My mother said she thought communication would become more instant and interconnected.

#### **SELF-ASSESSMENT**

Which box accurately describes your skills?					
Competencies	I can do without mistakes and help my peers.	I make some mistakes but they are not serious.	I may need some help.	I cannot do it.	
Identify and discuss key details about how communication has changed, and predict future changes in technology.					
Report back to what I have learned or found out using Reported Speech.					

#### Unit 4.5

# Reading

I can use different modes of communication to decode meaning.





#### **SPEAKING**

#### Work in pairs/groups.

- 1. Have you ever heard of Morse code? What do you think it's used for?
- 2. What other codes do you know?
- 2 Read the descriptions and match the communication code with the corresponding picture.
  - 1. Morse code is , a system of dots (...) and dashes (--)that represent letters and numbers. It was originally used for telegraph communication and is still used today in some forms of radio communication. <u>b</u>
- 2. Binary code, is a system of ones and zeroes that is used to represent data in computer systems. It is the basis for all digital communication systems.
- 3. Unicode is a standard code that gives a unique number to every character in every language, including emojis and symbols. Unicode makes it possible for computers to display text in any language. \_\_\_\_

- **4. Braille** is a system of raised dots that represent letters and numbers and is used by people who are not able to see, read and write.
- **5. Barcodes** are a system of lines and spaces that represent numbers and are used to identify products in buying and selling goods.
- 6. QR codes (Quick Response) are a type of barcode that, can be scanned with a smartphone to access information such as a website or product information. \_\_\_\_











d











# Read the article about the most popular communication codes and say which one/s you have used before and for what purpose.

Samuel Morse developed the **Morse code** in the 19th century. It was used in telegraphy, especially during World War II. It is still used in aviation.

**Braille** was developed by Louis Braille in the early 19th century. People who are blind or visually impaired use it. Braille characters consist of up to six raised dots arranged in a pattern. It is widely used in education and professional settings.

**Barcode** was developed in the mid-20th century. It completely changed the retail industry by allowing products to be scanned quickly at checkout. It is still widely used today and we can find it on almost every product in a grocery store.

**QR code** is a type of barcode that a smartphone can read. It can store more information than traditional barcodes and can link to websites, social media pages, and other online content. QR codes are popular in business and provide quick access to information.

**Unicode** is a standard used to represent characters and symbols from different writing systems. It was developed in the 1980s. Today, it is used in atmost every computing device and allows users to type in many languages.

**Binary code** uses ones and zeros to represent information in a computer. It is the basis of all computer programs and systems, used to show text, images, audio, and video.

Codes are important tools for communication in our society.

Adapted from: https://en.wikipedia.org/

# Read the article again, look at the words in bold, and guess the meaning of the words from the context. Match the words (1-6) with their definitions (a-f).

- 1. <u>e</u> binary a) to have a limited vision or blind
- 2. pattern b) to change images or text into electronic form
- 3. retail c) a repeated decorative design
- 4. visually impaired d) the place in a shop where you pay for your goods
- 5. checkout e) using only 0 and 1 as a system of numbers
- 6. to scan f) the selling of products in stores or online, usually in small quantities.

## Label the definitions of communication codes from the text in Activity 2.

- 1) <u>Braille</u> is a communication code that uses raised dots to represent letters and numbers. It is used primarily by people who are visually impaired.
- 2) \_\_\_\_\_ is a way to make sure that computers can read and display text in any language by giving a special number to each letter, symbol, or punctuation mark.
- 3) \_\_\_\_\_ is a visual representation of data that can be read by a scanner or smartphone camera. It is used mainly in retail.
- 4) \_\_\_\_\_ is a type of barcode that can be scanned by a smartphone camera to access information, such as a website or contact information. It is used in marketing, advertising, etc.
- 5) \_\_\_\_\_ is a way to show data using only two numbers, which are 0 and 1. This method is commonly used in computing to store and process information.
- 6) \_\_\_\_\_ is a communication code that uses dots and dashes to represent letters and numbers. It is used mainly in telegraphy.

6 SPEAKING Work in pairs/groups.

Code a short message with the help of the QR code. Present it to your peers and have them decode the message.

7 🖹

INDIVIDUAL WORK Choose one communication code (e.g. Morse code, binary code, QR code, Braille, Unicode, or barcode), surf the Internet and do research on it. Prepare a short presentation on how it works, and what it is used for, include some examples of its use in everyday life.

SPEAKING Discuss the questions in pairs /groups.

- 1. What is body language and why is it important in communication?
- 2. Are there cultural differences in body language? If so, what are some examples?
- 9 Match...
- a) the body language (1-4) with their meanings (a-d).
- 1. <u>b</u> shoulder shrug
- 2. arms crossed
- 3. foot tapping
- 4. hand to forehead (facepalm)

- a) Oops, I messed up
- b) I don't know
- c) I'm not pleased
- d) Hurry up, I'm waiting
- b) facial expressions (1-4) with their meanings (a-e).
- 1. <u>c</u> wrinkled brow
- 2. eyes and mouth wide open
- 3. rolling eyes
- 4. teeth clenched and head shaking quickly
- a) I'm so surprised
- b) Brr, it's cold
- c) I am confused
- d) I'm annoyed with you
- c) the hand gestures (1-4) with their meanings (a-e).
- 1.  $\underline{d}$  thumbs up
- 2. palm held out to shake
- 3. high-five
- 4. palm cupped

- a) Nice to meet you
- b) Congratulations/We did it!
- c) Please give me some money
- d) Sounds good/Yes
- Read the article about body language and label the paragraphs (1-4).

Body Language Gestures Posture Facial Expressions

<u>1 Body language</u> is a form of non-verbal communication that uses gestures, facial expressions, and posture to express information. It can help you understand better the emotions and intentions of others, and can also help you communicate more effectively.

are perhaps the most important aspect of body language. Our faces are very expressive, and our expressions can show a lot of of emotions, including happiness, sadness, anger, and fear. A smile, for example, can mean that a person is happy, while rolling eyes can mean that he is angrv.

are another important aspect of body language. These include movements of the hands and arms and other physical movements such as shaking the head. They can communicate different messages, such as agreement, disagreement, or uncertaintly.

is the way in which we hold ourselves. It can tell a lot about our confidence, our mood, and even our level of interest in a situation. For example, standing up straight with our shoulders back can mean that we are confident and attentive.

#### Read the article again and match the corresponding body language (1-5) with their descriptions (a-e).

- 1. <u>d</u> Physical distance
- 2. Smile
- 3. Posture
- 4. Hand gestures
- 5. Eye contact

- a) Stand up straight and confident.
- b) Show a friendly expression.
- c) Look in the eyes of a person to show you're listening.
- d) Stand close to or far from the person.
- e) Use your hands to be more expressive in your ideas.



Work in pairs/groups.

#### Choose a role: one person will be the speaker, and the other person will be the observer.

Speaker: Choose a topic (memorable childhood experience/ hobbies and interests/ important achievements, etc.) and talk about it for one minute.

Observer: Watch the speaker's body language closely. After one minute, describe what you noticed about the speaker's body language, like posture, facial expressions, and hand gestures.

Speaker: Think about your body language during the talk. Explain why you think you used that body language to communicate your messages.



**INDIVIDUAL WORK** Talk to one of your family members or neighbors about their childhood and take note what verbal and non-verbal forms of communication they use.

Write down your observations for the situation to be able to report it to the class. Use the following questions as a guide:

What are the main facial expressions you see? What is the posture of each person?

Do they use any gestures? If so, what do they mean?

Do you notice any eye contact?

Example:

#### Observations

My mom is smiling and nodding her head a lot when she talks about the food her mom used to make.

#### **Analysis**

My mom's smile and nods show that she is happy remembering the food her mom used to make.

#### Unit 4.6

# **English in Use**

I can use tag questions to confirm my statement or opinion. I can use interjections and emojis to express my emotions and reactions.

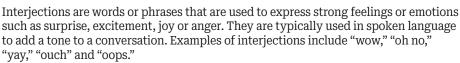


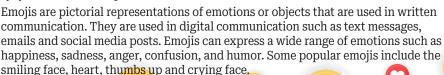
**SPEAKING** 

Discuss the questions in pairs /groups.

- 1. What are some of the most common interjections in your language?
- 2. Do you think that emojis and interjections are an effective way to express tone and mood in written communication? Why/Why not?
- Read the information about interjections and emojis and decide what message or emotions they express.

INTERJECTIONS AND EMOJIS ARE BOTII FORMS
OF NON-VERBAL COMMUNICATION THAT
EXPRESS EMOTIONS OR REACTIONS.







Emotions, enthusiasm, surprise, and appreciation can also be expressed in conversations with interjections. Read the information in the bubbles and fill in the blanks (1-6) with interjections.



Source: https://en.wikipedia.org/

"Oops!" regret. "Phew!" - relief or gratitude. "Aww!" positive emotion

"Yay!" - joy, happiness, or excitement.

"Ugh!" annoyance.

- 1. " Yay , I finally finished my project!"
- 2. "\_\_\_\_\_, the new messaging app has so many new emojis!"
- 3. " \_\_\_\_\_, I accidentally sent a text to the wrong person."
- 4. "\_\_\_\_\_\_, I finally managed to schedule a video call with my friends."
- 5. "\_\_\_\_\_\_, my grandma sent me a sweet text message wishing me good luck on my exam."
- 6. "\_\_\_\_\_, I can't hear you clearly on this phone call, there's too much background noise."

# Read the conversation and say which sentence expresses

enthusiasm	excitement
surprise	appreciation

John: "Oh my God, have you seen it yet?"



2. Mary: "Seen what?"

- 3. John: "I just got an email from our teacher saying we're getting an extra weekend for the class project!" 💸
- 4. Mary: "Really? That's amazing news!" 😮
- 5. John: "I know, right? I can't believe it!" 🌅
- 6. Mary: "That's so great! We're lucky that we have this teacher, aren't we?" 😊



7. John: "Yeah, we really are. Don't you think so?" (a)

- 8. Mary: "Absolutely! I heard the other class has too much work, but we don't, do we? We always have time to rest after we're done studying."
- 9. John: "That's for sure. We're lucky we're in this class together, aren't we?" 💕

#### **Grammar Reference**

#### TAG QUESTIONS

"That's so great! We're lucky to work here, aren't we?"

"We do not have too much work, do we?"

Tag questions are used to confirm the information you already think is true. ("We're lucky to have this teacher, aren't we?")

When the statement is affirmative, the tag is negative. When the statement is negative, the tag is affirmative.

Use the same verb tense or modal in the tag question as in the main statement.

#### Affirmative statements

You're happy, aren't you? She speaks English, **doesn't she**? He's going to drive, isn't he? They'll come soon, won't they? There are a lot of rules, *aren't there*? You were speaking, weren't you? They finally spoke, *didn't they*? It's been a great project, *hasn't it*? Helen would like to go, **wouldn't she**? Mark and Tim can hear me, can't they?

#### Negative Statements

You're not angry, *are you*? I don't want it, **do I**? We're not going to eat here, are we? It won't be long, will it? He wasn't joking, **was he**? There isn't any water in the jar, **is there**? We didn't know, **did we**? She hasn't told me about that, *has she*? You wouldn't do that, **would you**? He can't speak Japanese, *can he*?

#### Note:

"I am"..... "aren't I?" "I used to"...... "didn't I?" Imperative ...... "will/won't you?" "Let's" ...... "shall we?" "Let me/him", etc . ..... "will/won't you?" If we are **sure** of what we are asking and we don't expect an answer, the voice goes **down** (falling intonation).

This computer works properly, doesn't it?

If we are **not sure** and we expect an answer, the voice goes up (rising intonation).

She is a journalist, isn't she? (not sure)

# 5 Complete each statement with the correct tag question.

1.	"It's not clear what we need to do, <u>is it</u> ?"	
2.	"We should discuss this further,	_?"
3.	"You understand what I'm saying,	?
4.	"That makes sense,?"	
5.	"We had to find a solution,?"	

6. "Let's meet tomorrow, \_\_\_\_?"

**● ● 3.5** 

Listen to the pronunciation of the sentences in Activity 5 and check whether the speaker is sure or not sure of what he is asking.

**7** SPEAKING Work in pairs /groups.

Take turns making statements about your tasks at school and creating tag questions to go with them. Incorporate interjections into the tag questions. Present the tag questions with interjections to the class using different intonations and facial expressions to show different emotions.

*Example:* "We need to finish the project by Friday, don't we? Ugh!" or "She's presenting her research findings tomorrow, isn't she? Wow!"



INDIVIDUAL WORK Write down any statements with tag questions or interjections you hear during the day from your family, friends or teachers, translate them into English.

#### SELF-ASSESSMENT

Which box accurately describes your skills?								
Competencies	I can do without mistakes and help my peers.	I make some mistakes but they are not serious.	I may need some help.	I cannot do it.				
Use different modes of communication to decode meaning.								
Use tag questions to confirm my statement or opinion.								
Use interjections and emojis to express my emotions and reactions								

#### Unit 4.7

# Writing

I can write a blog post expressing my own voice and style.



# 1 %

#### **SPEAKING**

#### Discuss the questions in pairs /groups.

- 1. What types of blogs do you like to read? Explain.
- 2. What makes a blog post interesting and engaging to read?
- 3. Do you think blogging is a good way to express yourself and share your ideas? Why/Why not?

## Match the words (1-5) with their definitions (a-d).

- 1. <u>d</u> chat room
- 2. blogger
- 3. to log into
- 4. to capture

- a) to take a picture of something using a camera
- b) to start using a computer system by giving a password
- c) someone who writes and shares content on a blog
- d) a part of the internet where people can communicate by writing messages to each other

# 3



#### Listen to the blog about the news in the blogosphere and answer the questions. There may be more than one right answer.

- 1. What are some tools bloggers can use to create posts?
  - a) Only a computer
  - b) Only a digital camera
  - c) Both a computer and a digital camera
- 2. How can bloggers connect with their followers?
  - a) By sending emails
  - b) Via social media
  - c) By sending text messages
- 3. What are some ways that bloggers can create and post content to their blog?
  - a) By downloading an app
  - b) By uploading an app
  - c) By using a high-speed internet connection
- 4. What is a digital assistant and how can it help bloggers?
  - a) A tool that helps bloggers find new followers
  - b) A tool that assists with research or answering questions in blog posts
  - c) A tool that helps bloggers delete unwanted comments on their posts
- 5. What are some examples of topics that bloggers might cover on their blog?
  - a) Personal experiences or social issues
  - b) News reviews
  - c) Cooking recipes
- 6. What are some tips for bloggers to be successful?
  - a) Behave negatively towards their audience
  - b) Engage with their audience
  - c) Be unresponsive to their audience

Read the steps on how to write a blog post and say how you should choose a topic, plan and write your post, edit and revise it, add visuals, publish your post, and, finally, promote it.

# **Blog Post**

Writing a blog can be a great way to share your thoughts, ideas and experiences with others. Here are some steps to help you create or write a blog



# PRODUCTIVITY TIPS

**Choose a Topic:** Choose a topic that interests you and that you have some knowledge or experience with. This could be a hobby, a personal experience, a news story or anything else that you like.

**Plan Your Post:** Before you start writing, make a plan for your blog post. Decide on the main points you want to cover and organize them in a logical order.

**Write Your Post:** Start writing your blog post, keeping in mind your audience and your topic. Use clear language and avoid difficult sentences or vocabulary. Use paragraphs to break up your text and make it easier to read.

**Edit and Revise:** Once you have written your post, take a break and then come back to it later to edit and revise. Check for grammar and spelling errors, and make sure your ideas are presented clearly.

**Add Visuals:** Consider adding visuals, such as images or videos, to make your blog post more engaging.

Adapted from: https://www.hostinger.com/tutorials/how-to-write-a-blog-post

Read the parts of a blog and fill in the blanks with the missing expressions below.

summarizes the main

sets the tone and context

presents the author's ideas

## **How to write A Blog**

#### A blog typically consists of:

- a title
  - an introduction that of the post
- the main body (which\_\_\_\_ and arguments)
- a conclusion (that points)

Additionally, a blog may include **an author bio**, **a comments section**, **tags/categories** for easy navigation, **images/visuals** to improve the quality of the post and make it more engaging, and **links** to other relevant content.





**WRITING** 

Work in pairs/groups.

Discuss different topics for a blog that might interest teenagers like yourselves.



**INDIVIDUAL WORK** Do some research on the topic of your choice and write down the important information you would like to include in your blog post.



**SPEAKING** 

Work in pairs/groups.

Brainstorm and choose a topic for your blog. It can be related to current events, a hobby, or something you have experienced.





**WRITING** 

Work in pairs/groups.

Take a few minutes to prepare your blog post. You should include the following information:

- Topic of your blog post (*Example*: Communicating Better with Friends Online)
- Target audience (*Example*: Teenagers who use social media and messaging apps)
- Main ideas or arguments (Example: Tips for polite online communication, how to handle disagreements, staying safe online)
- Supporting evidence or examples (Example: Examples of positive and negative online interactions, real-life stories from teens)
- Call-to-action (Example: Practice kindness online, ask for help if needed, share tips with friends)

Present the blog to the class. After each presentation, the class provides feedback. (Did you understand the topic? Was the targeted audience clear? Did they provide enough evidence or examples to support their argument?)





INDIVIDUAL WORK Use Activity 9 as a model and write a blog post on a topic of your choice. Decide who you want to read your post and what tone you'll use. Will it be serious or fun? Follow these steps:

- Research your topic using reliable sources.
- Organize your ideas into an introduction, body, and conclusion.
- Write your post clearly.
- Include images or videos if needed.
- Edit and proofread your post for errors.
- Share your blog with your classmates.

#### Unit 4.8

# **Speaking**

I can show cultural awareness and sensitivity in communication in today's globalized world.



# 1 %

#### **SPEAKING**

#### Discuss the questions in pairs /groups.

- 1. Have you ever been to another country or talked with people from a different culture? What were the challenges you faced?
- 2. What are some of the ways people communicate without words?

## 2 Match the words (1-6) with their definitions (a-f).

- <u>e</u> complicated
   a) willing to listen to other people and consider new ideas
   awareness
   open-minded
   to watch carefully the way something happens
   curious
   to get something that is useful, especially over a period of time
   to observe
   to gain
   knowing that something exists and is important
- 3 (4)) 4.7

# Listen to the article about the importance of intercultural awareness and decide whether the statements below are True or False.

1.	When people go backpacking around the world, they meet people who behave similarly in different cultures.	T/F
2.	Learning about other cultures requires being respectful and open.	T/F
3.	To avoid misunderstandings, it is essential to pay no attention to cultural differences.	T/F
4.	Exchanging different points of view and working on them together as one big community helps gain intercultural awareness.	T/F
5.	A very simple thing such as greeting somebody is the same everywhere.	T/F
6.	Never share your own customs and culture or your intercultural experiences with friends or other people.	T/F

# 4

# Read the article about the value of communication in Armenian culture and answer the questions.

- 1. How do Armenians use non-verbal communication to express their emotions?
- 2. What role do family gatherings play in Armenian culture?
- 3. How do Armenians use communication to maintain strong relationships with family and friends?
- 4. How do Armenians show respect to elders and authority figures in their communication?
- 5. What are some examples of how Armenians express hospitality, respect, and kindness through communication?

## **CULTURE VALUES**

Armenians place a high value on communication, both verbal and non-verbal, as it is an important part of their culture. Communication is seen as a way to establish and maintain strong relationships with family, friends and the community. Armenians are generally warm and hospitable, and communication is a necessary tool for expressing hospitality, respect and kindness.

Armenians are known for their direct and emotional communication style, and they often use gestures, facial expressions and intonation to express their thoughts and feelings. Non-verbal communication is particularly important in Armenian culture, and it is often used to express emotions that are not easy to put into words.

Family and community ties are very valuable for Armenians. This is often done through regular communication, such as frequent visits and phone calls. Family gatherings are an important part of Armenian culture, and they provide an opportunity for people to come together and communicate with one another.

Armenians' attitude towards communication is honesty, authenticity, and sincerity in their interactions with others. They are often direct in their communication style and expect the same from others. Respect for elders and authority figures and communication with these individuals is often characterized by politeness.

Overall, communication in Armenian culture plays a significant role in maintaining strong relationships within families and communities.



**SPEAKING** 

Work in pairs/groups.

Compare Armenian communication style with other cultures you know. Find three similarities and three differences.





6 INDIVIDUAL WORK Write a paragraph (100-120 words) about why it is sometimes hard for people from different cultures to understand each other. Give examples of problems this can cause. Then, suggest ways to make communication better.

#### SELF-ASSESSMENT

Which box accurately describes your skills?								
Competencies	I can do without mistakes and help my peers.	I make some mistakes but they are not serious.	I may need some help.	I cannot do it.				
Write a blog post expressing my own voice and style.								
Show cultural awareness and sensitivity in communication in today's globalized world.								

### **VALUES AND CULTURE**

Read the statements below and explain why you agree or disagree with them. Give specific examples of how and why these statements may be true or false.

- It's important to listen carefully to others when they speak, whether it's face-to-face or written communication.
- Understanding both words and body language helps us connect better with others and build trust.
- Adapting to different communication styles means we respect how others express themselves.
- Showing respect for someone's culture and customs, even if they're different from yours, is essential for building good relationships.
- Being open-minded and curious about other cultures can lead to exciting discoveries and new friendships.
- Different cultures may have unique ways of communicating but technology has made the
  world more connected.

## **Unit Review**

### **VOCABULARY**

1	Fill in the blank with the correct word in the box.
---	---

blo	og posture fe	edba	ack	emoji	code	gesture		
	A <u>blog</u> is a website where a perso			_		O		
	is the response or reaction				-	-		
	verbal or non-verbal.	- 6-1	011 to a 1110000	igo or a po	Jon, Willon Guil R	, o ordinor		
3.	is the position in which yo	ou h	old your body	when star	iding or sitting.			
4.	An is a small digital image	use	d to express a	n idea or e	notion on social	media, on		
	the internet, in emails.							
	A is a movement of the ha				_	_		
6.	Ais a system of words, let	ters,	or signs used	l to represe	nt a message in a	secret form.		
2	Match the type of commun	iica	tion (1-6) w	ith its ex	amples (a-f).			
1.	<u>b</u> Mass Communication	a)	images, video	os, graphs				
2.	Digital communication	b)			evision, radio, new			
3.	Written communication			•	sage to many peop	ole at once		
4.	Verbal communication		spoken or wr					
5.	Visual communication		emails, letter		-			
6.	Non-verbal communication		body languag		-	,		
		I)	media, and vi		il, instant messagi encing	ing, social		
GI	RAMMAR		,					
9		ton	oog with th	o nost sin	nlo or noct no	foot tonco		
J	Complete the following sen	iten	ices with the	e past siii	pie or past per	iect tense.		
1.	We <u>had finished</u> (finish) the project	ct be	fore the deadl	line.				
2.	The conference had started by the	time	e we (arri	ive) at the v	enue.			
3.	The team (communicate) for	weel	ks before the i	mportant p	resentation.			
	. Bill realized that he (misunderstand) the message after he left the meeting.							
	Janet (call) her friend after s							
6.	Emily (practise) her speech se	ever	al times before	e she gave t	he big presentatio	n.		
4	Write sentences using tag	que	stions.					
1.	You didn't send the email to your b	oss.	, did you?					
	Lisa's a great listener,?							
3.	They can't understand the informa	atior	n properly,	?				
	Roger spoke clearly during the pre							
5.	We need to confirm the details,		?					
6.	She will give you feedback on the	prop	osal,	?				

## 5 Report the sentences below.

- 1. Jenna said to me: "I had a long phone conversation with my grandma yesterday."

  Jenna told me that she had had a long phone conversation with her grandma the day before.
- 2. Helen said to Ann: "Bill has just left a voice message for his teammate to discuss their group project."
- 3. Ava said: "Emma will have a virtual study session with her classmates over Zoom tomorrow."
- 4. Sophia said to her mother: "I am writing a letter to my pen pal in another country now."
- 5. Mary said to David: "Betty's best friend chatted with her on a video call."
- 6. Maya said: "My sister is practising her presentation in front of the mirror to improve her speaking skills."

#### **READING**



# Read the tips on how to communicate effectively and match the headings (1-5) with the paragraphs (a-e).

1. Listen actively

2. Be clear

3. Use nonverbal communication

4. Be respectful

5. Stay focused

- a. \_\_\_\_ Take the time to understand how others see things and listen carefully when they talk. Paying attention to what they say shows you care about their thoughts and feelings, and it helps build trust.
- b. \_\_\_\_ Making eye contact with the person you are communicating with is a simple yet powerful way to show that you are engaged and present in the conversation. Using facial expressions such as smiling or raising your eyebrows can add depth and meaning to your words. Similarly, using body language such as leaning forward, gesturing, or nodding can help show you're actively listening and participating in the conversation.
- c. \_\_\_\_ Using a respectful tone shows that you respect the other person and value their opinions. It creates a positive atmosphere for communication and helps to build trust between you and the person you are communicating with.
- d. \_\_\_\_\_ People are more likely to understand what you are trying to say if you use language that is easy to understand. This is particularly important when communicating with people who may not speak the same language as you or who may have difficulty understanding complex language.
- e. \_\_\_\_ If you are multitasking or checking your phone, it can give the impression that you are not interested in what they say or that you don't value their time. Also, it is easy to miss important details or misunderstand their message. This can cause problems in your relationship or communication.

#### **SPEAKING**



#### SPEAKING

#### Discuss the questions in pairs/groups.

- 1. How does technology affect our ability to communicate effectively? Are we better or worse at communicating with others now than we were in the past?
- 2. How does culture impact the way we communicate with others? What misunderstandings can arise from cultural differences in communication styles?

### WORD LIST

#### VOCABULARY

approach /ə'prəut[/ behavior /bɪˈheɪvjər/ characteristic / kærəktə rıstık/ clarity /'klærəti/ confused /kənˈfjuːzd/ engage /in'geid3/ equally /'i:kwəli/ essential /r'senfl/ instant /'instənt/ prevent /pri'vent/ process /'praises/ receive /rɪ'siːv/ respond /ri'spa:nd/ scent /sent/ solution /səˈluʃn/

#### **GRAMMAR**

aid /eid/
announcement /
ə'naunsmənt/
audience /'ɔdiəns/
emotion /ɪ'məuʃn/
exchange /ɪks'tʃeɪndʒ/
facial /'feɪʃl/
gesture /'dʒestʃər/
graph /græf/
posture /'pɑ:stʃər/
sign /saɪn/
visual /'vɪʒuəl/

#### LISTENING

deliver /dɪ'lɪvər/
drum /drʌm/
entertainment /
ˌɛntər'teɪnmənt/
era/'ɪrə/, /'erə/
evolve /ɪ'vɑːlv/
gradually /'grædʒuəli/
immediately /ɪ'midiətli/

increased /in'kri:st/
influence /'influens/
innovation /,inə'veiʃn/
instantly /'instəntli/
media /'midiə/
pigeon /'pɪdʒən/
revolutionary /,rɛvə'luʃə,nɛri/
whistle /'wisl/

#### **GRAMMAR**

adapt /ə'dæpt/
anecdote /'ænik,dout/
colleague /'kɑlig/
crucial /'kruʃl/
efficient /i'fɪʃnt/
exact /ɪg'zækt/
impersonal /ɪm'pərsənl/
generation /,dʒɛnə'reɪʃn/
preference /'prɛfərəns/
quotation /kwou'teɪʃn/

#### READING

access /'æksɛs/ advertising /'ædvər,taizin/ aspect /'æspekt/ basis /'beisəs/ binary /ˈbaɪnəri/ brow /brau/ dash /dæ[/ data /'deɪtə/ , /'dætə/ emoji /ı'məudzi/ impaired /im'perd/ retail /'ri:teil/ rolling /'roulin/ scanner /'skænər/ shrug / [rʌq/ society /səˈsaɪəti/ straight /streit/ telegraphy /təˈlɛgrəfi/ wrinkled /'rɪŋkld/

#### **ENGLISH IN USE**

absolutely / æbsə 'lutli/

admiration /,ædmə'reɪʃn/
amazement /ə'meɪzmənt/
annoyance /ə'nɔɪəns/
appreciation /ə,pri:ʃi'eɪʃn/
confirm /kən'fərm/
excitement /ik'saɪtmənt/
enthusiasm /ɪn'θu:ziæzəm/
gratitude /'græṭə,tud/
interjection /,ɪntər'dʒekʃn/
regret /rɪ'grɛt/
research /'risərtʃ/, /rɪ'sərtʃ/
sympathy /'sɪmpəθi/

#### **WRITING**

capture /'kæptʃər/
dial /'daɪəl/
digital /'dɪdʒətl/
inspiration /ˌɪnspəˈreɪʃn/
paragraph /'pærəˌgræf/
promote /prəˈmout/
proofread/'pruːfriːd/
reliable /rɪˈlaɪəbl/
via /'viə/, /'vaɪə/

#### **SPEAKING**

awareness /əˈwɛrnəs/ authority /əˈθɔrəti/ curious /ˈkjʊriəs/ gain /geɪn/ hospitable/ˈhɑːspɪtəbl/

#### **UNIT REVIEW**

atmosphere /ˈætməsˌfir/
complex /kəmˈplɛks/, /
ˈkɑmplɛks/
depth /dɛpθ/
eyebrow /ˈaɪbrau/
virtual /ˈvərtʃuəl/

https://www.oxfordlearnersdictionaries.com/definition/american\_english



#### **UNIT 5**

## MEDIA AND NEWS

I can use mediarelated words to talk about current events.

Unit 5.1

# Vocabulary



**SPEAKING** 

# Discuss the questions in pairs/groups.

- 1. Do you like watching or reading the news? Why/Why not?
- 2. Why do many people not watch TV now? Explain.



Read the text and answer the questions.



Media plays a significant role in providing information, entertainment, and connecting people across the globe.

#### Who is the viewer?

If you watch television shows, movies, or videos, you are a viewer. As a viewer, you can enjoy a wide range of content; you can see educational programs to get more information. You can see thrilling adventures and hear heartwarming stories that can entertain you, or you can watch the news to know what is going on in the world.

#### What is a subscription?

Once you really like a particular TV show or online channel, you may want to subscribe to it. Subscribing means signing up to receive regular updates and access to the content that the channel provides. By subscribing, you won't miss any episodes of your favorite show or any new videos from your favorite content creator.

#### What does 'live' mean?

In today's fast world, the media also offers the opportunity to watch events as they happen, sometimes in real time. This feature, commonly known as "live", allows you to see important moments, such as sports events, concerts, or news conferences as if you were there personally.

#### What is a headline?

A headline is a short title or summary that attracts attention. Its main aim is to get the reader's interest and provide a quick overview of the main point. A headline also helps attract readers to read the content further. Headlines are carefully written to be interesting, informative, and engaging. They are an important tool in keeping the audience's attention.

#### What are 'current affairs'?

Current events refer to the events and topics that are happening at the present time. Media covers current events to help people stay updated on the latest news, politics, and societal issues. Being aware of current events is essential for active citizenship and participating in discussions about the world around us.

#### What is a 'leak'?

A 'leak' is when secret information about important events is shared with the media before it's supposed to be. When this happens, people become really curious and excited about things they didn't know before.

# $\frac{3}{3}$ Match the pictures below with the words given.

viewer subscription live headline current events leak Example: viewer -a b  $\boldsymbol{\mathcal{C}}$ a f Fill in the blanks with the words given below. headline leak subscription viewer current events live 1. Media is a way to share information with many people. When you watch a movie on TV or on a computer, you become a \_\_\_\_\_. 2. Some people pay for a \_\_\_\_\_\_to see their favorite shows or movies. 3. News channels often show events happening \_\_\_\_\_, which means they are going on as you watch them. 4. A is the title of a news story. 5. \_\_\_\_\_ are events happening in the world today. 6. Sometimes, secret information may \_\_\_\_\_ out to the public. **◄**® 5.1 Listen and check. **◄**® 5.2 **PRONUNCIATION** Tick the words you hear and mark the stressed syllable. *Example:* √ sub - **SCRIBE** subscribe afraid view events leak headache viewer live subscription headline

current

## Complete the sentences so that they are true.

8	SPEAKING Work in pairs/groups.
ó.	I want to read the news that leaks from
5.	In our family myalways watches current events on TV
ļ.	I hate headlines that start with
3.	I sometimes watch live streams because they are
2.	I have subscribed to
L.	My is the most enthusiastic viewer in our family.

In your groups, describe what means of media different age groups in your neighborhood follow and why you think they prefer that one.

*Example:* Old people in my community usually watch TV; they are TV viewers. They do not need to subscribe to the channels. They watch the news every day and then discuss it with their neighbors...



**INDIVIDUAL WORK** Choose one age group and give details about their news preferences and who they typically discuss it with and why.

#### Unit 5.2

## Grammar

I can use the Passive to speak about different means of media.







#### **SPEAKING**

#### Discuss the question in pairs/groups.

- 1. What means of modern media do you know? Explain.
- 2. Which ones do you like using most? Explain.







7

**◄**® **5.3** 

Listen to the text on different means of media and fill in the blanks.

Social media, like Facebook, Instagram, Twitter, and TikTok, (1) by a lot of people who post photos, videos, as well as like, comment, or share any content to connect with others.
YouTube is a large platform where videos of all kinds (2), from tutorials to learn different skills to humorous skits and music covers. The videos (3), comments are left, and channels (4) to for new videos.
Podcasts are like audio shows that cover all kinds of topics, such as news reports, stories, interviews, and hobbies. People can listen to podcasts whenever they want: being in the car or working out. Podcasts are a way for people to have deep conversations and share knowledge with others.

All of these digital platforms e)\_\_\_\_\_ to share information, connect with others, and learn new things. They make the internet a fun and interesting place for lots of people.

- Read the statements and underline the verbs. Then, think about and decide who does the actions in the sentences below.
- 1) The videos are watched, comments are left, and channels are subscribed to for new videos.
- 2) Videos of all kinds are uploaded online.
- 3) All of these digital platforms are used often.

#### **Grammar Reference**

#### THE PASSIVE

We use Passive forms when the person or thing that causes the action is either unknown, unimportant, or obvious.

We use by + person (or thing) if we want to mention who (or what) did the action.

**Present:** We use Passive forms in the present to refer to the action/s that is/are done by the subject in the present.

to be (am, is, are) + Verb 3.

e.g.

The video is uploaded.

The comments are left.

/? /Is a congratulatory message sent to you?

/-/ Her post **is not liked** by many people.

**Past:** We use Passive forms in the past to refer to the action/s that was/were done by the subject in the past.

to be (was, were) + Verb 3.

e.g.

The video was uploaded.

The comments were left.

/? /Was a congratulatory message sent to you?

/-/ Her post was not liked by many people.

Adapted from: https://www.perfect-english-grammar.com/passive.html

## 4

#### Choose the correct form of the verb.

Example: The latest blockbuster movie was shown/showed at the local cinema.

- 1. An exciting adventure story was told/told by a well-known storyteller at the public library.
- 2. The talented graphic designer *created/was created* a great digital artwork.
- 3. The breaking news story was reported/reported on the evening news broadcast.
- 4. The viral video was shared/shared by millions of users across social media platforms.
- 5. The wonderful podcast series produced/was produced by a team of talented audio engineers.

# Tick those sentences where the doer of the action is not important. Give reasons.

Example:

V	The cake was baked by a local baker. (The not given)	ie bake	er may not be important since the name is
	The report was written by the team who finished the work.  The building is constructed by a construction company.  A mistake in passive voice is usually made by students.	0	The movie was directed by Steven Spielberg.  The prize was won by a talented musician.  The letter was sent by the secretary.
	_		



**SPEAKING** 

Work in pairs/groups.

In your groups, choose one means of media (Instagram, YouTube, Twitter, etc.) and write a short description of how and why it is used.

*Example:* YouTube is used all over the world for watching and sharing videos. Videos on various topics are uploaded, and they can be watched at your convenience. Comments are left and videos are shared with others. YouTube helps talents and ideas be shared with a global audience.

# 7 INDIVIDUAL WORK Write an 80-word paragraph about your favorite media describing why and how it is used.

- **SPEAKING**

Discuss the question in pairs/groups.

- 1. What do you think about live videos? Explain.
- 2. What video have you watched recently that you really liked? Explain.
- Read the text about streaming videos.
- a) Read the sentences where passive forms are used.
- b) Why do you think passive forms are used in the text?

Streaming videos are widely used to watch videos world wide, as creators upload and share content on various platforms. A range of videos, including movies, TV shows, music videos, and educational content, is available for viewers to enjoy. These videos are easily accessible on computers, smartphones, or smart TVs. Additionally, algorithms are used to recommend videos based on users' interests and viewing history.

The popularity of streaming videos makes content creators specialize in producing engaging content for their audiences. These creators often gather loyal fans and can make money through ads or subscriptions on platforms.

Furthermore, viewers can show interest by liking, commenting, and sharing videos with their social networks. This engagement drives a sense of community and helps promote videos and creators, driving further visibility and growth.

Overall, being able to stream videos has transformed the way we consume media and entertainment, providing easy access, diverse content, and interactive experiences for audiences worldwide.



#### Complete the sentences using passive forms of the verb either in present or past.

- 1. Streamed videos are watched by millions of people in the world.
- 2. Watching videos online ...
- 3. Accessing streaming platforms ...
- 4. Interesting videos ...
- 5. Inappropriate videos ...

# 11 W... SPEAKING Work in pairs/groups.

Create a to-do list for those who want to stream interesting videos. Some ideas are given:

- What is shown in the video? →

  Decide on a video topic
- Which platform is used to upload the video?



**12** 

INDIVIDUAL WORK Think of an idea you would like to shoot a video on. Use the questions created from Activity 10 and describe your plan to the class.

*Example:* I would like to prepare a video about a school day. The video is uploaded on YouTube. It is recommended for school children. The school's typical day is shown in the video. Children are asked questions. Interesting moments are recorded. The video is shown so that other children can share their own videos about their schools.

#### **SELF-ASSESSMENT**

Which box accurately describes your skills?									
Competencies	I can do without mistakes and help my peers.	I make some mistakes but they are not serious.	I may need some help.	I cannot do it.					
Use the words related to the media to talk about it.									
Use the Passive to speak about different means of media									

#### Unit 5.3

# Listening

I can identify key elements of cyber security and give reasons why it is important.





#### **SPEAKING**

#### Discuss the questions in pairs/groups.

4. VPN

- 1. Do you think that using media is safe? Why/Why not?
- 2. Is it safe to share personal information on social media? Why/Why not?

## Read the sentences and try to guess the meaning of the underlined words.


- 1. There's a lot of malware online, bad software that can harm your computer.
- 2. To keep your secrets safe, there's an advanced computer system called encryption.
- 3. A firewall acts like a strong wall, blocking bad things from entering your computer.
- 4. Phishing is a trick where people send fake emails or text messages to steal your information.
- 5. A <u>VPN</u> is a special tunnel that hides your location when you're using the internet.
- 6. Botnets are like armies of zombie computers working together to do bad things.

3. phishing

## 3 Match the words 1-6 with the pictures a-f.









5. encryption

f



6. botnets



Malware is good software.
 Phishing is a trick to steal information.
 Encryption makes messages public.
 Botnets are armies of real people.
 Staying safe in the online world is not important.

e

Listen and choose the recommendations that are mentioned in **◄**® 5.5 the audio. What other recommendations can you think of?

- Keep personal information private.
- (b) Avoid sharing sensitive information online.
- С Regularly review your online accounts.
- (d) Use strong passwords.
- Report any suspicious or fake information. (e)
- (f) Avoid suspicious links or emails.
- Install an antivirus program.





6 INDIVIDUAL WORK In your groups, prepare a poster presentation on "Why is Cybersecurity important?".

#### Unit 5.4

## Grammar

I can talk about the future of the media using Future Passive.







#### **SPEAKING**

#### Discuss the questions in pairs /groups.

- 1. What kind of fun things do you think we will see in the media in the future? Explain.
- Do you think we will see more robots in the media? Why/Why not?





# Read the text and decide if the actions in bold will happen in

Media will be transformed in the future by advanced technology. News will be delivered to people in new and exciting ways. Instead of just watching the news on television, people will be **shown** interactive holograms of reporters giving updates right in their living rooms.

Magazines will be replaced by digital screens that will display animated articles and videos. People will be able to touch the screen to interact with the content.

Books will be read in a whole new manner. Instead of going through pages, stories will be told by artificial intelligence, bringing characters to life through voice and sound effects.

Overall, the way we receive information will be revolutionized by technology, making the media a more interactive and engaging experience for everyone.

#### **Grammar Reference**

#### THE FUTURE PASSIVE

We use will be + past participle of the main verb.

Example:

The media will be organized by robots.

The media will be made more fun.

We use Future Passive forms to refer to something that will happen to the subject in the future without saying who will do it.

/?/ Will the media be organized by robots?

/-/ The media **will not be organized** by robots.

Adapted from: Michael Swan'PracticalEnglishUsage'Thrud Edition, Oxford University Press, 2005

## Make these statements future passive.

- 1. They will make better films in the future.  $\longrightarrow$  Better films will be made in the future.
- 2. Robots will make more interesting movies.
- 3. They will report the news faster.
- 4. The news will tell people more crazy stories.
- 5. Robots will tell people how to make funnier news.
- 6. They will create better and faster online platforms.

## Correct the mistakes in the sentences.

- 1. Will more news be show shown on TV?
- 2. Documentary films will be not made in the future.
- 3. Will be more cartoons shown on TV?
- 4. Will interesting podcasts made by teenagers?
- 5. V-blogs on teenagers' lives will seen by more teenagers.
- 6. Fake news will be not reported as often

#### Read the statements and decide which ones might happen in the future. Explain why.

- 1. Smarter robots will be invented.
- 2. Interactive news will be made.
- 3. More aggressive videos will be made.
- 4. Smarter programs will not be watched very often.
- 5. More online lessons will be shown on TV.



Write 5 statements describing how the news will be delivered in the future using future passive forms of the verbs. Give reasons.

Example: The news will not be broadcast very often because people will not be interested in it anymore.





**SPEAKING** Discuss in pairs/groups.

#### In your groups, predict possible future uses of social media.

Media will be used for:

- a. sharing information about the community we live in.
- b. ...

#### Imagine that you are going to post news on social media. Choose the headline and add more information to make people on social media read your news post.

Example: A playground will be constructed next month. More children will be made happy as they will play outside and get enough fresh air. More swings will be installed.

A new school will be built in our community

A PLAYGROUND WILL BE CONSTRUCTED **NEXT MONTH** 

More houses will be built in your street

A new shop will be opened soon

**SPEAKING** Discuss in pairs/groups.

In your groups, think about what kind of developments you would like to see in your community in the future. Make a list of possible changes and discuss your list with another group.

Example: More playgrounds will be constructed. Better roads will be built.



10 INDIVIDUAL WORK Write an 80-word paragraph that can be posted in the private Facebook group on "Future developments of my community".

#### SELF-ASSESSMENT

Which box accurately describes your skills?								
Competencies	I can do without mistakes and help my peers.	I make some mistakes but they are not serious.	I may need some help.	I cannot do it.				
Identify key elements of cyber security and give reasons why it is important								
Talk about the future of the media using future passive.								

#### Unit 5.5

# Reading

I can distinguish between facts and opinions, and identify reliable sources to better analyze the media.





**SPEAKING** 

Discuss the questions in pairs/groups.

- 1. How do you usually decide if something you read or see online is true or not? Explain.
- 2. Why is it important to make sure that the news is not fake? Explain.
- 2 Look at the news headlines and guess whether they are fake or not. Explain.

"Eating Chocolate Makes You Lose Weight, Say Scientists!"

"NEW MEDICINE BEATS CANCER QUICK. BUT IT'S A SECRET!"

"Alien Spaceship Found in Desert"

"Some Medicine Might Not Be Safe for Kids, A doctor says!"



#### Read the text and answer the questions.

Media reliability is about how we can trust the information we find. We can find information in books, websites, and videos. The information we read or hear in the media should be fair and accurate. However, quite often we can find news that shows favor for one side or opinion, and this we call biased information. We must understand that it's important to look at different points of view and get information from places we can trust.

We can also look at a web address, called a domain name. It can help us know if the information is trustworthy. Websites with domain names like .gov for government domains or .edu for school domains are usually more reliable than ones with different domain names.

Moreover, when we write about something, we need to show the sources the information was taken from, such as the book, article, or website. By including our sources, we express our respect and gratitude to the authors for the work done and allow others to learn about it.

In addition, citations are very important. They help readers to know where the specific piece of information is taken from and allow them to find and access the source easily in case they need to learn more about it. Citations also make sure the writer is acknowledged for their own work.

By understanding what biased information is, and which domain names, sources, and citations to trust, we can become better at making choices about the information we possess.

- a. What does media reliability mean?
- b. How can biased information affect the way we understand news or information?
- c. How can we make sure a website is trustworthy?

# Read the text again and choose the statement that best summarizes the main idea.

- a The text talks about how we can trust all the information we find in the media.
- The text suggests checking for domain names like .gov or .edu to find reliable sources and always giving credit to the original writers by citing our sources.
- By understanding what biased information is and knowing which sources to trust, we can make better choices about the information we come across.

# 5 SPEAKING Discuss the questions in pairs/groups.

- 1. What is biased information, and why is it important to be aware of it when consuming media?
- 2. Why are sources and citations essential when creating and sharing information?



INDIVIDUAL WORK Do some research online and find one example of biased news/article/video and one example of objective/trustworthy news/article/video. Bring your arguments to explain your choices.



SPEAKING Discuss in pairs/groups.

Create a checklist that you can use to evaluate the reliability of different media sources.

Example:

$\bigcirc$	Read carefully.
------------	-----------------

Look for emotional or exaggerated words or phrases.



Read the following text and decide if the statements below are true (T) or false (F).

When we want to learn about something, we need to use sources that we can trust. Trustworthy sources help us understand the whole truth about what we are learning and give us the right information. But it's not always easy to know if a source is reliable or not. There are a few ways to check if a source is trustworthy when we do research. First, it's important to know who wrote the information and where it came from. The person who wrote it should know a lot about the topic. It's also important to think about why they wrote it. Did they just want to give information, or did they have other reasons, like trying to convince you of something? Even sources that seem serious, like educational websites, government websites, and news websites, might have their own reasons for sharing information. We need to know what these reasons are and look at different sources to find the real truth. We should also look for information that is the same in different sources and evidence that supports what the author is saying. When something is written can also tell us if it's likely to be true or not. Things that were written right when something happened are usually more accurate than things written later. For things that are happening now, newer sources are usually the best.

It's also really important to know about sources that are not good for research. Advertisements usually try to convince you to buy something, so they might not give you the real story. Personal blogs show what one person thinks, but might not be what most people think. Social media posts can have information that is not true or that is trying to make you think a certain way about something. As researchers, it's very important to check every source to make sure it's good and that we are using the right information to support what we find out.

1.	Good sources always provide accurate and unbiased information.	T/ <u>F</u>
2.	Educational websites, government websites, and news websites are always reliable sources of information.	T/F
3.	It doesn't matter when something was written for it to be trustworthy.	T/F
4.	Newer sources are generally more reliable than older sources, especially for current events.	T/F
5.	Advertisements and personal blogs are considered trustworthy sources for research.	T/F
6.	Social media posts always provide accurate and unbiased information.	T/F
	_	



**SPEAKING** 

Discuss in pairs/groups.

In your groups, choose one misconception and prepare a one-minute talk to question the idea.

**Misconception 1:** All information found on the internet is true and reliable.

Misconception 2: Just because something is printed in a book or newspaper, it must be accurate.

Misconception 3: Images and videos can never be manipulated or edited to deceive.



10 INDIVIDUAL WORK | Find a blog or article that uses facts to support its message. Check if the facts are true and tell the class what you have discovered.

Unit 5.6

# **English in Use**

I can use prepositional phrases to speak about my interest in media.







#### **SPEAKING**

#### Discuss the questions in pairs /groups.

- 1. What piece of news or information are you interested in? Explain.
- 2. What types of news or information are usually uninteresting for teenagers? Why?

# 2

# Read the paragraph and match the phrases in bold with the definitions below. One phrase is extra.

Media and news play a significant role in our daily lives. Many people are **keen on** staying updated with the latest happenings around the world. Whether it's through television, newspapers, or the internet, individuals who **are interested in** learning about current events rely on various sources of information. Some people are **good at** distinguishing reliable news from misinformation, while others may struggle with this skill. However, with practice, one can improve their ability to identify credible sources. Furthermore, individuals who are **fond of** reading and exploring different topics are more likely to be aware of the wide range of issues covered by the media. News outlets are **full of** stories about politics, science, culture, and more, providing us with valuable insights and knowledge. Sometimes, certain news stories can raise strong emotions within us, and we might find ourselves feeling **angry with** or passionate about a particular situation. Additionally, the media often seeks to find a **response to** their coverage, encouraging people to take action or engage in discussions about important matters. Overall, media and news serve as essential sources for information, education, and raising awareness in our society.

- to be interested in to want to know more about something
   really enjoy something or someone
   eager or enthusiastic about something
   have a lot of something
- 5. \_\_\_\_ know about something
- 6. \_\_\_\_\_ an answer to something

## Match the questions with the answers.

- 1. <u>c</u> "Did you catch the article about the upcoming movie releases?"
- 2. "Do you have a favorite TV host?"
- 3. "Have you heard about the recent health educational program?"
- 4. "What did you think of the article about healthy eating?"
- 5. "Did you see the report on pollution levels in the city?"
- 6. "Have you heard about the new show on wildlife conservation?"

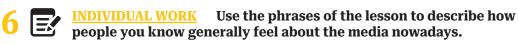
- a. "Yes, I'm aware of it. It's important to stay informed about potential risks."
- "Yes, I'm angry with the authorities for not taking stronger action to improve air quality."
- c. "No, I missed it. I'm interested in finding out what's coming out this month."
- d. "Yes, I'm really keen on watching it. I love learning about animals and their habitats."
- e. "Yeah, I'm quite fond of the morning show host. They always start my day with a smile."
- f. "I found it full of useful tips, but also full of advertisements for unhealthy snacks."

# Complete the sentences so that they are true for you.

- 1. My newsfeed is full of ...
- 2. I am really keen on ...
- 3. My parents are fond of ...
- 4. My friend is interested in ...
- 5. My father is usually angry with ...

5 SPEAKING Work in pairs/groups.

Work with a partner and discuss what type of news you both are interested in. Explain your reasons and share them with the class.



*Example:* My family is usually interested in watching daily news. For example, my father is keen on watching political news and enjoys discussing it with us in spite of the fact that he is usually angry with the news. My mother, on the other hand, is fond of watching cooking shows and likes discussing different recipes with her friends and our neighbors. Because of this, my family is usually well aware of what is happening in our country and in the world.

#### SELF-ASSESSMENT

Which box accurately describes your skills?						
Competencies	I can do without mistakes and help my peers.	I make some mistakes but they are not serious.	I may need some help.	I cannot do it.		
Distinguish between facts and opinions, identify reliable sources to better analyze the media.						
Use prepositional phrases to speak about my interest in media.						

#### Unit 5.7

# Writing







#### **SPEAKING**

#### Discuss the questions in pairs /groups.

- 1. What posts do you like reading online? Why?
- 2. Have you ever written an interesting post online? Explain.

# Which elements do you find important when planning to write a post for an online platform and explain why.

Audience Fonts Respect Your mood Tone Clarity Purpose Pictures Impact/Effect

# **?** Match the factors with their explanations.

- 1. <u>e</u> Audience a. Keep it simple: Use clear and short words to say what you mean. Don't use fancy words or complicated sentences that might confuse people.
- Respect
   b. Think about how what you post might affect you and others. Imagine how
  people might see or share it, and how they might understand it differently.
- 3. Tone c. Be nice about what others think and who they are. Don't say mean or rude things that could upset them.
- 4. Clarity
  d. Decide why you're posting: to teach, to make people laugh, to convince them of something, or to start a conversation. Make sure your message is clear and matches with what you want to achieve.
- 5. Purpose e. Think about who will read what you write. Use words and a style that fit them. Consider how old they are, what they like, and where they come from.
- 6. Impact f. Pick a tone that fits what you're saying and where you're saying it. Think about how it will make people feel, and try to be nice and polite.

## 4 Read the tips and order them in sequence.

- <u>Start with something cool:</u> Begin your introduction with something really interesting that makes people want to read more. It could be a surprising fact, a funny story, or a question that gets them thinking.
- Why it's important: Next, explain why your topic is important. Maybe it helps animals, or it's about something they care about, like sports or their favorite hobby.
- <u>Keep it easy to understand:</u> Make sure everything you say is easy to understand. Don't use big words or make it too complicated. Just be clear and to the point.
- What's coming up: Give them an idea of what they'll learn in the rest of the article. Tell them the main points or some cool things they'll find out about.
- 5 <u>Tell them what it's about:</u> After the cool start, tell them what your article is going to be about. Keep it short and simple so they know what to expect.

# 5 Which introduction do you like best. Support your opinion.

- a Have you ever thought about how the universe works? In this article, we'll talk about a science called astrophysics. It's all about studying things like stars, galaxies, and black holes. Astrophysics helps us understand the universe better. We'll learn some cool stuff about it!
- b Hey, did you know our sun is super powerful? It gives off enough energy every second to power Earth for 500,000 years! Cool, huh? Well, get ready to learn all about space in astrophysics! We'll talk about stars, galaxies, and even black holes. But why does space matter? It's not just about far-away stuff—it helps us understand everything around us, even Earth! So, let's dive into this awesome space adventure together!



Prepare a list of topics that can be interesting for teenagers to read about. Give reasons for your choices.



**INDIVIDUAL WORK** In your groups, choose a topic you would like to write about. Each of you writes your version of an introduction of the topic.

SPEAKING Work in pairs/ groups.

In your groups, choose the introduction you would like to explore more. You can make any changes and/or write another one.

# 9 Fill in the blanks with these words:

support in order interested *main* simple

**Talk more about <u>main</u> Ideas:** After you have introduced the important points at the beginning, write more about each one in separate paragraphs. Each paragraph should focus on just one main idea.

**Your Points:** Use facts, examples, or stories to back up what you're saying. This could be numbers, quotes from experts, or real-life examples that show why your points are important.

**Put Things** \_\_\_\_\_: Arrange your paragraphs in a way that makes sense. Start with the most important idea first, then move on to the next important one. You can organize them by time, importance, or how they connect to each other.

**Keep It \_\_\_\_\_:** Use clear and interesting words that everyone can understand. Don't use big words or complicated language. Make your writing colorful and exciting so people are interested in reading it.

**Keep Them** \_\_\_\_\_: Keep your readers curious by asking them questions, making them think, or inviting them to share their own thoughts and experiences.

Adapted from: https://opentextbc.ca/writingforsuccess/chapter/chapter-3-putting-ideas-into-your-own-words-and-paragraphs/

#### Think about the body paragraph for your introduction. Complete the sentences so that they develop your idea.

- 1. Another interesting thing to mention is ...
- 2. For example ...
- Because of this ...
- 4. However ...
- 5. As a result ...
- 6. To sum up ...

11 SPEAKING

Discuss in pairs/groups.

In your groups, decide on the best way to finish an article. Explain.

- Summarize the Main Points: Quickly go over the main ideas of the article. This helps to make sure your reader remembers the important stuff.
- Tell Them What to Do Next: Ask readers to do something after they finish reading. It could be to check out more articles, to share the article on social media, or to support a related cause.
- **Make Them Think:** Ask a question that makes readers think about what they just read. This helps them connect the article to their own lives and ideas.
- End with a Cool Quote: Finish off with a quote that sticks in readers' minds. Choose a quote that sums up the article and makes them think.

12 INDIVIDUAL WORK you are interested in. Write an article of 100 words about a topic

## **Speaking**

I can identify what online bullying is and talk about it.





### **SPEAKING**

### Discuss the questions in pairs /groups.

- 1. What do you know about online bullying? Explain.
- 2. How can online bullying affect someone? Explain.

### $\mathbf{2}$ Match the questions with the answers.

What are some common forms of online bullying?	a. If someone is bullied online, they should remember they're not alone and it's not their fault. They can talk to a grown-up they trust or a friend about what's happening. They should block or unfriend the bully and keep evidence of the bullying to show to adults if needed. It's okay to take a break from social media if it's upsetting at the moment.
2. How does online bullying affect individuals emotionally and psychologically?	b. Online bullying happens in different ways, like saying mean things, spreading rumors, leaving someone out of online groups, sharing embarrassing pictures or videos without permission, or making threats.
3. What can be done to prevent or combat online bullying?	c. To stop online bullying, let's all team up to make the internet a nicer place. That means being nice to others online, sticking up for someone who's being bullied, and not spreading mean messages. If we see bullying, we can tell adults or the website to help stop it.
4. What strategies can victims use to protect themselves from online bullying?	d. Online bullying can make people feel very sad, scared, and alone. It can hurt their feelings, make them lose confidence, and even cause anxiety or depression. It might even make them be afraid to use the internet or talk to others.





### **SPEAKING**

### Work in pairs/ groups.

Read the statements and choose THREE statements that you most agree with and give your arguments.

- a If someone is being mean to you online, you should respond and tell them to stop.
- **b** People who bully others online can always see your personal information if you use the Internet.
- c Telling a trusted adult about online bullying can help to stop it.
- d If you see someone else being bullied online, it's not important to tell an adult.
- e Posting mean comments about someone's appearance on social media is a form of online bullying.
- f Screenshots can be used as evidence of online bullying.
- g You can easily identify online bullies because they always use their real names online.
- h It's only considered online bullying if it happens more than once.



# INDIVIDUAL WORK In your groups prepare a poster to inform your peers at school about online bullying. Make sure you answer the following questions

- A. What is online bullying?
- B. What should you do if you are bullied online?
- C. How can we help those who are bullied?
- D. Why is online bullying dangerous?

### SELF-ASSESSMENT

Which box accurately describes your skills?					
Competencies	I can do without mistakes and help my peers.	I make some mistakes but they are not serious.	I may need some help.	I cannot do it.	
Identify what online bullying is and talk about it					
Create engaging and informative posts for an online platform					

### **VALUES AND CULTURE**

Read the statements below and explain why you agree or disagree with them. Give specific examples of how and why these statements may be true or false.

- We must think carefully before sharing news, making sure it's true and respectful.
- We must be kind online, respecting people's feelings and differences.
- We do not need to check if news is real before believing it and using reliable sources.
- We should recognize online bullying and support those who are bullied.
- Everyone can share what they want because everyone is free.

### Unit Review

#### **VOCABULARY**

## 1

## Read the text and choose the examples of hate speech below the text.

What is hate speech? Hate speech is when someone says mean or hurtful things about others because of who they are. It can be really hurtful and make people feel sad and scared. Sometimes, people use hate speech to be mean on purpose or to accuse others of things they didn't do.

So, should people be allowed to say whatever they want, even if it hurts others? Or should the government stop them from saying mean things? It's a tricky question. We want to protect people's feelings, but we also believe in freedom of speech.

Hate speech is a complicated issue that raises lots of questions. How do we decide what's okay to say and what's not? It's something we need to think about and find a solution for.

- a Saying mean things about someone's skin color or where they're from.
- (b) Saying nice things about someone's work or what they do.
- c Thanking someone for being helpful or doing something kind.
- d Using unkind words to talk about who someone loves or how they feel inside.
- (e) Saying bad things about someone's beliefs or how they pray.
- f Making fun of someone because they need help with some things.
- g Making jokes about people who speak a different language or saying they shouldn't be here.

### **GRAMMAR**

### **2** Fill in the blanks with the correct form of the verb in the Passive.

1.	The news <u>is reported</u> by journalists every day. (report)
2.	The article by the journalist two days ago. (write)
3.	Movies by millions of people around the world every day. (watch)
1.	This social media post by users all over the world next week. (share)
5.	Music videos by artists in the coming months. (create)
ó.	The movie last week. (release)

### **?** Match the two halves of the sentences.

- 1.  $\underline{c}$  We learn about animals and space
- 2. Social media helps us share adventures
- 3. We can learn how to cook tasty recipes
- 4. Watching sports on TV or online is almost like being
- 5. In the future, we will have robots that help us create
- 6. We will use mind-reading devices

- a. by watching cooking shows on TV or online.
- b. in the stadium, cheering for our favorite teams.
- c. from cool videos on the internet.
- d. to control video games and computers.
- e. with friends and see what they're doing.
- f. and share our own music, art, and stories.

4	Complete the sentences so that they are true about you.
Ī	
1.	I love watching videos because
2.	My favorite thing to do on the internet is because
3.	The best thing about social media is because
4.	If I create my own video game, it will be about
5.	I think playing online games is because

5 SPEAKING Discuss in pairs/groups.

Share your statements from the previous activity with your peers and ask questions to find out more about each other. Report one piece of interesting information about your peer to the class.

### WORD LIST

#### **VOCABULARY**

access /'ækses/ affair /ə'fer/ content / 'ka:ntent/ current /'ks:rənt/ headline /'hedlam/ heartwarming /'ha:rt wo:rmin/ informative /in'fo:rmətiv/ issue /'ɪʃuː/ leak /li:k/ live / laiv/ range /reind3/ significant /sig'nifikənt/ subscribe /səb'skraıb/ subscription /səbˈskrɪpʃn/ tool /tu:l/ update /ˌʌpˈdeɪt/ viewer /'vju:ər/

#### **GRAMMAR**

available /ə'veɪləbl/
community /kə'mju:nəti/
connect /kə'nekt/
digital /'dɪdʒɪtl/
download /ˌdaun'ləud/
network /'netwɜ:rk/
podcast /'pɑ:dkæst/
promote /prə'məut/
share /ʃer/
skit /skɪt/
streaming /'stri:mɪŋ/

#### LISTENING

botnet /'bɑ:tnet/ firewall /'faɪərwɔ:l/ malware /'mælwer/ phishing /'fɪʃɪŋ/ suspicious /sə'spɪʃəs/ trick /trik/

#### **GRAMMAR**

advanced /əd'vænst/ artificial /ˌɑ:rtɪ'fɪʃl/ community /kə'mju:nəti/ deliver /dɪ'lɪvər/ development /dɪ'veləpmənt/ engaging /ɪn'geɪdʒɪŋ/ fake /feɪk/ intelligence /ɪn'telɪdʒəns/ interactive /ˌɪntər'æktɪv/ screen /skri:n/ transform /træns'fɔ:rm/

#### READING

accurate /ˈækjərət/ biased /'barəst/ blog/bla:g/ citation /sar'ter[n/ consuming /kənˈsuːmɪŋ/ domain /dəʊˈmeɪn/ essential /r'senfl/ evidence /'evidəns/ express /ik'spres/ fair /fer/ favor /'feɪvər/ original /əˈrɪdʒənl/ possess /pəˈzes/ post /pəust reliability /rɪˌlaɪəˈbɪləti/ rely /rɪˈlaɪ/ trust /trʌst/ trustworthy /'trʌstwɜːrði/

#### **ENGLISH IN USE**

aware /əˈwer/ awareness /əˈwernəs/ authority /əˈθɔːrəti/ conservation /ˌkɑ:nsər'veɪʃn/
daily /'deɪli/
insight /'ɪnsaɪt/
keen /ki:n/
misinformation /
ˌmɪsɪnfər'meɪʃn/
passionate /'pæʃənət/
pollution /pə'luːʃn/
source /sɔ:rs/
struggle /'strʌgl/
valuable /'væljuəbl/

#### WRITING

audience /'ɔːdiəns/
clarity /'klærəti/
complicated /'kɑ:mplɪkeɪtɪd/
curious /'kjʊriəs/
effect /ɪ'fekt/
font /fɑ:nt/
impact /'ɪmpækt/

#### **SPEAKING**

bully /'bʊli/
confidence /'kɑ:nfidəns/
embarrassing /ɪm'bærəsɪŋ/
fault /fɔ:lt/
rumor /'ru:mər/
threat /θret/

### **UNIT REVIEW**

accuse /əˈkyuz/
purpose /ˈpərpəs/
recipe /ˈrɛsəpi/

https://www.oxfordlearnersdictionaries.com/definition/american\_english



### **UNIT 6**

### HUMAN RIGHTS

Unit 6.1

I can identify different types of crimes and talk about them.

# Vocabulary



**SPEAKING** 

Discuss the questions in pairs/groups.

- 1. What types of crimes do you know? Explain.
- 2. What kind of trouble do teenagers usually get into? Explain.
- 2 🕠 6.1 Listen and mark the stressed syllable in each word.

Example: BUR-gla-ry / ['b3::glərɪ/

- 1. burglary 2. arson 3. sho
  - 3. shoplifting 4. pickpocketing
- 5. vandalism 6. robbery 7. kidnapping 8. murder
- Match the pictures with the words in Activity 2. Listen, check, and repeat.

















## 4 Read the statements and decide what type of crime they describe.

- 1. Have you seen the school? They've spray-painted graffiti all over it.
- <u>Vandalism</u>
- 2. They broke a window to get in, but they only took the TV and the laptop.
- 3. As soon as I got off the bus, I found out that my wallet wasn't in my purse.
- 4. The police think the school fire wasn't an accident.
- 5. The police advise parents to watch over their children more closely.

## Choose the correct answer.

- 1. Which one of these crimes involves fire?
- a) kidnapping b) arson c) robbery
- 2. Which one of these is the least serious crime?
- a) vandalism b) arson c) murder
- 3. Which one of these is the most serious crime?
- a) shoplifting c) murder b) kidnapping

commit (x2)

**4**® 6.3

break

a) Complete the text using the correct form of the verbs below. Then listen and check.

send

become

do (x2) pay get (x3) put Many teenagers, between the ages of 13 and 19, (1) \_\_\_\_ into trouble at some point in their lives. They may (2) a lot of unhealthy things such as staying out too late, or spending too much time on social media. However, there is a huge difference between doing bad things and (3) a crime.

The rise in teenage crime is a serious problem in society. When a young person breaks the law and (4) \_\_\_\_ away with it, s/he will probably repeat the crime. Therefore, when a teenager (5) \_\_\_\_ caught, we must do everything to help them understand that what they have done is wrong. We do not solve the problem if we only (6) \_\_\_\_ them to prison - they will only meet more serious criminals there. Most of them don't have the money to pay a fine, so one good option is to (7) \_\_\_\_ them on probation. This means they must not (8)\_ any more crimes during that period. If they do, they will be sent to prison. But the best punishment is to get them to (9) \_\_\_\_ community service, for example cleaning trash off the streets or helping in old people's homes. This way they will change their ways and (10) more responsible citizens in society.

### b) Read the text again and decide what four types of punishment are mentioned.

### Work in a group to decide what punishment each person in the scenarios should get.

Scenario 1: When George was a teenager, he always got into trouble with the police for vandalism and shoplifting. Now he is 25, and he has committed a more serious crime - arson. He burnt the town library down.

Scenario 2: Harry knew he was doing something wrong that day because driving at 140 kph is breaking the law. Unfortunately, he didn't know that he would have an accident. He is OK, but four innocent people are in the hospital with serious injuries.

Discuss the questions in pairs/groups.

- 1. Who do you get in trouble with most? Why?
- 2. What things do people do every day that are actually breaking the law? (e.g. dropping litter)

INDIVIDUAL WORK Do research to find out what types of crimes are most common in Armenia. Explain why those crimes are so common.

### Grammar

I can discuss people's regrets about committing crimes using Third Conditional.



## **1** 🎨

### **SPEAKING**

### Discuss the question in pairs/groups.

- 1. What are the main reasons why people commit crimes? Explain.
- 2. Do you think people regret their actions after committing crimes? Explain.
- 2 (4)) 6.4

Listen to three extracts from interviews with criminals. Which of the reasons you thought of in Activity 1 are mentioned?

3 ♠ 6.4

Listen again. Complete the table with the information from the interviews.

	1. Eric	2. Brian	3. Ashley
1. Crime?			
2. Age of criminal?			
3. Reason for crime?			
4 Plans for the future?			

### **Grammar Reference**

### THIRD CONDITIONAL

The third conditional is formed in the following way:

If-clause + main clause

If + past perfect would/could/might + have +past participle

Use the third conditional to talk about unreal situations in the past.

e.g. If the police **hadn't arrived** so quickly, the thief **could have stolen** the painting. (The police arrived quickly. The thief didn't steal the painting.)

### We often use the third conditional to:

Talk about regrets

e.g. If I **had learned** to control my temper when I was a kid, I **wouldn't have hit** the police officer.

Criticize

e.g. If you had listened to me, you wouldn't have gotten into trouble.

Make excuses

e.g. If shoplifting **hadn't been** considered cool in my friend group, I **wouldn't have** become a criminal.

Adopted from: 'Practical English Usage' Michael Swan, Third Edition, Oxford University Press, 2005

## Look at these examples and answer the questions.

- 1. If they had done the job more quickly, they would have left on time.
  - a) Did they do the job quickly?
  - b) Did they leave on time?
- 2. If I had wanted to, I could have become a top businessman.
  - a) Did he want to become a top businessman?
  - b) Did he become a top businessman?
- 3. If I hadn't been unemployed, I wouldn't have started stealing again.
  - a) Did she live in a different place?
  - b) Did she become lawful?

<u>No</u> <u>No</u>

## Match the beginnings (1-6) of the sentences with their endings (a-f).

- 1) b If Robert and Jack had broken into the house, a) he wouldn't have faced disciplinary
- 2) If Nick hadn't bullied his classmates,
- 3) If you and Aram had damaged property,
- 4) If the kids hadn't broken the window,
- 5) If Brian had robbed the bank,
- 6) If the boys hadn't stolen the candy from the store.
- action.
- b) they would have been arrested.
- c) he would have been caught by the police.
- d) you would have been fined.
- e) they wouldn't have been in trouble.
- f) their parents wouldn't have had to pay for the damages.

### Complete the sentences with your own ideas.

- 1. If I hadn't stayed up so late playing video games, I wouldn't be so tired in school today.
- 2. If she had listened to her parents and finished her homework earlier,....
- 3. If I hadn't ignored my friend's warning, ....
- 4. If he had double-checked his backpack before leaving, ....
- 5. If you hadn't gone out without telling anyone, ....

### Choose the activities you regret doing last week and rephrase them using the third conditional:

- Sleeping late If I had not slept late, I would not have felt tired the next day.
- (f) a Not working hard Being online most of the time
- (b) Being impolite to someone you know Not being organized
- Not reading much (h) Not spending time with family С
- d Not being very active Arguing with a friend
- е Eating a lot of sweets

### Imagine a criminal who has committed a serious INDIVIDUAL WORK crime and asked you to help write a Letter of Regret to the victims because he/she cannot write. Write this letter in his/her name.

## Discuss the questions in pairs/groups.

Choose the regrets that you think are sincere:

- If I was a better criminal, the police would not have caught me.
- If I had considered the harm I caused to people, I would not have committed the crime.
- If I had chosen a different house, they would not have found me.

### Complete the sentences using the correct form of the verbs in parentheses.

1.	If they (not to commit) the robbery, they (not to be sent) to prison.
	If they <u>hadn't committed</u> the robbery, they <u>wouldn't have been sent</u> to prison.
2.	If they (to do) graffiti on public property, they (to have) fines and community
	service.
3.	If he (to pick-pocket), he (to be caught) by the police.
4.	If he (not to drive) so fast, he (not to have) an accident.
5.	The police (not to catch) him if he (not to leave) his fingerprints on the door.
6.	If the same crime (to happen) in my country, they (to get) five years in prison.

### 11 There is one mistake in each sentence. Correct it.

- 1. If the burglar had entered through the door and not the window, he had set off the alarm.
- 2. If he hadn't left so much evidence, the police wouldn't caught him.
- 3. I might have become a lawyer if I would worked harder at school.
- 4. If I had seen the man, I would stop him from stealing the car.
- 5. What would you say if you had met the burglar in your house?
- 6. If I had known she was the criminal, I would never invite her to my house.

## Make third conditional sentences about what would have happened if the situation described below had been different.

*Example*: If the elderly woman from the 5<sup>th</sup> floor hadn't noticed suspicious activity in the building, the police wouldn't have caught the burglar.

An elderly woman from the  $5^{th}$  floor noticed suspicious activity in the building. She didn't report to the police.

One of the apartments was robbed during the day.

The burglars stole all the valuables.

The residents were very disappointed and upset.

**13** 



#### **SPEAKING**

Discuss the questions in pairs/groups.

Role play: Imagine you meet one of the characters in Activity 3 after they have gotten out of prison. Work with a partner, and decide what kind of questions you would ask that person. The questions below can help you lead the interview.

- 1. Do you think your life might have been different if you hadn't decided to commit that crime? Explain.
- 2. What do you regret most? Why?



<u>INDIVIDUAL WORK</u> Write a paragraph of 100 words on the following topic: 'Do you agree or disagree that criminals who regret committing a crime will never do it again?'

### **SELF-ASSESSMENT**

Which box accurately describes your skills?					
Competencies	I can do without mistakes and help my peers.	I make some mistakes but they are not serious.	I may need some help.	I cannot do it.	
Identify different types of crimes and talk about them.					
Discuss people's regrets about committing crimes using the third conditional.					

## Listening

I can listen to and discuss news about crime using topic-related expressions.





### **SPEAKING**

### Discuss the questions in pairs/groups.

- 1. Do you like to listen to stories about crime? Why/Why not?
- 2. If you were the victim of a crime, what would you do? Explain.
- 2 (4) 6.5 Listen to the conversations and match them with the photos.









3 (4)) 6.5

Listen again and take notes.

### Conversation 1

Crime: \_\_\_\_\_ What was taken/done?

**Conversation 2** 

Crime: \_\_\_\_\_ What was taken/done?

### **Conversation 3**

Crime: \_\_\_\_\_ What was taken/done?

**Conversation 4** 

Crime: What was taken/done?

### Put the words to form expressions for giving news from the conversations.

- 1. last/happened/never/You'll/month/guess/what/to/us.
- 2. Wall/happened/on/Street/believe/the/You/won't/what/at/bank.
- 3. day/happened/hear/Did/you/what/to/Lisa/the/other?
- 4. disappointing/A/really/other/happened/thing/at/school/our/high/the/day.
- **PRONUNCIATION** Listen to the expressions of surprise and practice the intonation.
- a) What?
- b) No way!
- c) Tell me.
- d) Oh, really? That's awful!
- e) It's been really difficult for her.
- f) Oh, no! That's terrible.

## **SPEAKING** Discuss the questions in pairs/groups.

- 1. Look back at your notes in Activity 3. Which crime sounds the most scary to you? Explain.
- 2. How would you react if one of your friends told you they wanted to commit any of these crimes?

## 7 SPEAKING Work in pairs/groups.

Use the expressions from Activities 4 and 5 to make conversations. Take turns to give your news, react and ask for more details. Some ideas and an example are provided below:

- Someone hit my new car.
- They say our neighbor used to be a serious criminal.
- My bike was stolen from the yard.
- My friend lost his wallet on the bus.
- A criminal has broken out of the prison.

Example:

Man: You'll never guess what happened to us last month.

Woman: What?

Man: Someone broke into our house.

Women: No way!

Man: Yes, we had just gotten back from vacation and we saw the front door open.

Woman: What did they take?

Man: They didn't take anything but they left the house in a real mess.



INDIVIDUAL WORK Find an article online or ask your parents about a crime that has happened recently in your community. You should say what type of crime it was, when the crime happened, how many people were involved, etc. Share your crime story with your peers and ask questions about the crimes they report about.

### Grammar

I can talk about Restorative Justice using reported questions.



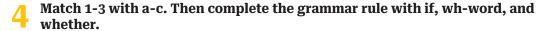


### **SPEAKING**

### Discuss the questions in pairs/groups.

- 1. What is the punishment if you get in trouble at school? Explain.
- 2. Do you think that some of the punishments are too strict? Explain.
- 2 6.7 Listen to a radio interview. What program is mentioned and who is it for?
- 3 (4)) 6.7 Listen again and answer the questions below.
- 1. How did Andrew feel about Restorative Justice at first?
- 2. What is the main idea of Restorative Justice?
- 3. How did Andrew feel about meeting his victim?
- 4. How did Mrs. Anderson feel about meeting her robber?
- 5. Why did Andrew rob Mrs. Anderson?
- 6. Who suffered most from the crime?

Restorative justice means making things right after someone does something wrong. It's about fixing the harm caused and helping everyone involved feel better.



- 1. Mrs. Anderson asked why I had
- 2. \_\_\_ The judge asked me whether I wanted
- 3. She asked me if I knew

- a) to go to prison.
- b) who had suffered most from what I had done.
- c) robbed her.

### **Grammar Reference**

### REPORTED QUESTIONS

In reported **yes/no questions**, we use *asked* + 1) \_\_\_\_\_ or \_\_\_\_ and the same word order as in the statement.

In reported **wh-questions**, we use 2) \_\_\_\_ and the same word order as in the statement.

## Look at the questions the reporter asked Ryan Turner, the social worker. Rewrite them in reported speech.

- 1. The presenter asked, 'Have you had much success with the program?'
- 2. The presenter asked, 'Can you tell us more about it?'
- 3. The presenter asked, 'When did something really important happen during the Restorative Justice program?'

## 6 Correct the mistakes in each sentence.

- 1. She asked if I knew who has taken the bike.
- 2. My lawyer explained to me that the robber will get community service.
- 3. The police told me what has happened.
- 4. The police asked the robber where he hid the stolen phone.
- 5. The police asked my neighbor if she saw the burglar.



## Think of 5-6 questions that Mrs. Wilson would ask Andrew in the reported speech. Then rewrite them in direct speech. Switch roles.

*Example:* "She looked into my eyes and asked why I had robbed her." → She looked into Andrew's eyes and asked, "Why did you rob me?"

B INDIVIDUAL WORK Do research on Restorative Justice and present its advantages and/or disadvantages to the class.

9 SPEAKING Discuss in groups.

In groups, discuss whether Restorative Justice helps criminals. Group A agrees, Group B disagrees. Use reasons to convince the other group.

- Yesterday, reporter Robert White interviewed experts in the field of Restorative Justice for these questions. Turn them into reported speech using the verbs provided.
- "How does Restorative Justice help criminals understand the impact of their actions on others?" (want to know)
   Robert wanted to know how Restorative Justice helped criminals understand the impact of their actions on others.
- "Can Restorative Justice prevent criminals from committing more crimes in the future?" (wonder)
- 3. "Does Restorative Justice create safer and more connected communities?" (want to know)
- 4. "Can Restorative Justice offer a better alternative to traditional punishment for offenders?" (ask)
- 5. "Are Restorative Justice programs practical and efficient?" (inquire)
- 6. "Is Restorative Justice fair to everyone involved?" (wonder)

## The policewoman stopped a driver and asked him some questions. Report these questions.

- 1. What is your name? She asked him what his name was.
- 2. Where are you coming from?
- 3. What is the purpose of your journey?
- 4. Can I see your driver's license and registration, please?
- 5. Have you been drinking alcohol?
- 6. Do you know how fast you were driving?

## 12 SPEAKING Discuss the questions in groups.

- Split into two groups: Group A and Group B.
- Group A believes traditional punishments work best. Group B disagrees.
- Choose one person from your group to speak for you.
- When it's your turn to speak, report what your group thinks using reported speech.
- Listen carefully to the other group's arguments.
- After each speaker, share a brief response to the other group's points.
- Finish with a quick talk about what you've learned.

### Example:

### **Group A**

"We think jail time keeps society safe."

"Our research shows traditional punishments make people think twice."

### **Group B**

"We believe traditional punishments don't always stop crime."

"Studies suggest other methods might work better."

**13** 



**INDIVIDUAL WORK** Do research on the consequences of sending people to prison and write a 100-word paragraph describing its pros and cons.

### SELF-ASSESSMENT

Which box accurately describes your skills?					
Competencies	I can do without mistakes and help my peers.	I make some mistakes but they are not serious.	I may need some help.	I cannot do it.	
Listen to and discuss news about crime using topic-related expressions.					
Talk about Restorative Justice using reported questions.					

## Reading

I can identify different human rights and talk about outstanding human rights defenders.







### **SPEAKING**

### Discuss the questions in pairs/groups.

- 1. What do you know about human rights and why are they important?
- 2. How can education help young people protect their own rights? Explain.

## Read the human rights statements and match them with the corresponding rights.

- 1. Everyone is born free and equal, with the ability to think and act kindly towards others.
- 2. All people have the same rights and freedoms.
- Everyone has the right to life, freedom, and staying safe.
- 4. Slavery and hurting people on purpose are illegal.
- 5. All people are the same before the law.
- Everyone can ask for help if their rights are violated.
- 7. Nobody should be taken by the police without a good reason.
- 8. Everyone has the right to a fair and public court hearing.
- 9. Everyone is seen as innocent until proven guilty.
- 10. Everyone can move freely in their country.

- A. Right to equal protection under the law
- B. Right to a fair trial
- C. Right to be free from slavery and torture
- D. Accepting innocence
- E. Right to be free from arrest
- F. Right to have justice
- G. Right to freedom
- H. Right to equality
- Right to life, liberty, and security
- J. Right to freedom of movement

### Read the statements and match the bolded words with their explanations.

Respecting others' **dignity** means valuing their worth and treating them well. In a **fair** society, everyone has the same opportunities and rights. A **declaration** is a clear statement about what people believe is important or right. **Treaties** help countries to solve problems and live peacefully together. Dignity, Fair, Treaty, Declaration

 an announcement, often one that is written and official
 a written agreement between two or more countries
 serious, and controlled behavior that makes people respect you
 treating someone in a way that is right or reasonable

## 4



### Read the text and answer the questions.

#### **HUMAN RIGHTS**

The Universal Declaration of Human Rights (UDHR) is a special paper made by the United Nations (UN) on December 10, 1948. It talks about basic rights and freedoms for everyone and has been translated into over 500 languages. The UDHR says that all people have the same rights and dignity. It says we need freedom, fairness, and peace in the world. The paper also talks about how important it's to work together, be proud of your country, get married, talk freely, think freely, follow your religion, speak your mind, gather peacefully, team up, have a good government, be safe with money and health, and have a cultural life.

The main idea is that everyone should have a good community and do their part to keep each other safe, and nobody should try to take away the rights and freedoms talked about in the paper.

#### CHILDREN'S RIGHTS

The United Nations Convention on the Rights of the Child (CRC or UNCRC) is a paper that shows a promise made by many countries to protect children's rights all around the world. It states how children should be treated fairly, have access to healthcare and education, and not be hurt. When countries agree to this promise, they have to follow the rules to make sure children are looked after properly. These rules say that every child has the right to life, to have a name, and a family to grow up with. Children also have the right to share their thoughts and be kept safe from harm. Even though some places might see the rules differently, many countries follow them, and they're applied in important legal decisions, like in the European Court of Human Rights.

#### RIGHTS of PERSONS with DISABILITIES

The United Nations Convention on the Rights of Persons with Disabilities (CRPD or UNCRPD) is a global treaty that protects the rights and dignity of individuals with disabilities. When countries agree to this treaty, they commit to ensuring that people with disabilities have all their human rights protected and are treated equally before the law. This agreement has played a crucial role in changing how people view those with disabilities. Instead of considering them as individuals who rely on charity, it encourages us to see them as valued members of society with the same rights as everyone else. This treaty is significant as it was the first of its kind in the twenty-first century from the United Nations.

Adapted from: https://www.un.org/en/about-us/universal-declaration-of-human-rights https://www.unicef.org/child-rights-convention#learn

- 1. What is the main reason for creating the Universal Declaration of Human Rights (UDHR)?
- 2. Why is it necessary for countries to agree to the United Nations Convention on the Rights of the Child (CRC or UNCRC), based on the text?
- 3. How does the United Nations Convention on the Rights of Persons with Disabilities (CRPD or UNCRPD) aim to change how society sees people with disabilities?
- 4. What are some basic rights mentioned in the UDHR that apply to everyone?
- 5. How do the ideas in the UDHR and other human rights declarations work together to make society fair and safe for everyone?

## Read the text again and choose the correct answer.

- 1. What is the main idea of the Universal Declaration of Human Rights (UDHR)?
  - a. It talks about the importance of animals.
  - b. It emphasizes the rights and freedoms for everyone.
  - c. It discusses the history of the United Nations.
  - d. It focuses on the benefits of technology.
- 2. What does the United Nations Convention on the Rights of the Child (CRC) focus on?
  - a. Protecting children's rights worldwide
  - b. Ensuring equal rights for adults
  - c. Promoting only child labor
  - d. Ignoring children's well-being
- 3. Why is the United Nations Convention on the Rights of Persons with Disabilities (CRPD) significant?
  - a. It emphasizes charity for persons with disabilities.
  - b. It promotes unequal treatment of individuals with disabilities.
  - c. It recognizes the rights and dignity of individuals with disabilities.
  - d. It disregards the human rights of individuals with disabilities.

## 6 In your groups give a minimum of 3 reasons why these rights are important.

### **Group A**

**Group B** 

Rights of Children

Rights of Persons with Disabilities



GROUP PROJECT In groups, do research on organizations that are engaged in defending human rights in Armenia. Prepare a 3-minute presentation on what they do.



SPEAKING I

Discuss the questions in pairs/groups.

- 1. Do you know any important people who fought for human rights or equality? Explain.
- 2. What did they do to become famous in the field of human rights? Explain.

## **9** Look at the three people in the passages and predict what they might have in common.

## **10**

Read the passages and complete the blanks 1-6 in the passages with the statements a-f.

- a. The police responded with dogs and water hoses to stop the protestors. Similar responses to protests in other places led to a march in Washington, DC, with over 250,000 people.
- b. He studied law at the University of Fort Hare and the University of Witwatersrand before working as a lawyer in Johannesburg.
- c. Today, she uses an electric wheelchair and a machine to help her breathe.
- d. In 1955, King's powerful speeches gained national attention when he was arrested with other civil rights leaders for leading a boycott against a Montgomery, Alabama, bus company.

- e. Wong fought for and supported many university changes, including education about disability, creating text phones for people who can't hear well, and better elevators and buttons for people who use wheelchairs.
- f. Mandela became South Africa's first black president in May 1994, leading until 1999.

#### **NELSON MANDELA (1918–2013)**

Nelson Mandela is one of the most well-known human rights defenders of the twentieth century. He was born in Transkei, South Africa and was the son of a tribal chief. (1)\_\_\_\_\_ In 1944, he joined the African National Congress (ANC) and actively worked to end the apartheid policies of the ruling National Party, policies that separated the country by race and gave white people more rights and more power than others. Mandela went on trial for his actions, where he said, "I have fought against white domination, and I have fought against black domination. I have cherished the ideal of a democratic and free society in which all persons live together in harmony and



with equal opportunities. It is an ideal which I hope to live for and achieve. But if need be, it is an ideal for which I am prepared to die." Mandela was sentenced to life imprisonment. When he was released from prison in February 1990, he remained faithful to his beliefs and continued his fearless and endless fight for unity and equality. (2)\_\_\_\_\_\_ He put an end to white minority rule and apartheid. In 2008, people around the world celebrated his life and his selfless dedication to freedom and equality on his 90th birthday.

#### **MARTIN LUTHER KING, JR. (1929–1968)**

Martin Luther King, Jr., is one of the most famous advocates for nonviolent social change. He was born in Atlanta, Georgia. (3)\_\_\_\_\_ This company required nonwhites to give their seats to whites and sit or stand at the back of the bus. For the next 10 years, King wrote, spoke, and organized nonviolent protests to bring attention to racial discrimination and to show that it was illegal and there was a need for new laws, laws that would protect the human rights of people of all skin colors. In 1963, King led peaceful protests in Birmingham, Alabama. (4)\_\_\_\_\_ There, King gave his famous "I have a dream" speech. Sadly, King was murdered for his work to fight for the human



rights of all people. King's life symbolizes the need to fight against injustice and for equality and fairness, which is significant to the American—and global—dream of equality.

Adapted from: https://www.humanrights.com/voices-for-human-rights/martin-luther-king-jr.html

### **ALICE WONG (1974-Today)**

Alice Wong was born in 1974 and grew up in Indianapolis, Indiana. Wong was born with spinal muscular atrophy, a condition that causes the body and muscles to get weaker and weaker over time. She stopped walking around the age of seven or eight. (5)\_\_\_\_\_

After graduating from university, Wong helped create digital education resources for people with disabilities. She also taught people about personal care services that help people with disabilities live in a community rather than alone in a medical setting. (6)

Adapted from: https://www.womenshistory.org/education-resources/biographies/alice-wong

## Scan the three passages and decide whether the following statements are true (T) or false (F).

1.	Nelson Mandela was born in Cape Town, South Africa.	T/ <u>F</u>
2.	Nelson Mandela was sentenced to life imprisonment.	T/F
3.	Martin Luther King, Jr died when he was 72 years old.	T/F
4.	Martin Luther King, Jr., led violent protests in Birmingham, Alabama, in 1963.	T/F
5.	Alice Wong stopped walking around the age of eight due to spinal muscular atrophy.	T/F
6.	Alice Wong served on the National Council on Disability from 2013 to 2015.	T/F

### **Word Formation**

### **Adjectives**

Suffixes		Negative Prefixes:		e.g. For the next 10 years, King wrote, spoke, and	
-ible	responsible	un-	unlawful	organized nonviolent protests to bring attention	
-able	reliable	non-	non-violent	to racial discrimination and to show that it was illegal and there was a need for new laws.	
-ful	powerful	in-	injustice	megui and there was a need for new laws.	
-less	fearless	im-	imprisonment	e.g. She also taught people about personal care	
-al	legal	ir-	irresponsible	services that help people with <i>disabilities</i> live	
-ic	democratic	il-	illegal	in a community rather than alone in a medical	
-ty	equality	dis-	disability	setting.	

## Look at the words in Activity 12 and categorize them under the correct column.

Suffixes	Negative Prefixes	Both
Example: tribal	nonviolent	Imprisonment

## 13 (4) 6.8 PRONUNCIATION Look at the words below and decide what category the word belongs to. Then listen and check.

unlawful injustice unity irresponsible illegal democratic faithful disability responsible reliable powerful fearless legal national society minority racial equality imprisonment discrimination significant slavery

I.e.	To 1	-11-				
unity	tribal	injustice	•••	•••	•••	•••

1/	Use the correct adjective form of the words in parentheses to complete
14	Use the correct adjective form of the words in parentheses to complete the sentences from the text in Activity 10.

1.	In 2008, people around the world celebrated his life and his _	dedication to freedom and
	on his 90th birthday. (SELF/ EQUAL)	

- 2. ... King wrote, spoke, and organized nonviolent protests to bring attention to \_\_\_\_\_ discrimination. (*RACE*)
- 3. I have cherished the ideal of a \_\_\_\_\_ and free \_\_\_\_ in which all persons live together in harmony and with equal opportunities. (DEMOCRACY/ SOCIETY)
- 4. He remained \_\_\_\_\_ to his beliefs and became a symbol for fighting apartheid. (FAITH)

# Form the adjectives from the following words. Refer to the word formation if needed. *A*. the same suffix for all three words in each group. *B*. Choose any three and use them to write your own sentences.

1.	unite	equal	minor	3.	digit	person	nation
2.	power	law	peace	4.	fear	self	end

## Use any of the negative prefixes to complete the sentences with the adjectives below.

- 1. I wouldn't trust that website. It's full of *unreliable* information.
- 2. The lawyer was so \_\_\_\_ that he brought the wrong papers to the court session.
- 3. The burglar was almost \_\_\_\_ as he was dressed in black.
- 4. In many countries it's \_\_\_\_ to point or stare at people.
- 5. It's to blame David for losing his computer because it was stolen.
- 6. It was very of him to arrive at court so late.

## Complete the text with the correct form of the words in parentheses. Use the following suffixes and prefixes:

un- -al -ful (x2) -ty -less
On December 1, 1955, Rosa Parks, a 42-year-old African
American, was \_\_\_\_\_\_(fear) and refused to give up her
seat to a white man on a Montgomery bus. Rosa Parks
was arrested, and that's how the civil rights movement
started in Montgomery, Alabama. From 1955-1956
African Americans continued to fight against \_\_\_\_\_\_(law)
social and \_\_\_\_\_\_ (race) discrimination. This \_\_\_\_\_\_ (peace)
movement for \_\_\_\_\_\_ (equal) and human rights inspired
the Black community. Although Rosa Parks lost her job,
she became a symbol of strength in the fight against
racial discrimination.



Adopted from: https://centerforblackliterature.org/rosa-parks-bus-boycott-civil-rights-facts/

## 18 SPEAKING Discuss the questions in pairs/groups.

- 1. Why is it important to know about human rights? Explain.
- 2. What makes people fight for the rights of others? Explain.

19 INDIVIDUAL WORK Do research on a famous human rights defender and present him/her in class.

## **English in Use**

I can present a case in court and discuss the evidence to reach a verdict.





### **SPEAKING** Discuss the questions in pairs/groups.

- 1. Have you ever helped your friend who did something wrong and got in trouble at school? Explain.
- 2. Would you ever tell anyone if you saw/heard that one of your friends had done something wrong? Why/Why not?

## Read a passage about the US criminal court system and decide if this is similar to the one in Armenia.

In the US, criminal trials happen in federal or state courts. There is **a judge** and a 12-member **jury**. The jury listens to all the **witnesses**, arguments, and evidence presented by the **prosecution** and **defense** lawyers. To deliver the verdict, guilty or not guilty, the jury discusses the case thoroughly. The judge makes sure that both the prosecution and the defense act fairly and decides on the punishment if the **defendant** is found guilty.

### Match the words in bold in Activity 2 with the pictures a-f.



## Look at the definitions below and decide which word is used from Activity 2.

- 1. \_ is the side who accuses or says that someone did something wrong.
- 2. \_\_ is the side who defends the accused and makes sure their rights are protected.
- 3. \_\_ is the person who listens to the arguments of both sides and ensures fair trial.
- 4. is the group who decides whether or not the defendant is guilty based on the evidence.
- 5. \_ is the person who is accused of committing a crime.
- 6. \_\_ is a person who provides evidence to the case.

## Listen to three e accused of steal

Listen to three extracts from a court case. A homeless man is accused of stealing a postcard from a book store.

#### Which extract is:

- a) Prosecution presenting a case?
- b) The defense presenting the case?
- c) Members of the jury presenting the case?

Listen to a judge summing up a case for the jury. Number the pictures 1 to 4 in the order she mentions them.









### Read the information about the three court cases below. Which crime involves:

- injuries?
- compensation?

### Case 1

Carla crosses the street in the wrong place and gets hit by a car. She's not seriously hurt but needs to see a doctor.

- a vehicle?
- kids?

#### • ticket?

#### Case 2

During a football match, Jack accidentally injures his opponent and that puts an end to the player's professional football career. The injured player sues Jack for compensation.

### Case 3

Tom is late to pick up his kids from school. He drives too fast, going 10 miles per hour over the speed limit. A police officer stops him and gives him a speeding ticket.

## a) Work in groups of five to discuss each of the cases following the steps below:

#### Example:

#### For case 1:

**Student A:** (Prosecution)

- Carla broke the rules, causing the accident.
- Following the rules is crucial for safety.
- The driver had to be careful, but Carla's actions made it hard.
- Carla's actions could have serious consequences for everyone involved.
- Carla needed to see a doctor because of the accident.

### **Useful Expressions**

### Presenting a case

Let me summarize the facts/events for you.

There is no evidence that a crime was committed. There is no doubt that...

Members of the jury, the facts of this case are simple...

### Discussing verdict

On the one hand... On the other hand I don't think the facts of the case are clear. We reached a verdict

#### **Student B:** (Defense)

- Carla didn't intend any harm; it was unexpected.
- The driver likely didn't anticipate Carla's actions either.
- Since Carla wasn't seriously injured, the accident wasn't severe.
- Carla was simply crossing the street, not intending harm.
- Ask the jury to see that Carla didn't mean any harm.

### Students C, D, E (the jury) see your instructions below.

### **Jury Instructions:**

Listen to the prosecution and defense lawyers. You may have some questions to ask. When they finish, you should think about the following:

- 1. Judgment: You should give a verdict of guilty or not guilty.
- 2. Sentence: If you reach a 'Not Guilty' verdict, you should explain your reasons. If you reach a guilty verdict, you should also take the role of the judge and decide the most appropriate sentence, e.g. prison, a fine, community service (unpaid work in the community).

### b) Reflecting on the evidence presented during the trial, how confident are you in the verdict reached for this criminal case, and what factors influenced your decision-making process?



### Discuss the questions in pairs/groups.

- 1. What are the key roles and responsibilities of the judge, the defense attorney, and prosecution in a courtroom?
- 2. What factors influence a jury's decision-making process before delivering the verdict?

10 E INDIVIDUAL WORK Imagine you are a member of the jury in the case in Activity 5. Make your decision about whether the defendant is innocent or guilty and write the speech you would give to present your verdict to the court.

### SELF-ASSESSMENT

Which box accurately describes your skills?				
Competencies	I can do without mistakes and help my peers.	I make some mistakes but they are not serious.	I may need some help.	I cannot do it.
Identify different human rights and talk about outstanding human rights defenders.				
Present a case in court and discuss the evidence to reach a verdict.				

## Writing

I can write an essay describing a problem and suggesting a solution for it.





### **SPEAKING**

### Discuss the questions in pairs/groups.

- 1. What are some problems that your community faces/experiences? Explain.
- 2. How would you solve any of those problems? Explain.

### 2 Review components of an opinion essay.

- 1. What are the three parts of an essay that we learned in Unit 3?
- 2. What do the three parts of an essay do?

### **?** Decide which are not the main three parts of an argumentative essay:

- a. Body paragraphs
- b. Purpose
- c. Blog audience

- d. Conclusion
- e. Introduction
- f. Main ideas

### 4 Put the questions in the right category:

What are some problems connected with the main issue?

What issues does this cause? How can the situation be solved? How can this problem be solved? Why is this happening? What can be done?

Problems Solutions

## Which verbs/action words go with the following words: challenge, problem, and issue? Make as many phrases as possible.

**a** Face

**d** Address

**g** Come

**b** Do

**e** Overcome

**h**) Raise

**c**) Make

**f**) Prepare

i Identify

## In your groups prepare a list of problems that your community faces connected with human rights.

Example:
Polluted air
Trash in the streets
Some children not going to school



**INDIVIDUAL WORK** Think and write three issues you can see in your community and give reasons why you consider them problems.

## SPEAKING Discuss the questions in pairs/groups.

- 1. Who do you think is responsible for the main problems in your community? Explain.
- 2. Why should common people be involved in solving the problems? Explain.

## Fill in the blanks with the following words:

to	make sure	instead of	strict	find	help	should
a.	The governmen	t needs to make <u>stric</u>	<u>et</u> rules to prote	ect the environr	nent.	
b.	We can peo	ople out of poverty by	y teaching then	n new skills and	helping them f	ind jobs.
c.	Cities should en	ncourage people to wa	alk or ride bike	s driving o	ars.	
d.	Communities ca	an grow gardens toge	ther and share	food to ev	eryone has eno	ugh to eat.
e.	Everyone cheaper and eas	_ be able to see a doct sier to get.	tor when they r	need to, so we n	eed to make he	althcare
f.	We can help peo jobs and	ople who don't have h support.	omes by giving	g them places to	live and helpir	ng them
1	What gra	nmar can we use	to suggest se	olutions?		

- a Modal verbs
- **b** Adverbs and adjectives
- c Passive voice
- d Negative sentences
- e Conditional sentences

## In your groups choose one serious problem that exists in your community and write at least THREE solutions.

#### Example:

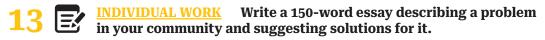
Children not going to school:

- a. Education authorities should talk to these families.
- b. These families should be supported.
- c. If these children need it, they should receive special education.

### **12** Extend your sentences answering the questions WHY or HOW.

### Example:

- a. Education authorities should talk to these families. They should visit these families with experts who will talk to them to understand the problems. (How?)
- b. These families should be supported because they do not have enough money to send their children to school. (Why?)
- c. If these children need it, they should receive special education. Some children may need to have special support. That is why they should be visited by experts to help them with their education. (Why?)



## **Speaking**

I can identify John Locke's philosophy of human rights and talk about my own beliefs.





### **SPEAKING**


### Discuss the questions in pairs/groups.

- 1. In your opinion, is it fair for everyone to have equal rights from birth? Explain.
- 2. How protected do you think your rights are? Explain.

## 2

### Read the passage and answer the questions.

- 1. What were some of the key beliefs of the philosopher John Locke?
- 2. How did his beliefs differ from the governments of his time?



Human rights has been a topic of government and philosophy for a long time. The Declaration of Independence, one of the most important documents that started the United States government, was inspired by the writings of a human rights philosopher named John Locke. He was born in England in 1632 and died in England in 1704.

Locke is among the most influential political philosophers of today. He believed that men are by nature free and equal. At the time this went against many governments, where people were ruled by a King or a Queen, specifically the government in England. He believed that people are born with rights, such

as the right to life, liberty, and property. He believed that all humans have these rights by birth, even if their government doesn't allow everyone these equal rights.

Adapted from: https://plato.stanford.edu/entries/locke-political/https://www.britannica.com/topic/state-of-nature-political-theory/The-state-of-nature-in-Locke

## Match the steps (1-8) with their descriptions (a-h). How to conduct a debate.

- 1. Introduction
- 2. Division into two groups
- 3. Assigning roles within each group
- 4. Research
- 5. Preparation
- 6. Debate Format
- 7. Conclusion
- 8. Reflection

- a) Speakers, Researchers, and Timekeepers.
- b) Affirmative Group (supporting the idea) Negative Group (opposing the idea)
- Participants consider how their opinions may have changed or developed based on the arguments presented.
- d) Equal human rights throughout history.
- e) Each group presents a brief summary of their main points.
- f) Affirmative and Negative
- g) Each group is given time to research their position using books, articles, or online resources.
- h) Each group selects a speaker to present their arguments. Each speaker is given a specific amount of time to present. After each speaker, a brief period for counter arguments from the opposing group is allowed.

Adopted from: https://m.busyteacher.org/7245-conducting-class-debate-essential-tips.html



DEBATE: Discuss whether equal human rights have always been respected in history and reflect on how people have been treated with unequal rights throughout history.

- **Choose Your Side:** Divide the class into two groups. Group 1 is assigned to argue that equal human rights have always been respected in history (Positive) and Group 2 is assigned to argue that they have not (Negative).
- **Form Your Group:** Join the group that shares your chosen position. Each group should have a mix of speakers, researchers, and timekeepers.
- **Research Your Position:** Use books, articles, or online resources to gather information that supports your group's position. Take notes on key points to use during the debate.
- **Prepare Your Arguments:** Affirmative Group: Prepare arguments supporting the idea that equal human rights have always been respected in history. Negative Group: Prepare arguments opposing the idea, suggesting that equal human rights have not always been respected.
- **Debate Format:** Choose a speaker from your group to present your arguments during the debate. Each speaker will have a set amount of time (e.g., 2-3 minutes) to present their case. After each speaker, be prepared to provide counterarguments to the opposing group's points.
- **Engage in the Debate:** During the debate, listen carefully to the arguments presented by the opposing group. Stay respectful and focused, even if you disagree with their points. Use evidence and reasoning to support your own arguments during your speaking turns.
- **Conclude the Debate:** Summarize your group's main points at the end of the debate. Reflect on what you've learned and how your perspective may have developed during the activity.
- **Reflect on the Experience:** Discuss with your group members how the debate went and what you could improve next time.

# INDIVIDUAL WORK Write a short paragraph explaining your opinion on whether everyone should be born with equal rights. Explain your thoughts.

*Example:* After our debate, I've been thinking a lot about equal rights. I used to think that everyone should have the same rights, but now I understand it better. Even though things haven't always been fair in history, I still believe everyone should have equal rights from the start. It's not fair for some people to have more opportunities than others just because of who they are. Everyone deserves to be treated equally.

### SELF-ASSESSMENT

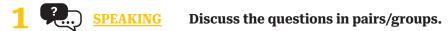
Which box accurately describes your skills?				
Competencies	I can do without mistakes and help my peers.	I make some mistakes but they are not serious.	I may need some help.	I cannot do it.
Write an essay describing a problem and suggesting a solution for it.				
Identify John Locke's philosophy of human rights and talk about my own beliefs.				

### **VALUES AND CULTURE**

Read the statements below and explain why you agree or disagree with them. Give specific examples of how and why these statements may be true or false.

- We must speak up when we see someone is doing something wrong.
- We must help make sure all people have equal human rights.
- We do not need to treat all other people with respect and dignity.
- We should know how human rights have not been given to people in the past so we can make sure that doesn't happen again.
- Everyone can do whatever they want because that is a human right.

### **Unit Review**



1. What makes people commit crimes? Explain.

for (x2)

2. How can schools educate students so they don't get into crime? Explain.

### **VOCABULARY**

against (x3)

## 2 Complete the sentences with the prepositions below.

1.	Mandela went $\underline{on}$ trial for his actions, where he said, "I have fought $\phantom{aaaaaaaaaaaaaaaaaaaaaaaaaaaaaaaaaaa$
2.	Mandela was sentenced life imprisonment.
3.	When he was released prison in February 1990, he continued fighting for his goals.
4.	In 1955, King's powerful speeches gained national attention when he was arrested with other civil rights leaders for leading a boycott a Montgomery, Alabama, bus company.
5.	Sadly, King was murdered his work to fight human rights for all people.
6.	After graduating the university, Wong helped create digital education resources for people disabilities.
3	Complete the blanks with the words below.
no	nviolent <i>shoplifting</i> pickpocketing burglary arson faithful
1.	<u>Shoplifting</u> is a form of theft where individuals unlawfully take items from a store without paying for them.
2.	John remainedto his principles even when people tried to bribe him.
3.	The civil rights activists organized protests to demand equality and justice.
4.	Tourists should be cautious of in crowded tourist areas.
5.	The authorities suspect that thewas an act of rebellion against the local government.
6.	There has been a rise in incidents in our neighborhood so we should be more cautious about it.

from (x2)

to

with

<del>on</del>

### **GRAMMAR**

## $oldsymbol{4}$ Complete the following sentences using the third conditional form.

1.	If the police(not enforce) stricter laws, the rate of burglary(not decrease). If the police <u>had not enforced</u> stricter laws, the rate of burglary <u>would not have decreased</u> .
2.	If the judge (sentence) the criminal to community service, he (learn) the consequences of his actions.
3.	If people (report) cases of discrimination, authorities (be able to) address them more effectively.
4.	If individuals (have) equal access to education and opportunities, people (commit) less crimes.
5.	If human rights (not protect) everyone equally, there (be) widespread injustice and inequality.
6.	If everyone (respect) the rights of others, the world (become) a safer, fairer, and more peaceful place.

### **READING**



Read the passage and answer the questions.

### The Mystery of the Missing Heirloom

Sherlock Holmes sat in his armchair looking at the fireplace flames. Suddenly, someone knocked at the door, and Dr. Watson entered, his coat wet from the London rain.

"What's the matter, Watson?" Holmes asked, seeing his friend's worried face.

"It's Mrs. Hargrove, Holmes," Watson began. "She's upset. Her family's heirloom, the priceless diamond necklace, has been stolen!"

Holmes, curious about the case, said, "Bring her to us, Watson. We shall solve this mystery together."

A bit later, Mrs. Hargrove arrived, her face looked very confused. She told them about the evening: a fancy dinner with important guests, the display of the family necklace, and how it suddenly disappeared during a short power outage.

Holmes listened carefully, and his mind was already putting together the clues of the case. He examined the scene of the crime and noticed that there were no signs of burglary and the strange footprints leading towards the garden.

As it was getting dark, Holmes and Watson rushed to the garden with a lantern in their hands. In the rose bushes, they came across a hidden box, its lock was broken and a scrap of fabric caught on its edge.

"Ah, Watson, this is getting more interesting," Holmes said while holding up the fabric for inspection. "I am sure this belongs to Lord Pembroke, a guest at the dinner party."

The next morning, Holmes invited Lord Pembroke to his house. With both charm and observation, Holmes questioned the nobleman and, as a result, discovered a web of lies. Eventually, Lord Pembroke confessed he was the thief, and he was motivated by envy and greed.

As Mrs. Hargrove's diamond necklace was returned to its rightful place, Holmes reflected on the complex workings of the human mind and the lengths people would go to for money and status.

Retrieved from: https://www.eastoftheweb.com/short-stories/UBooks/BoscVall.shtml

- 1. What was stolen from Mrs. Hargrove?
  - a. A painting
  - b. A diamond necklace
  - c. A gold watch
  - d. A silver bracelet
- 2. How did the necklace disappear?
  - a. It was taken during a power outage.
  - b. It vanished while Mrs. Hargrove was sleeping.
  - c. It was accidentally dropped into a river.
  - d. It was stolen by an unknown guest.
- 3. What clue did Holmes find in the garden?
  - a. A hidden treasure map
  - b. A torn piece of fabric

- c. A mysterious footprint
- d. A broken lantern
- 4. Who confessed to the theft?
  - a. Dr. Watson
  - b. Mrs. Hargrove
  - c. Lord Pembroke
  - d. The housekeeper
- 5. What was Lord Pembroke's motive for stealing the necklace?
  - a. He wanted to impress Mrs. Hargrove.
  - b. He was jealous of the necklace's worth.
  - c. He needed money to pay off debts.
  - d. He wanted to frame someone else.

### 6

### Rewrite the sentences in the direct speech making them reported speech.

## 7



### **SPEAKING**

### Discuss the questions in pairs/groups.

- 1. What are your thoughts on the relationship between crime and easy wealth factors? Explain.
- 2. How can technology be utilized to both prevent crime and protect human rights in modern society? Explain.

### WORD LIST

#### VOCABULARY

arrest /ə'rest/
arson /'a:r.sən/
burglary /'b3:rgləri/
commit /kə'mɪt/
community /kə'mju:nəti/
crime /kraɪm/
criminal /'krɪmɪnl/
graffiti /grə'fi:ti/
injury /'mdʒəri/
innocent /'ɪnəsnt/
jewelry /dʒu:əlri/
kidnapping /'kıdnæpɪŋ/
murder /'mɜ:rdər/
pickpocketing /'pıkpa:kıtɪŋ/
probation /prəv'beɪʃn/

punishment /'pʌnɪʃmənt/ responsible /rɪ'spɑ:nsəbl/ robbery /'rɑ:bəri/ shoplifting /'ʃɑ:plɪftɪŋ/ society /sə'saɪəti/ vandalism /'vændəlɪzəm/

### **GRAMMAR**

damage /'dæmɪdʒ/ evidence /'evɪdəns/ fingerprints /'fɪŋgərprɪnt/ ignore /ɪg'nɔ:r/ regret /rɪ'gret/ steal /sti:l/ valuable /'væljuəbl/

#### LISTENING

citizen /'sıtızn/ disappointing /ˌdɪsə'pɔɪntɪŋ/ vandalize /'vændəlaɪz/ victim /'vɪktɪm/

#### **GRAMMAR**

judge /dʒʌdʒ/
justice /'dʒʌstɪs/
restorative /rɪ'stɔ:rətɪv/
scared /skerd/
suffer /'sʌfər/

#### **READING**

advocate /'ædvəkət/ apartheid /ə'paːrtaɪt/ atrophy /ˈætrəfi/ boycott /'bɔɪkaːt/ convention /kən'ven[n/ declaration / deklə rei[n/ defender /dɪˈfendər/ democratic / demə krætık/ dignity /'dignəti/ disability /ˌdɪsəˈbɪləti/ discrimination / di,skrimi'nei[n/ disregard / disri'qa:rd/ domination / da:mr'ner[n/ equality /i'kwa:ləti/ faithful /'feιθfl/ fearless /ˈfɪrləs/ freedom /'fri:dəm/ guilty /'qılti/ Illegal /ı'liːql/ imprisonment / ım'prıznmənt/ injustice /in'dzʌstɪs/ irresponsible /ˌɪrɪˈspɑːnsəbl/ legal /ˈliːql/ liberty /'libərti/ minority /mai'no:rəti/ national /'næſnəl/ nonviolent /ˌnɑːn ˈvaɪələnt/ outstanding /aut'stændin/ powerful /'pauərfl/

protection /prəˈtekʃn/
racial /ˈreɪʃl/
reliable /rɪˈlaɪəbl/
security /sɪˈkjurəti/
significant /sɪgˈnɪfɪkənt/
slavery /ˈsleɪvəri/
spinal /ˈspaɪnl/
torture /ˈtɔːrtʃər/
trail /ˈtraɪəl/
treaty /ˈtriːti/
tribal /ˈtraɪbl/
unity /ˈjuːnəti/
unlawful /ʌnˈlɔːfl/
wheelchair /ˈwiːltʃer/

#### **ENGLISH IN USE**

compensation / ,ka:mpen'seisn/ confident /'ka:nfident/ consequences / 'ka:nsikwensiz/ influence /'influens/ judge /dʒʌdʒ/ jury /'dʒʊri/ summarize /'sʌməraiz/ defendant /dr'fendənt/ defense /dr'fens/ prosecution /,pra:sı'kju:ʃn/ vehicle /'vi:əkl/

verdict /'v3:rdikt/
witness /'witnəs/

#### WRITING

authority /əˈθɔːrəti/ challenge /ˈtʃælɪndʒ/ encourage /ɪnˈkɜːrɪdʒ/

#### **SPEAKING**

deserve /di'z3:rv/ philosophy /fə'la:səfi/ property /'pra:pərti/

#### **REVIEW UNIT**

cautious /ˈkɔʃəs/ enforce /ɪnˈfɔrs/ decrease /drˈkris/ inequality /ˌmrˈkwɑləti/

### REFERENCES

- https://www.un.org/en/about-us/universal-declaration-of-human-rights
- https://www.ohchr.org/en/instruments-mechanisms/instruments/declaration-rights-disabled-persons
- https://www.unicef.org/child-rights-convention#learn
- https://en.wikipedia.org/wiki/Convention\_on\_the\_Rights\_of\_Persons\_with\_Disabilities
- https://en.wikipedia.org/wiki/Convention\_on\_the\_Rights\_of\_the\_Child
- https://www.eastoftheweb.com/short-stories/UBooks/BoscVall.shtml
- https://www.ohchr.org/en/instruments-mechanisms/instruments/declaration-rights-disabled-persons
- https://www.oxfordlearnersdictionaries.com/definition/american english

<sup>\*</sup> Some of the illustrations used in the textbook are generated via Artificial Intelligence and the photos used in the textbook are taken from the following sources: Wiki Commons, Pexels.com, Unsplash.com

Հեղինակներ՝ Քրիստինա Խոխիաշվիլի

Լուսինե Ստեփանյան Աննա Առաքելյան

**△ □** 

Ձևավորում՝

Մեդրակ Մկրտչյան Կարեն Պետրոսյան

**Პ**ᲡᲛᲡᲡႽᲡᲐᲮ ՄԱՆՈͰԿՆԵՐ ᲞᲮՄՆԱԴՐԱՄ

Ձայնագրությունների

պատասխանատու՝ Էվելին Բրրդ

Անգլերեն։ Դասագիրք հանրակրթական ուսումնական հաստատությունների 8-րդ դասարանի համար։ Դասագիրքը ստեղծվել է «Հայաստանի մանուկներ» բարեգործական հիմնադրամի (ՔՈԱՖ/COAF) կողմից։

### Երաշխավորված է ՀՀ կրթության, գիտության, մշակույթի և սպորտի նախարարության կողմից

- © Ք. Խոխիաշվիլի, 2024
- © Լ. Ստեփանյան, 2024
- © Ա. Առաքելյան, 2024
- © «Հայաստանի մանուկներ» բարեգործական հիմնադրամ, 2024
- © ՀՀ ԿԳՄՍՆ, 2024



Այս հղումով հասանելի են ձայնային բոլոր նյութերը։ Տպագրությունը՝ օֆսեթ Թուղթը՝ օֆսեթ Չափսը՝ 170մմ x 240մմ Էջերի քանակը՝ 176 էջ Ծավալը՝ 11 տպագրական մամուլ Տպագրական գույները՝ 4x4